

# Aqualux Lighting Catalogue

Designed by **Aqualux** 



Aqualux Lighting is at the forefront of Australian landscape lighting design and manufacture. From our Sydney-based design and manufacturing facility to our national network of resellers and specialty lighting stores we have helped bring some nighttime wonder into countless homes and outdoor spaces around the country.

In 2021, Aqualux commenced a significant investment in our local manufacturing facilities, providing the foundation for continued growth and support of our customers well into the future.

# LumenaPro - Pages 51 to 64





















# Lumena - Pages 67 to 97















































# Phoenix - Pages 99 to 107

















# Hydra - Pages 109 to 137








































# Neon Flex & Linear - Pages 139 to 171





AQS-420 RGB

# **AQL-600 Series - Pages 173 to 179**









# **AQL-900 Series - Pages 181 to 187**





# String Lighting - Pages 189 to 193



# Control Gear, Lamps & Accessories - Pages 195 to 213



















AQS-410 RGB

AQS-420 Mono

# Recessed























# Ceiling

AQL-421











# **Spot Lights & Projector**

























# **Wall Mounted**





AQL-515

AQL-540









AQL-510











AQL-601





AQL-602





# Grazing

AQL-514







AQL-516

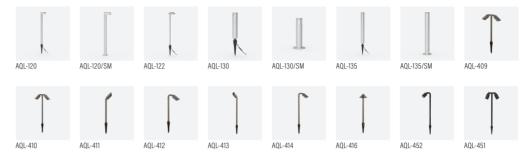






AQL-600

# Pathlights & Bollards



# Area & Flood













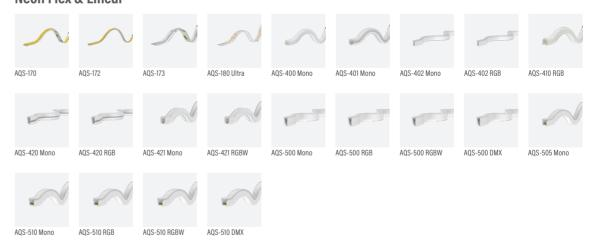




# **String Lighting**



# **Neon Flex & Linear**



# Control Gear & Lamps





















There are always many development projects taking place at Aqualux and throughout 2022 we have been busy designing and testing a range of new products. We're excited to showcase a few of them here.

In addition to the products below, in the works are a whole host of upgrades and brand new products set to be introduced during 2023.

Of course we also take on numerous custom development requests and are hoping to turn a few of these into new standard products in the near future.













# **AQL-156**

Mid-Power Recessed uplight

The AQL-156 is designed for mid-size vertical illumination of walls, facades and features where 1000+ lms is required.

Available with high efficiency reflector optics, asymmetric wall washing or low glare TIR options. Full Dulux powder coat range is available as well as a hybrid epoxy primer for coastal applications.












# AQL-154

Ultra Low Glare Recessed uplight

A new addition to the best-selling AQL-150 series of in-ground uplights, the AQL-154 features a deeply recessed light source for increased glare control and discrete illumination.

With the same CCT and LED options as the AQL-155 and a new set of optical options, the 154 is a complementary addition to the family intended to expand illumination design possibilities.



# AQL-514

Slimeline Grazing Light

The AQL-514 is a 60mm grazing light suitable for steps, corridors and general wayfinding applications.

A minimal design language ensures seamless integration with a wide range of interior and exterior scenarios. Hidden, toolless mounting mechanism provides a flush fit with no visible screws or fasteners.

Multiple surface finishes and CCT options provide maximum design choice and configuration flexibility.



# **AQL-515**

# Slimeline Grazing Light

The AQL-515 is a 90mm grazing light suitable for steps, corridors and general wayfinding applications.

A minimal design language ensures seamless integration with a wide range of interior and exterior scenarios. Hidden, toolless mounting mechanism provides a flush fit with no visible screws or fasteners.

Multiple surface finishes and CCT options provide maximum design choice and configuration flexibility.



# AQL-516

# Slimeline Grazing Light

The AQL-516 is a 145mm grazing light suitable for steps, corridors and general wayfinding applications.

A minimal design language ensures seamless integration with a wide range of interior and exterior scenarios. The hidden, toolless mounting mechanism provides a flush fit with no visible screws or fasteners.

Multiple surface finishes and CCT options provide maximum design choice and configuration flexibility.




AQL-220-A1 (Silver Reign)



AQL-220-A3 (Medium Bronze)





# **AQL-220**

# Surface Mount Projector

Single surface mount adjustable projector. Recessed light source for improved glare control. 180° tilt / 360° rotation. DALI dimmable. CRI 90+. < 2 SDCM.

A total redesign for the AQL-220 included a simpler elegant look with better proportions and an upgraded integrated LED chip with better colour rending. Giving you more light control and balance.

CNC machined Aluminium in our Sydney factory.






AQL-240-A1 (Silver Reign)



AQL-240-A3 (Medium Bronze) AQL-240-A4 (Venerable Silver)



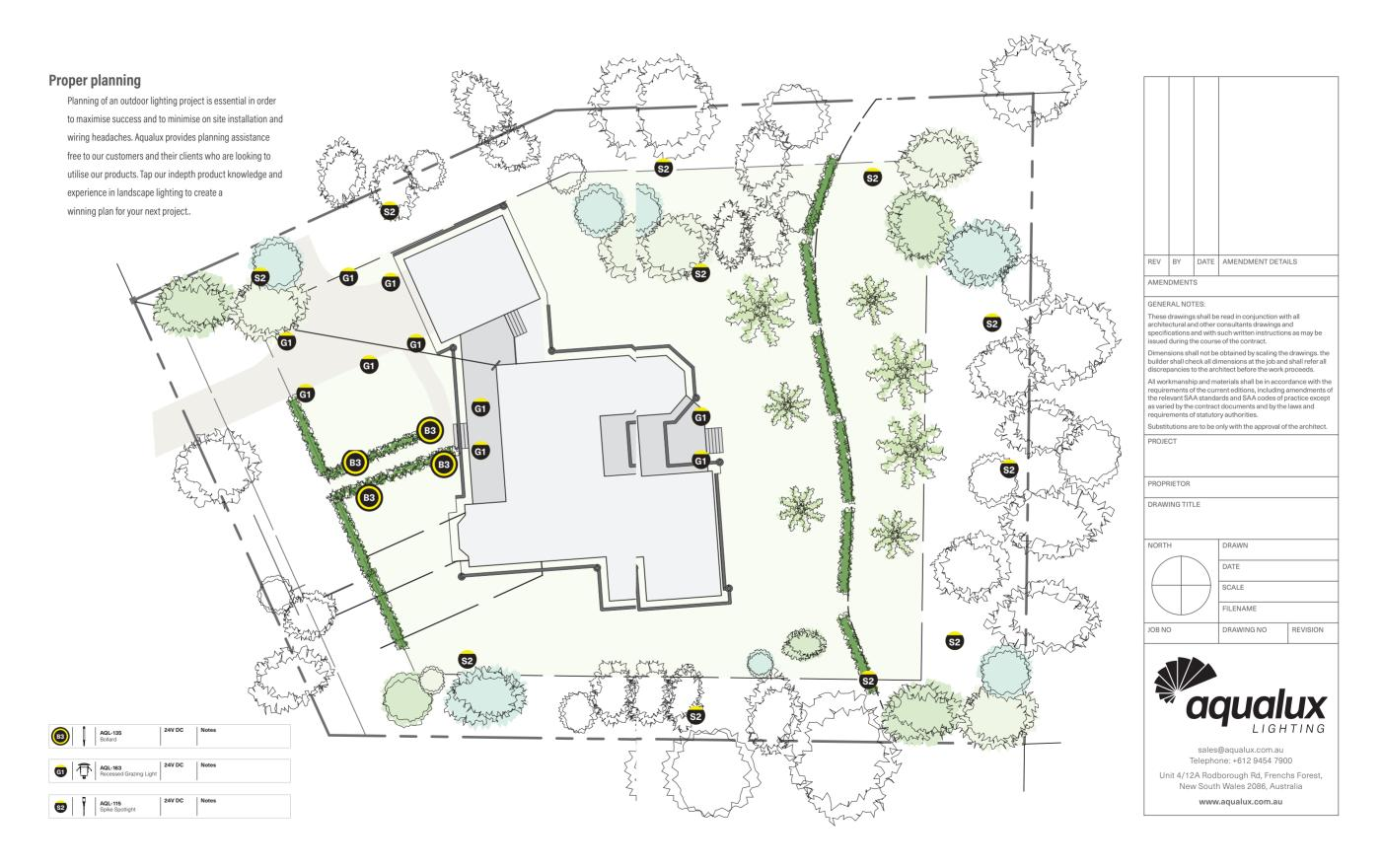


# **AQL-240**

# Twin Surface Mount Projector

Twin surface mount adjustable projector. Recessed light source for improved glare control. 180° tilt / 360° rotation. DALI dimmable. CRI 90+. < 2 SDCM.

A new adjustable twin-spot for bi-directional spot lighting from walls and surfaces.



# **Quick reference Guide**

With so much flexibility, Neon Flex not only bends to your needs, it comes with a mind boggling number of options.

To help choose the right Neon Flex for the project, we've put together a simplified guide.











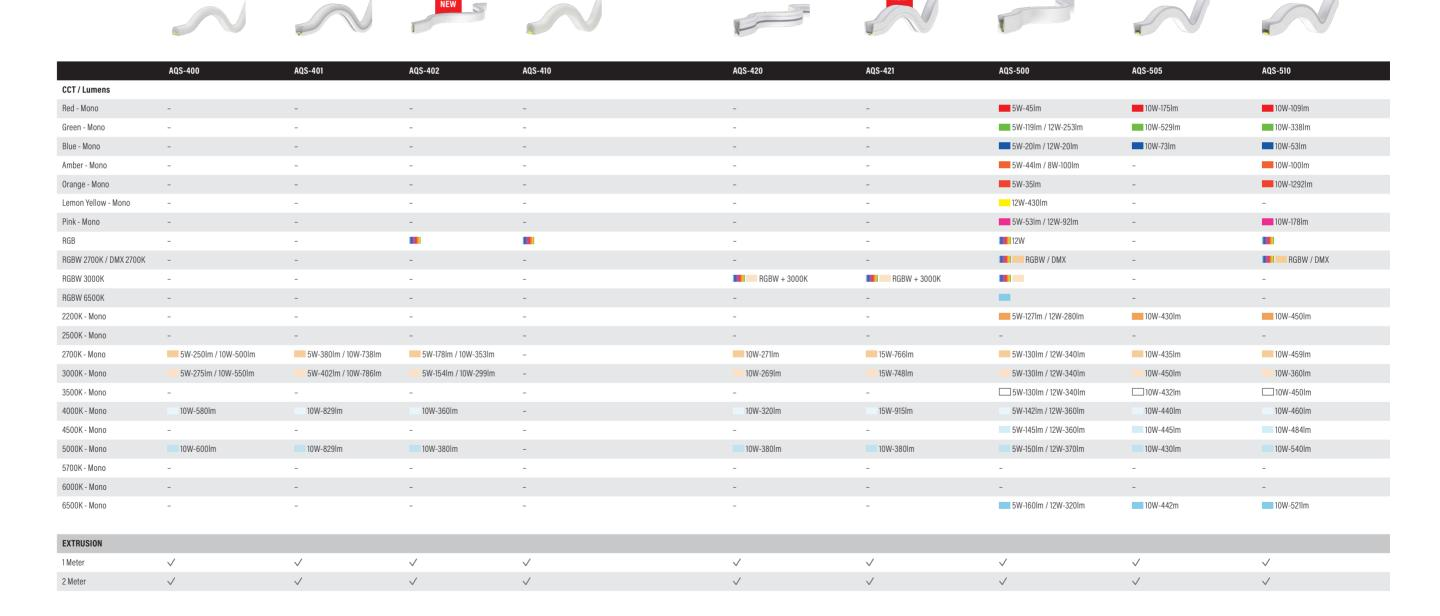


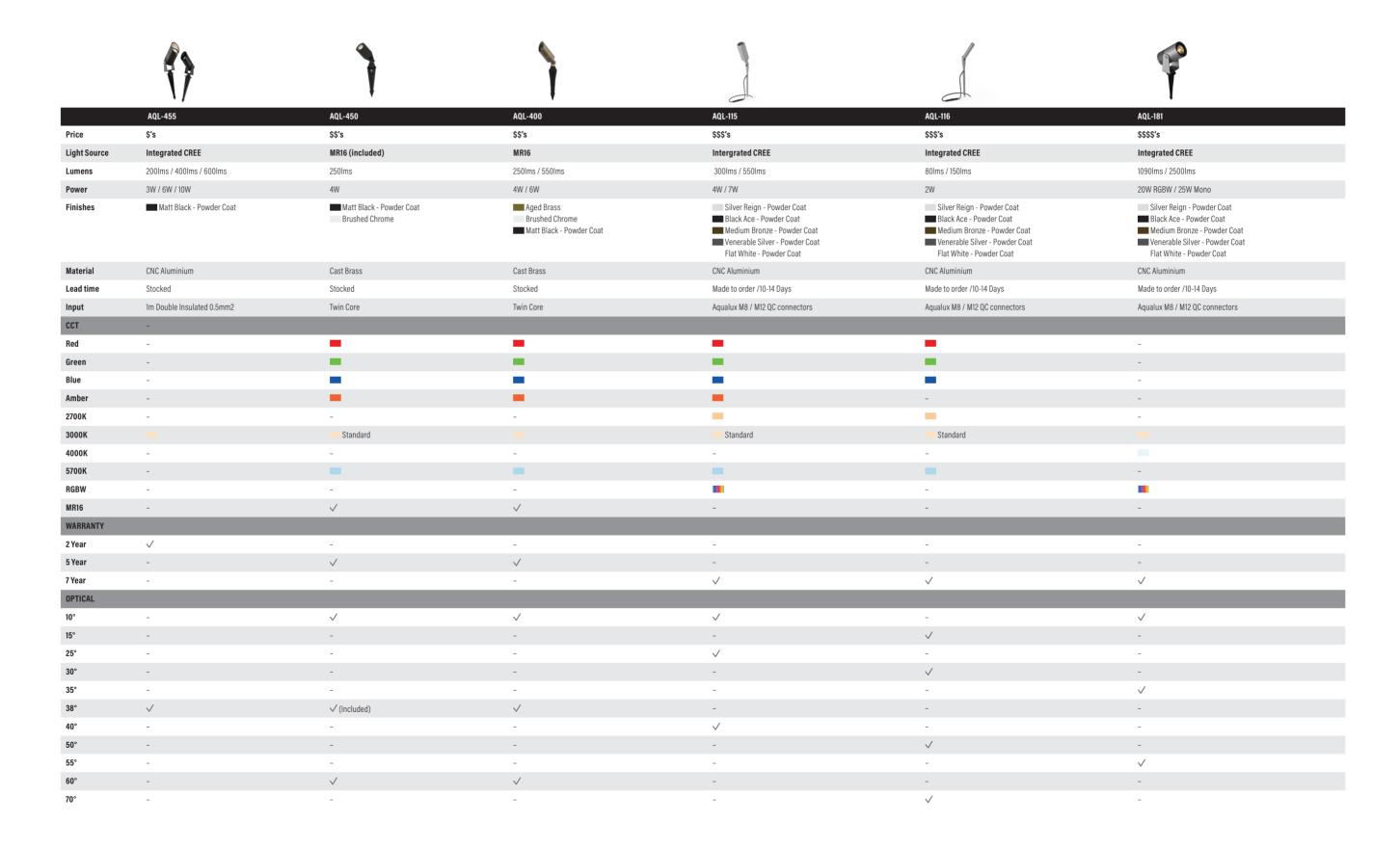






	AQS-400	AQS-401	AQS-402	AQS-410	AQS-420	AQS-421	AQS-500	AQS-505	AQS-510
Modes	Mono	Mono	Mono / RGB	RGB	Mono / RGB / RGBW	Mono / RGBW	Mono / RGB / RGBW / DMX	Mono	Mono / RGB / RGBW / DMX
Price	\$'s	\$'s	\$'s	\$\$'s	\$\$'s	\$\$'s	\$\$\$'s	\$\$\$'s	\$\$\$'s
Control Gear	Constant Voltage PWM / DMX / DALI	Constant Voltage PWM / DMX	Constant Voltage PWM / DMX	Constant Voltage PWM	Constant Voltage PWM / DMX	Constant Voltage PWM / DMX	Constant Voltage PWM / DMX	Constant Voltage PWM	Constant Voltage PWM / DMX
Voltage	24V DC	24V DC	24V DC	24V DC	24V DC	24V DC	24V DC	24V DC	24V DC
Watts (per Meter)	5W / 10W - Mono - - -	10W / 5W - Mono - -	5W - Mono 10W - RGB -	- 10W RGB - -	10W - Mono 10W - RGBW -	15W - Mono 15W - RGBW - -	8W / 12W - Mono 12W - RGB 17W - RGBW 18W - DMX	10W - Mono - - -	10W - Mono 13W - RGB 17W - RGBW 18W -DMX
Dimensions	10mm W x 9mm H	10mm W x 10mm H	6mm W x 12mm H	13mm W x 12mm H	12mm W x 20mm H	16mm W x 15mm H	11.5mm W x 21mm H	13.5mm W x 13.5mm H	16.5mm W x 16.5mm H
Max Length (Single Powered Feed)	8m	5m	10m	10m	10m - Mono / RGBW	5m 15m - 5W / 8W Mono 8m - 17W RGB / 18W RGBW	10m - 8W Mono / 12W RGB 8m - RGBW / DMX	10m	10m - Mono / RGB 8m - RGBW / DMX
Max Length (Double Powered Feed)	16m	10m	20m	20m	20m - Mono / RGBW	10m 30m - 5W / 8W Mono 16m - 17W RGB / 18W RGBW	20m - 8W Mono / 12W RGB 16m - RGBW / DMX	20m	20m - Mono / RGB 16m - RGBW / DMX
Cut Interval	31mm	36mm	50mm	55.5mm	50mm - Mono 66mm - RGBW	50mm 167mm - 5W / 8W Mono 100mm - 17W RGBW 100mm - 18W DMX	100mm - 12W Mono / RGB / RGBW 167mm - 8W Mono	83.30mm	83.30mm - Mono / RGB 100mm - RGBW / DMX
Bend Diameter	60mm	80mm	100mm	80mm	120mm	300mm	80mm	80mm	120mm
Bending Direction	Vertically	Vertically	Horizontally	Vertically	Horizontally	Vertically	Horizontally	Vertically	Vertically
IP Rating	IP65	IP65	IP65	IP65	IP65	IP67	IP68	IP68	IP68
Material	Silicone	Silicone	Silicone	Silicone	Silicone	Silicone	Eco PVC	Eco PVC	Eco PVC
Lead Time	Stocked 5 - 7 Days	Stocked 5 - 7 Days	Stocked 5 - 7 Days	Stocked 5 - 7 Days	Stocked 5 - 7 Days (Mono)	Stocked 5 - 7 Days	Made to Order 4 - 5 Weeks	Made to Order 4 - 5 Weeks	Made to Order 4 - 5 Weeks
Beam Angle	180°	180°	120°	180°	120°	120°	120°	120°	120°
WARRANTY									
2 Year	-	-	-	-	-	-	-	-	-
3 Year	$\checkmark$	✓	$\checkmark$	$\checkmark$	✓	✓	$\checkmark$	$\checkmark$	✓
5 Year	-	-	-	-	-	-	Opt	Opt	Opt







# **Aqualux Design**

At the heart of each product is a need. Identified and often in collaboration with our customers, the requirement for a particular type of lighting effect is explored and researched, simulated, and prototyped. The form should follow the function yet the process is often emergent rather than self-evident. It requires a commitment to first principles and always the question to be asked: what is it for, who is it for and how will it be made.

From Dieter Rams to Naoto Fukasawa, a line can be drawn that connects the goal of good design and the sense of harmony that should follow. This sense should encompass not only the aesthetic but also the internal construction and the installation process - good design is not superficial.

Aqualux approaches all of its product design challenges with the same principle in mind - what will achieve the objective in the most elegant way possible. This principle is applied continuously from the design phase through to manufacture and installation, including the impact on the visual environment during its lifetime as a luminaire and the environmental load created during and at the end of the product life cycle.

Engineering a balanced product that exceeds expectations in performance requires a deep understanding of the components that operate within. Our electronics engineering has always been pushing forward, rarely accepting off-the-shelf solutions when a custom-developed approach will suit better.

Advanced test and engineering equipment is necessary for this process to occur and for products to be developed that are safe, compliant, and performant. The Aqualux Lab continues to grow and is the place where our future is engineered.

# **Aqualux Manufacturing**

For more than 30 years, Telectran & Aqualux have been involved in manufacturing both locally in Sydney and internationally. Operating a manufacturing facility requires constant attention to both small details and broad trends and movements. Over the years we have honed our ability to react quickly and nimbly to the market and other forces that shape our world.

When many of the Australian lighting companies moved their manufacturing operations overseas Aqualux adopted a flexible strategy that sought to combine the best of both worlds. We established long-term relationships with overseas suppliers, many of whom remain close friends and partners to this day. At the same time, we retained our local manufacturing facility, predicting a time would come when the wind shifted and Made in Australia would one day be more than just a sticker and people would actively seek our locally made product.

When the global pandemic upended long-standing patterns of global trade and international relations, we began a sustained program of investment in our local manufacturing capabilities, building a state-of-the-art machine shop to fabricate our advanced luminaries from raw materials through to finished product.

As part of this investment, we recently added a fully integrated CNC machine shop, our own powder coating line, surface finishing line, and much more. Additive manufacturing also plays a growing role in the many aspects of product development and production.

During this expansion, we have brought in more team members with many more planned over the next few years as we extend our capabilities and provide a growing platform for our customers to achieve their vision.

# Sustainability Plan

# **Net Zero**

Building a sustainable future for ourselves and the planet involves taking care of our environment and attempting to minimise our demand on the ecosystem services that the earth provides (for free).

This includes reducing energy consumption, selecting renewable energy over fossil fuels, eliminating single-use plastics and landfill generation as well as a myriad of other measures that together add up and make a difference.

### **Energy use**

Aqualux has a 40kw solar array on the roof. What we can't generate is imported from 100% renewable sources.

This costs us more than the standard electricity rate, however, we believe it is important to take whatever action we can to help foster a truly renewable and sustainable future, and choosing to buy renewable energy is one of the easiest ways to do this.

# Singe-use plastics

Several years ago we decided we were going to try and eliminate all plastics in our packaging supply chain and shipment operations. This meant educating both our overseas suppliers as well as investing in paper-based shipping equipment and biodegradable (home compostable) shipping satchels.

We no longer use plastic packing tape, our bubble wrap is 100% plant-derived and one of our last uses of plastic (pallet wrapping) is about to move to an Australian-made bio alternative.

# **Production processes**

With the introduction of our new powder coating line also comes a pre-treatment process that involves several tanks to clean, prepare and protect raw luminaire bodies prior to coating.

We have invested in a fully closed-loop ion-exchange system that will effectively filter the system wastewater, refreshing the rinse tanks to near-total purity.

# **Factory lighting**

Being an integrated lighting design and manufacturing company, it only makes sense that our production floor lighting would be energy efficient.

However, we went one step further when recently refitting our factory and designed ourselves a custom linear lighting system that features ultra-low glare (UGR < 17) optics and the latest generation of CREE mid-power LEDs.

By ensuring the light is delivered where we need it (at the production workbench level) and stray light and glare minimised, even greater efficiencies are achieved.

 $\overline{23}$ 







# **Colour transformation**

In recent years buildings and cities around the world have started a transformation from lighting designs that were previously monochromatic to full-spectrum, colour saturated enhancement of the built environment.

Without sacrificing the functional requirements for specified lux levels and spectrums, colour-changing lighting projects can be an addition to existing illumination systems or a full replacement that incorporates tunable white or monochromatic sources.

Utilising our urban nightscapes as a canvas for creative expression through artful illumination enables cities and communities to embrace lighting to increase engagement and shared participation in outdoor spaces.

Aqualux is at the forefront developing advanced dynamic LED lighting systems that can be used to enhance the built environment. From custom colour changing fixtures to advanced wireless DMX floodlights and control systems, Aqualux has the experience to enable projects from backyard makeovers to city-wide connected light shows.

Aqualux can provide turn-key dynamic lighting systems including design, wiring documentation and consultation, integration management and support, installation programming, testing and maintenance. We can also assist with advanced wireless DMX products and DALI advice and integration assistance.









 $\frac{1}{4}$  25

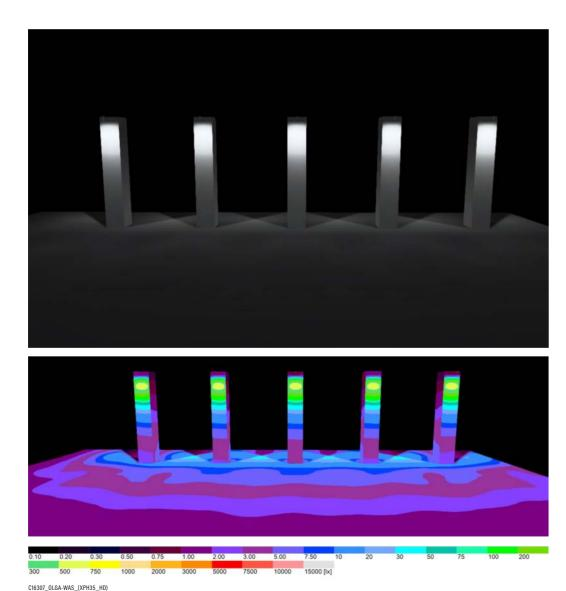
26


# Aqualux provides free photometric planning services for projects utilising our lighting products.

Simulations to evaluate minimum and average horizontal illuminance, uniformity, glare and light spill and pollution are all included.

Designed to meet various Australian standards, including AS1158 for Roadways, Carparks and Pedestrian access and AS2560 for various sporting fields and activities.

Accurate simulations can be essential in providing collateral support for a project including council approval, customer signoff and stake-holder engagement.





 $\overline{27}$ 

At the base of each product page are a series of icons.

The icons are a quick reference guide to learn relevant product info at a glance. Following is the complete set of icons with their definitions and descriptions.



### **Luminaire Report**

The LM-79 test report provides details about the performance of a total luminaire package, including wall-to-lumen efficacy, luminous flux, luminous intensity distribution and CCT / CRI details.



### **Lumen Maintenance 80**

The LM-80 standard is the IESNA approved method for determing lumen maintenance of LED light sources, e.g. how quickly the light output of an LED source degrades over time. It deals with actual measurements only.



### **Ingress Protection 20**

Vertically dripping water shall have no harmful effect when the enclosure is tilted at an angle of 15° from its normal position. A total of four positions are tested within two axes.



### Ingress Protection 66

Water projected in powerful jets (12.5 mm (0.49 in)) against the enclosure from any direction shall have no harmful effects.



# Ingress Protection 65

Water projected by a nozzle (6.3 mm (0.25 in)) against enclosure from any direction shall have no harmful effects.



### **Ingress Protection 67**

Ingress of water in harmful quantity shall not be possible when the enclosure is immersed in water under defined conditions of pressure and time (up to 1 meter (3 ft 3 in) of submersion).



### **Ingress Protection 68**

The equipment is suitable for continuous immersion in water under conditions which shall be specified by the manufacturer. It can mean that water can enter but only in such a manner that it produces no harmful effects.



### 3 Year Warranty

In addition to the statutory warranty of 1 Year. This is on the condition that Aqualux lighting products are fit-for-purpose and installed professionally or by similarly qualified persons and that all guidelines and requirements are followed.



### **10 Year Warranty**

In addition to the statutory warranty of 1 Year. This is on the condition that Aqualux lighting products are fit-for-purpose and installed professionally or by similarly qualified persons and that all guidelines and requirements are followed.



### 5 Step MacAdam

The colour point binning specifies the range of colours within which all LEDs are first supplied.



**3s** 

2у

5у

# 3 Step MacAdam

followed.

2 Year Warranty

**5 Year Warranty** 

In addition to the statutory warranty of 1 Year.

This is on the condition that Aqualux lighting

and that all guidelines and requirements are

In addition to the statutory warranty of 1 Year. This is on the condition that Aqualux lighting

professionally or by similarly qualified persons

and that all guidelines and requirements are

products are fit-for-purpose and installed

products are fit-for-purpose and installed professionally or by similarly qualified persons

The colour point binning specifies the range of colours within which all LEDs are first supplied. 3 Step MacAdam, it is not possible to detected colour nuances between individual luminaires.



# Solvent Resistant

Offers resistance to common domestic solvents and cleaning agents. Not including industrial strength cleaners, acids or alkalines.



### Salt Water Resistant

Offers resistance to corrosion and degradation in salt water environments.



### **Vertical Bending Direction**

Only bends in the vertical bending direction. Twisting or bending horizontally will damage to Neon Flex. Each Neon Flex Product has a safe minium bend radius.



### **Ultra Violet Protection**

Offers protection from degradation and fading due to UV exposure in sunlight.



### Warning

A statement or piece of information that tells people that there might be a danger or a problem in the future.



### **Horizontal Bending Direction**

Only bends in the horizontal bending direction. Twisting or bending vertically will damage to Neon Flex. Each Neon Flex Product has a safe minium bend radius.



# **Direct Current 24 Volts**

Requires 24V DC constant voltage for correct operation.



# Pre-treatment and powder coating

Surface preparation and powder coating is a critical component of the lighting manufacturing process - it ensures protection from the elements and a long lasting coating is key. Aqualux has adopted industry best-practice in this regard with a full pretreatment line and state-of-the-art powder coating equipment and curing ovens.

There are 5 key steps to our surface preparation process, taken together this forms the Aqualux SHIELD5 finish and ensures long lasting performance in Australian conditions.

# 1. DE- GREASE

A strong alkaline solution heated to 50C is used to thoroughly clean and degrease metal parts after they have come from the machine shop. This step is the first way to ensure the base material is free of oils, machine coolant and residual finishing compound from our vibratory finishing systems.

# 2. WATER RINSE

Between each step a water rinse is necessary to clean the work from any chemical residue. These water baths are pure, deionised water and are continually filtered through our closed-loop ion-exchange system.

# 3. ACID ETCH (Aluminium only)

Etching the aluminium activates the raw metal and prepares it for the next and final step. After the etching stage, the metal is highly reactive and cannot be left in the atmosphere for long without the oxidation process starting. If for any reason this happens, the parts must be washed and etched again.

# 4. CONVERSION COATING

A chrome based compound effectively converts the surface layer of activated aluminium by reacting with the metal at a molecular level, forming a very thin but impermeable layer that keeps moisture out. The surface of the parts, once converted, is highly stable but susceptible to mechanical damage and so must continue to the final stages without delay.


# **5A. PRIMER**

If parts are to be used in coastal or other challenging environments, we perform a primer stage which adds an additional layer of protection. Dulux E-Prime is an epoxy-modified thermosetting powder primer that provides protection against moisture ingress into the underlying metal substrate whilst also providing a good foundation for the final decorative coating.

### **5B. POWDER COAT**

After pretreatment the parts are coated with a top layer of Ultra Durable Polyester powder which forms the final decorative layer and imparts colour and surface texture. The top layers are durable on their own, especially with the underlying surface conversion coating.

By adopting a best practice process, Aqualux is committed to offering our customers the most advanced surface coating solutions in use and ensuring components and assemblies are given the best possible chance at a long service life in the harshest conditions Australia can offer.



# Dulux Powder Range

Aqualux offers a collection of standard Dulux Powder Coatings from the extensive Dulux Powder range, all of which are available on request. To see the complete Dulux Powder Coating range visit www.duluxpowders.com.au/colour.

# **E-Primer**

E-Prime is an epoxy-modified thermosetting powder primer that provides additional protection in coastal and other challenging

environments. If you are concerned about durability of outdoor light fittings, please enquire about the primer process.

# **Aqualux Standard Powder range**





A2 - Black Ace - 9069116F



A1 - Silver Reign - 9067614K




A4 - Venerable Silver - 9067621K



A3 - Medium Bronze - 9068183K

The colours displayed should be used as a guide for your colour selection. Always confirm your colour choice with a production line-prepared swatch for final colour approval.



 $\overline{33}$ 

# Solar Panel System

# **Aqualux Solar PV Generation**

The Aqualux factory has a 40kW PV array installed on the roof, powering our local manufacturing and assembly operations. View the last 7 days performance on our website.





# **Energy Use**

At the Aqualux factory and offices, 100% of our electricity comes from renewable sources. This costs us more than the standard electricity rate, however, we believe it is important to take whatever action we can to help foster a truly renewable and sustainable future, and choosing to buy renewable energy is one of the easiest ways to do this.

# 3D Printing the Future

3D printing has been a buzz word for many years. Whilst the sci-fi promise of printing complete working products in minutes remains in the distant future, the fact is 3D printing or additive manufacturing is already making a huge difference to the development of products in almost every industry.

# **Prototyping**

3D printing offers a huge advantage in the early phases of product development, with designers able to quickly test and check ideas and iterate rapidly through the design process to converge on an optimised solution. We utilise SLS, SLA and FDM technologies in our development process and the results are rapid development cycles that allow us to bring products to market sooner.



# **Production**

For small scale production of internal components, brackets, sleeves and holders we utilised an SLS printer from Formlabs called the Fuse 1. Operating with a Nylon 12 material, it is able to produce free-form shapes without supports, greatly reducing the post processing time and improving finished part quality.



# **Optimising packing density**

By optimising packing density and powder recyclability, we are able to arrange many parts in a print to maximise the chamber density, reduce print time and limit excess waste.



# **Products and parts**

The ultra-low glare deep baffle for the AQL-154, canisters and more were entirely designed in-house and are manufactured using our Fuse 1 SLS printer in a durable Nylon 12 material.



 $\overline{35}$ 

# Nylon 12

The mechanical properties of the Nylon 12 material have been developed for advanced additive manufacturing projects and can substitute injection moulding plastics. Thanks to its low concentration of amides it has a low moisture absorption rate which provides good resistance to chemicals. Nylon 12 also has good UV resistance, making it suitable to create parts that are exposed to any weather condition in Australia.



# **Canisters**


Our 3D-printed concrete canisters are made to suit each of our recessed luminaires. This ensures a perfect fit without concrete spillage during the pour and allows for extra security in the how the fitting is retained within the canister.



# **Parts**

Easy and rapid customisation for parts in our luminaires give us the opportunity to produce exactly what we need, when we need it, with the knowledge that they will be durable and reliable.





 $\overline{37}$ 

39

				Polarity
В	24V DC	PWM (Signal) Dimming, 3-Wire	3 (2 Power / 1 Signal PWM)	Yes
С	Constant Current	Control Gear Dependant (DALI/DMX/1-10/PWM)	2 (Power)	Yes
D	24V AC	TRIAC / Phase Cut Dimming	2 ( Power)	No
Е	24V DC	PWM (Power) Dimming	2/4/5 (Power PWM)	Yes
F	240V AC	Control Gear Dependant	3 (2 Power / 1 Earth)	No
G	GU10	Lamp Dependant	2 (2 Power)	No
Н	240V AC	DALI Integrated	5 ( 2 Power/ 1 Earth / 2 Dali )	No
I				
J	12V DC	PWM (Signal) Dimming	2 (Power)	No
K	24V DC	Non Dimming	2 (Power)	Yes
L	24V DC	DALI Dimming, Integral	4 (2 Power / 2 DALI)	Yes
M	MR16	Lamp Dependant	2 (Power)	No
W	24VDC	Wireless DMX	2 (Power)	No
Х	12~24V AC / 24V DC	PWM Dimming, 3-Wire PWM DRV	3 (2 Power / 1 Signal PWM)	No
Υ	12~24V AC / 24V DC	Non Dimming	2 (Power)	No
Z	24V DC	4CH PWM Dimming, Common Anode	6 (2 Power / 4 Signal PWM)	Yes



A0	Aluminium	Custom	
A1	Aluminium	Satin Chrome	
A2	Aluminium	Black	
А3	Aluminium	Aged Brass	
A4	Aluminium	Gunmetal Grey	
A8	Aluminium	White	
В0	Brass	Custom	
B1	Brass	Brushed Chrome	
B2	Brass	Black	
В3	Brass	Aged Brass	
B4	Brass	Gunmetal Grey	
B5	Brass	Copper	
В6	Brass	Natural Brass	
В7	Brass	Bronze	
B8	Brass	White	
CO	Copper	Custom	
C1	Copper	Natural Copper	
C2	Copper	Black	
S0	Stainless 316/304	Custom	
S1	Stainless 316	Natural	_
S2	Stainless 304	Natural	
S3	Stainless 316	Black	

ccc	Watts	
001	1W	
002	2W	
003	3W	
004	4W	
006	6W	
007	7W	
008	8W	
009	9W	
010	10W	
021	21W	
050	50W	
100	100W	
200	200W	
300	300W	
400	400W	
500	500W	
600	600W	
800	800W	
1000	1000W	

DD	CCT / While / Colour / Multi	
22	2200K	
25	2500K	
27	2700K	
30	3000K	
35	3500K	
40	4000K	
45	4500K	
50	5000K	
57	5700K	
60	6000K	
65	6500K	
RD	Red	
GN	Green	
BU	Blue	
PK	Pink	
AM	Amber	
OR	Orange	
LY	Lemon Yellow	
Z0	Custom	
Z1	RGB	
Z2	RGBW (3000K)	
Z3	RGBW (2700K)	
Z4	RGBW (6500K)	
Z5	DMX RGB	
Z6	DMX RGBW (2700K)	
Z7	RGBA (Amber)	
		_

F	Cable / Termination Style
S	Standard (Varies by Product)
Q	AqualuxPLUS QuickConnect
T	Terminal Block

_	EE	Beam ° FWHM / Distribution
	10	10° FWHM
	15	15° FWHM
	20	20° FWHM
	25	25° FWHM
	30	30° FWHM
	35	35° FWHM
	36	36° FWHM
	38	38° FWHM
	40	40° FWHM
	50	50° FWHM
	60	60° FWHM
	70	70° FWHM
	DF	Diffuse Frosted
	DC	Diffuse Clear
	A1	Asymmetric / Cutoff
	A2	Asymmetric / Billie Lens
	A3	Wall Wash / Rita
	A4	Asymmetric / Emily Lens
	01	Oval 25x50°

# The new Aqualux 'AQL' product code is created by choosing options directly related to your fitting.


Codes are automatically generated using our 'Configure order code' filter system and includes a downloadable datasheet, which can be found at www.aqualux.com.au

# New product accessories codes

There are two new types of accessories, 'SP' and 'SM".

AQL-XXX/SP = Spike
AQL-XXX/SM = Surface Mount

Note: Not all fittings come with every variant displayed here, please check the Aqualux website for product variations



# Architectural House

The technology-driven design has made this Architectural house a living icon on the Melbourne foreshore. The unique construction of the house lends itself to engaging lighting colours and effects, attracting attention using light, shadow and colour for optimal influence and response. Another stunning design by Chris Clout.


**Designer** Chris Clout

**Lighting Consultant** Adrian Pizzey

**Lighting Supplier** Lights & Tracks, Victoria

System Design and Integration Aqualux Lighting

> Automation contractor Zelo Group



# HER Restaurant & Bar

LONSDALE ST - MELB

On the corner of a classic Melbourne laneway, HER features a music room dedicated to the love of sound (and light). The atmosphere is designed to enhance the flawless acoustics, having a dedicated pixel-grid lighting system to further intensify and stimulate the senses.

**Designer** Dion Hall

**Lighting Designer** L'Observatoire International


**Lighting Consultant**Adrian Pizzey

**Lighting Supplier** Lights & Tracks, Victoria

System Design and Integration Aqualux Lighting

> Automation Contractor Zelo Group

> > **Builder** Leeda Projects



# The TREE


LONSDALE ST - MELB

Award-winning artist Matt Hill has created a surreal full-scale 3D TREE sculpture, created from metal and illuminated with Aqualux RGBW Neon Flex. The TREE is just one of his many talented works. With a multitude of lighting scenes, the TREE changes moods and seasons displaying its vibrant colour range.

**Lighting Design** Matt Hill

**Supplier** Lighting Options, Mornington, VIC

System Design and Integration Aqualux Lighting



# Liardet Street Lighting


LIARDET ST - MELB

Commissioned to turn a small thoroughfare and park area into a festive wonderland working with nothing but light. Using a unique RGB string light and catenary support system we were able to add programmable colour to enliven a public area and entertain the passers-by.

**Lighting Design** Aqualux Lighting

Supplier Aqualux Lighting

System Design and Integration Aqualux Lighting



# Fitzroy Street Lighting


FITZROY ST - MELB

Tree-lined Fitzroy Street was begging for nighttime colour to reflect the atmosphere of this popular night spot. Wireless DMX lights were used to set the scene creating bursts of diverse colours on the trees. The Wirless DMX system meant full colour control over 300M+ of roadway with no signal cable needing to be installed.

**Lighting Design** Aqualux Lighting

Supplier Aqualux Lighting

System Design and Integration Aqualux Lighting



Designed and manufactured in our Sydney factory, the LumenaPro range is constructed from solid CNC Aluminium and features our Shield5 pre-treatment process for enhanced long-term outdoor performance.

LumenaPro is the premium range in our collection, with a large selection of models and options. Used by Architects and Lighting Designers for commercial projects and Landscape Designers for larger-scale residential applications.















AQL-156

AQL-157

AQL-158

AQL-181

AQL-180

AQL-840









# AQL-156

# Recessed Uplight

The AQL-156 is designed for mid-size vertical illumination of walls, facades and features where 1000+ Ims is required. Available with high efficiency reflector optics, asymmetric wall washing or low glare TIR options. Full Dulux powder coat range is available as well as a hybrid epoxy primer for coastal applications.



Product Code AQL-156 Product Family LumenaPro Function Recessed Uplight Construction CNC Machined Aluminium / Powder Coat Electrical 24V DC PWM 10V Dimming IP Rating IP67 Warranty 7 Year Aqualux Warranty

Finish	Control Gear	Light Source	Optical	Cable
Medium Bronze	24V DC	15W / 1500lm / 3000K	Wide (40°) Reflector	AqualuxPLUS QuickConnect
Silver Reign	Dimming: 3-Wire PWM 10V	15W / 1500lm / 2700K	Extra Wide (60°) Reflector	
Black Ace		15W / 1500lm / 4000K	Narrow (20°) Reflector	
White			Medium (30°) Reflector	
Venerable Silver	-			

# AQL-157

# High Powered Wall Washer



Product Code AQL-157 Product Family LumenaPro Function High Powered Wall Washer Construction CNC Machined Aluminium / Powder Coat Electrical 24V DC PWM 10V Dimming IP Rating IP67 Warranty 7 Year Aqualux Warranty

Finish	Control Gear	Light Source	Optical	Cable
Medium Bronze Silver Reign Black Ace White Venerable Silver	24V DC Dimming: 3-Wire PWM 10V	30W / 3000lm / 3000K 30W / 3000lm / 2700K	Wall Wash A3	AqualuxPLUS QuickConnect



# AQL-158 Recessed Uplight



Product Code AQL-158 Product Family LumenaPro Function Recessed Uplight Construction CNC Machined Aluminium / Powder Coat Electrical 24V DC PWM 10V Dimming IP Rating IP67 Warranty 7 Year Aqualux Warranty

Finish	Control Gear	Light Source	Optical	Cable
Medium Bronze Silver Reign Black Ace White Venerable Silver	24V DC Dimming: 3-Wire PWM 10V 24V DC RGBW Dimming: 4CH Low-Side PWM	30W / 1665lm / RGB+3000K 21W / 480lm / Blue 470nm 21W / 840lm / Red 630nm 21W / 1260lm / Green 530nm 21W / 960lm / Amber 585nm 30W / 1800lm / 3000K 30W / 1800lm / 2700K 30W / 1800lm / 4000K	Narrow (10°)  Medium (25°)  Wide (35°)	AqualuxPLUS QuickConnect

# AQL-180 Spotlight

The AQL-180 is a high-output projector designed for architectural and commercial lighting applications. Available in White or RGBW options with advanced colour mixing optics, the AQL-180 is perfect for the dynamic RGB illumination of a variety of external facades and features.



 $\textbf{Product Code} \ \textbf{AQL-180} \ \textbf{Product Family} \ \textbf{LumenaPro Function} \ \textbf{Spotlight Construction} \ \textbf{CNC Machined Aluminium / Powder Coat}$ Electrical 24V DC PWM 10V Dimming / 24V DC 4CH Low-Side PWM IP Rating IP67 Warranty 7 Year Aqualux Warranty

Finish	Control Gear	Light Source	Optical	Cable
Medium Bronze	24V DC RGBW Dimming: 4CH Low-Side PWM	25W / 2500lm / 3000K	Narrow (10°)	AqualuxPLUS QuickConnect
Silver Reign	24V DC	25W / 2500lm / 4000K	Wide (35°)	
Black Ace	Dimming: 3-wire PWM 10V Dimming	20W / 1090lm / RGB+6500K	Wide (55°)	
White				
Venerable Silver				





# AQL-180 / SP

Spike Spotlight

The AQL-180, now with a spike
Is a high-output projector
designed for architectural
and commercial lighting
applications. Available in White
or R6BW options with advanced
colour mixing optics, the AQL-180
is parfect for the dynamic RGB
illumination of a variety of
external facades and features.

87mm

215mm

Product Code AQL-180 / SP Product Family LumenaPro Function Spike Spotlight Construction CNC Machined Aluminium / Powder Coat Electrical 24V DC PWM 10V Dimming / 24V DC 4CH Low-Side PWM IP Rating IP67 Warranty 7 Year Aqualux Warranty

Finish	Control Gear	Light Source	Optical	Cable
Medium Bronze  Silver Reign Black Ace White	24V DC RGBW Dimming: 4CH Low-Side PWM 24V DC Dimming: 3-wire PWM 10V Dimming	25W / 2500lm / 3000K 25W / 2500lm / 4000K 20W / 1090lm / RGB+6500K	Narrow (10°) Wide (35°) Wide (55°)	AqualuxPLUS QuickConnect

# AQL-840

# Pendant Light



Product Code AQL-840 Product Family LumenaPro Function Pendant Light Construction CNC Machined Aluminium / Powder Coat Electrical 24V DC PWM 10V Dimming / 24V DC 4CH Low-Side PWM IP Rating IP67 Warranty 7 Year Aqualux Warranty

Finish	Control Gear	Light Source	0ptical	Cable
Medium Bronze Silver Reign Black Ace White Venerable Silver	12-24V AC / 24V DC Dimming: 3-Wire 10V PWM  24V DC RGBW Dimming: 4CH Low-Side PWM	4W / 300lm / 3000K  7W / 550lm / 3000K  4W / 320lm / 5700K  7W / 600lm / 5700K  10W / 555lm / RGB+3000K  7W / 160lm / Blue 470nm  7W / 280lm / Red 630nm  7W / 420lm / Green 530nm  7W / 320lm / Amber 585nm  4W / 300lm / 2700K  7W / 550lm / 2700K	Narrow (10°) Medium (25°) Wide (40°) Diffuse (Frosted)	AqualuxPLUS QuickConnect





 $\overline{58}$ 

# AQL-860 Surface Mount Downlight



Product Code AQL-860 Product Family LumenaPro Function Surface Mount Downlight Construction CNC Machined Aluminium / Powder Coat Electrical 24V DC PWM 10V Dimming IP Rating IP65 Warranty 7 Year Aqualux Warranty

Finish	Control Gear	Light Source	Optical	Cable
Medium Bronze Silver Reign Black Ace White Venerable Silver	24V DC Dimming: 3-wire PWM 10V Dimming	10W / 1250lm / 3000K 10W / 1250lm / 2700K 10W / 1250lm / 4000K	Narrow (15°) Low Glare - U2  Medium (25°) Low Glare - U3  Narrow (45°) Low Glare - U5  Wide (55°) Low Glare - U6  Narrow (20°) Reflector - 20  Medium (30°) Reflector - 30  Wide (40°) Reflector - 40  Extra Wide (60°) Reflector - 60	AqualuxPLUS QuickConnect



Standard Fitting, pendant with snoot

Standard Fitting pendant with perforated snoot



Standard Fitting, pendant

# AQL-880

# Surface Mount Downlight



Product Code AQL-880 Product Family LumenaPro Function Surface Mount Downlight Construction CNC Machined Aluminium / Powder Coat Electrical 240V DALI Dimming IP Rating IP67 Warranty 7 Year Aqualux Warranty

Finish	Control Gear	Light Source	Optical	Cable
Medium Bronze	240V DALI Dimming	20W / 2500lm / 3000K	Narrow (15°) Low Glare - U2	Terminal Block
Silver Reign	Dimming: DALI Integral	20W / 2500lm / 2700K	Medium (35°) Low Glare - U4	
Black Ace		20W / 2500lm / 4000K	Narrow (45°) Low Glare - U5	
White			Narrow (15°) Reflector - 15	
Venerable Silver			Medium (25°) Reflector - 25	
			Wide (40°) Reflector - 40	
			Extra Wide (60°) Reflector - 60	

# AQL-980

# Slimline Architectural Floodlight



Product Code AQL-980 Product Family LumenaPro Function Slimline Architectural Floodlight Construction CNC Machined Aluminium / Powder Coat Electrical 24V DC PWM 10V Dimming / 24V DC RGBW 4CH low-Side PWM Dimming IP Rating IP67 Warranty 7 Year Aqualux Warranty

Finish	Control Gear	Light Source	Optical	Cable
Medium Bronze	24V DC RGBW Dimming: 4CH Low-Side PWM	50W / 2775lm / RGB+3000K	Narrow (10°)	AqualuxPLUS QuickConnect
Silver Reign  Black Ace	- 24V DC Dimming: 3-wire PWM 10V Dimming	24V DC 50W / 4000Im / 3000K	Medium (25°) Wide (35°)	_
White				
Venerable Silver				



# AQL-985 Compact Projector



Product Code AQL-985 Product Family LumenaPro Function Compact Projector Construction Cast Aluminium / Powder Coat Electrical 24V DC RGBW Dimming: 4CH Low-Side PWM 24V DC / Dimming: 3-wire PWM 10V Dimming / Wireless DMX Dimming: DMX512 IP Rating IP67 Warranty 7 Year Aqualux Warranty

Finish	Control Gear	Light Source	Optical	Cable
Medium Bronze Silver Reign Black Ace White	24V DC RGBW Dimming: 4CH Low-Side PWM 24V DC Dimming: 3-wire PWM 10V Dimming Wireless DMX	35W / 5000lm - 2700K 35W / 5100lm - 3000K 35W / 5200lm - 4000K 35W / 5200lm - 5700K	Medium (25°) Wide (55°) Flood (80°)	AqualuxPLUS QuickConnect
Venerable Silver	Dimming: DMX512	50W / 2000lm - RGB+3000K		



# No assembly required.




# THE NEW AQL-985 WIRELESS DMX FLOODLIGHT

The AQL-985 is a sub-compact industrial area light for demanding environments where maximum lumen output is required. Featuring a range of advanced technologies including the latest generation of ultra-high efficacy LEDs and a multi-channel 4x4 LED Driver configuration, providing extreme redundancy for critical environments where failure is not an option.








Designed and manufactured in our Sydney factory, the Lumena range is constructed from solid CNC aluminium using the Aqualux Shield5 pre-treatment process and powder coated with Dulux Powder Coats specifically made for Australian conditions.

Lumena is the largest range in our collection, with a selection of variations and options including CNC-machined solid brass and aluminium. Used by architects and lighting designers for smaller commercial projects and Landscape Designers for all types of residential applications.





 $\overline{69}$ 

# AQL-105

Spike Uplight



Product Code AQL-105 Product Family Lumena Function Spike Uplight Construction CNC Machined Aluminium + Powder Coat Electrical 12--24V AC / 24V DC Dimming: 3-Wire 10V PWM (DALI) / 24V DC RGBW Dimming: 4CH Low-Side PWM IP Rating IP67 Warranty 7 Year Aqualux Warranty

Finish	Control Gear	Light Source	Optical	Cable
Medium Bronze Silver Reign Black Ace White Venerable Silver	12–24V AC / 24V DC Dimming: 3-Wire 10V PWM (DALI) 24V DC RGBW Dimming: 4CH Low-Side PWM	4W / 300lm / 3000K  7W / 550lm / 3000K  4W / 320lm / 5700K  7W / 600lm / 5700K  10W / 555lm / RGB+3000K  7W / 160lm / Blue 470nm  7W / 280lm / Red 630nm  7W / 420lm / Green 530nm  7W / 320lm / Amber 585nm  4W / 300lm / 2700K  7W / 550lm / 2700K	Narrow (10°)  Medium (25°)  Wide (40°)	AqualuxPLUS QuickConnect

# 

# AQL-115 Adjustable Uplight



Product Code AQL-115 Product Family Lumena Function Adjustable Uplight Construction CNC Machined Aluminium + Powder Coat
Electrical 12~24V AC / 24V DC Dimming: 3-Wire 10V PWM (DALI) / 24V DC RGBW Dimming: 4CH Low-Side PWM IP Rating IP67 Warranty 7 Year Aqualux Warranty

Finish	Control Gear	Light Source	Optical	Cable
Medium Bronze Silver Reign Black Ace White Venerable Silver	12–24V AC / 24V DC Dimming: 3-Wire 10V PWM (DALI) 24V DC RGBW Dimming: 4CH Low-Side PWM	4W / 300lm / 3000K  7W / 550lm / 3000K  4W / 320lm / 5700K  7W / 600lm / 5700K  10W / 555lm / RGB+3000K  7W / 160lm / Blue 470nm  7W / 280lm / Red 630nm  7W / 420lm / Green 530nm  7W / 320lm / Amber 585nm  4W / 300lm / 2700K  7W / 550lm / 2700K	Narrow (10°)  Medium (25°)  Wide (40°)	AqualuxPLUS QuickConnect


# AQL-116 Micro Spot Light

The pencil-thin micro-sized adjustable Aluminium spike light is perfect for planter boxes and anywhere discrete that requires Ø17mm a spotlight with beam angle options. 89mm 210mm

Product Code AQL-116 Product Family Lumena Function Spot Light Construction CNC Machined Aluminium / Powder Coat Electrical 24V DC PWM Dimming IP Rating IP65 Warranty 7 Year Aqualux Warranty

Finish	Control Gear	Light Source	Optical	Cable
Medium Bronze	24V DC	2W / 150lm / 3000K	Narrow (15°)	AqualuxPLUS QuickConnect
Silver Reign	Dimming: 3-Wire PWM	2W / 150lm / 2700K	Medium (30°)	
Black Ace		2W / 150lm / 5700K	Wide (50°)	
White		2W / 80lm / Red	Flood (70°)	
Venerable Silver		2W / 80lm / Green		
		2W / 80lm / Blue		

# AQL-120/SP Fixed Pathlight




Product Code AQL-120 Product Family Lumena Function Spike Pathlight Construction CNC Machined Aluminium + Powder Coat Electrical SELV 12 ~ 24V AC / 24V DC IP Rating IP65 Warranty 7 Year Aqualux Warranty

Finish	Control Gear	Light Source	Optical	Cable
Medium Bronze Silver Reign	12~24V AC / 24V DC Dmming: 3-Wire PWM	4W / 300lm / 3000K	Diffused (Frosted)	AqualuxPLUS QuickConnect
Black Ace White	24V DC RGBW Dimming: 4CH Low-Side PWM	4W / 300lm / 2700K		
Venerable Silver				



# AQL-120/SM Surface Mount Pathlight



Product Code AQL-120 Product Family Lumena Function Surface Mount Pathlight Construction CNC Machined Aluminium + Powder Coat Electrical SELV 12 ~ 24V AC / 24V DC IP Rating IP65 Warranty 7 Year Aqualux Warranty

Finish	Control Gear	Light Source	Optical	Cable
Medium Bronze Silver Reign Black Ace White Venerable Silver	1224V AC / 24V DC Dmming: 3-Wire PWM 24V DC RGBW Dimming: 4CH Low-Side PWM	4W / 300lm / 2700K 4W / 300lm / 3000K ■ 10W / 555lm / RGB+3000K	Diffused (Frosted)	AqualuxPLUS QuickConnect

# AQL-122 Spike Pathlight



Product Code AQL-122 Product Family Lumena Function Spike Pathlight Construction CNC Machined Aluminium + Powder Coat Electrical SELV 12 ~ 24V AC / 24V DC IP Rating IP65 Warranty 7 Year Aqualux Warranty

Finish	Control Gear	Light Source	Optical	Cable
Medium Bronze Silver Reign	12~24V AC / 24V DC Dmming: 3-Wire PWM	4W / 300lm / 2700K 4W / 300lm / 3000K	Diffused (Frosted)	AqualuxPLUS QuickConnect
Black Ace		44V / 300III / 3000K		
White Venerable Silver				



# AQL-130/SP Spike Bollard



Product Code AQL-130 Product Family Lumena Function Spike Pathlight Construction CNC Machined Aluminium + Powder Coat Electrical SELV 12 ~ 24V AC / 24V DC IP Rating IP65 Warranty 7 Year Aqualux Warranty

Finish	Control Gear	Light Source	Optical	Cable
Medium Bronze	12~24V AC / 24V DC Dmming: 3-Wire PWM (DALI)	4W / 300lm / 3000K	Diffused (Clear)	AqualuxPLUS QuickConnect
Silver Reign	billing. 5 Wile I Will (B/LI)			
Black Ace				
White				
Venerable Silver				

# AQL-130/SM Surface Mount Pathlight



 $\textbf{Product Code} \ \textbf{AQL-130 Product Family} \ \textbf{Lumena Function} \ \textbf{Surface Mount Pathlight Construction} \ \textbf{CNC Machined Aluminium} + \textbf{Powder Coat}$ Electrical SELV 12 ~ 24V AC / 24V DC IP Rating IP65 Warranty 7 Year Aqualux Warranty

Finish	Control Gear	Light Source	Optical	Cable
Medium Bronze	12~24V AC / 24V DC	4W / 300lm / 3000K	Diffused (Clear)	AqualuxPLUS QuickConnect
Silver Reign	Dmming: 3-Wire PWM			
Black Ace				
White				
Venerable Silver				




# AQL-132 Spike Uplight



 $\textbf{Product Code} \ \textbf{AQL-132} \ \textbf{Product Family} \ \textbf{Lumena Function} \ \textbf{Spike Uplight Construction} \ \textbf{CNC Machined Aluminium} + \textbf{Powder Coat}$ Electrical 24V DC Power 20W Lumens 2000lm LED CREE CXB1520 L70 70,000hrs + CRI 90+ IP Rating IP67 Warranty 7 Year Aqualux Warranty

Finish	Control Gear	Light Source	Optical	Cable
Medium Bronze	24V DC - Dmming: 3-Wire PWM	20W / 2050lm / 3000K	Narrow (12°)	AqualuxPLUS QuickConnect
Silver Reign	-		Medium (35°)	
Black Ace	_		Wide (55°)	
White				
Venerable Silver	-			

# AQL-135/SP Surface Mount Pathlight



 $\textbf{Product Code} \ \textbf{AQL-135} \ \textbf{Product Family} \ \textbf{Lumena Function} \ \textbf{Spike Bollard Construction} \ \textbf{CNC Machined Aluminium} + \textbf{Powder Coat}$ Electrical SELV 12 ~ 24V AC / 24V DC IP Rating IP65 Warranty 7 Year Aqualux Warranty

Finish	Control Gear	Light Source	Optical	Cable
Medium Bronze	12~24V AC / 24V DC	4W / 300lm / 3000K	Diffused (Clear)	AqualuxPLUS QuickConnect
Silver Reign	Dmming: 3-Wire PWM			
Black Ace				
White				
Venerable Silver				



## AQL-135/SM

Surface Mount Bollard / 600mm



Product Code AQL-135 Product Family Lumena Function Bollard Construction CNC Machined Aluminium + Powder Coat Electrical SELV 12 ~ 24V AC / 24V DC IP Rating IP65 Warranty 7 Year Aqualux Warranty

Finish	Control Gear	Light Source	Optical	Cable
Medium Bronze Silver Reign	12~24V AC / 24V DC — Dmming: 3-Wire PWM	4W / 300lm / 3000K	Diffuse (clear)	AqualuxPLUS QuickConnect
Black Ace White	_			
Venerable Silver	_			

## AQL-151

### Nano Uplight



Product Code AQL-151 Product Family Lumena Function Nano Uplight Construction CNC Machined Aluminium + Powder Coat Electrical 24V DC PWM Dimming IP Rating IP67 Warranty 7 Year Aqualux Warranty

Finish	Control Gear	Light Source	Optical	Cable
Medium Bronze	24V DC	2W / 150lm / 3000K	Narrow (15°)	AqualuxPLUS QuickConnect
Silver Reign	Dmming: 3-Wire PWM	2W / 150lm / 2700K	Medium (30°)	
Black Ace		2W / 150lm / 5700K	Wide (50°)	
White		2W / 80lm / Red	Flood (70°)	
Venerable Silver		2W / 80lm / Green		
Black PC (Brass)		2W / 80lm / Blue		
Aged Brass (Brass)				
Copper (Brass)				
Natural Brass (Brass)				





### Micro Uplight

Micro recessed up light for subtle feature illumination and way finding applications. CNC machined & assembled in Sydney, Australia. Available in the full DULUX Powder coat range or solid brass and multiple plated finishes. Ø42mm 36.5mm Ø30mm

Product Code AQL-152 Product Family Lumena Function Micro Upight Construction CNC Machined 6061 / Solid Brass + Powder Coat Electrical 24V DC IP Rating IP67 Warranty 7 Year Aqualux Warranty

Finish	Control Gear	Light Source	Optical	Cable
Medium Bronze	24V DC Dmming: 3-Wire PWM	2W / 150lm / 2700K	Narrow (15°)	AqualuxPLUS QuickConnect
Silver Reign	Diffilling, 5-Wile I WW	2W / 150lm / 3000K	Medium (30°)	
Black Ace		2W / 150lm / 4000K	Wide (50°)	
White		2W / 150lm / 57000K	Flood (70°)	
Venerable Silver				
Black PC (Brass)				
Aged Brass (Brass)				
Copper (Brass)				
Natural Brass (Brass)				

# AQL-154 Inground Low Glare Uplight



Product Code AQL-154 Product Family Lumena Function Inground Low Glare Uplight Construction CNC Machined Aluminium + Powder Coat Electrical 24V DC IP Rating IP67 Warranty 7 Year Aqualux Warranty

Finish	Control Gear	Light Source	Optical	Cable
Medium Bronze	24V DC Dmming: 3-Wire PWM	4W / 300lm / 3000K	Narrow (15°)	AqualuxPLUS QuickConnect
Silver Reign	Diffilling: 3-wire PWM	7W / 550lm / 3000K	Medium (30°)	
Black Ace		4W / 320lm / 5700K		
White		7W / 600lm / 5700K		
Venerable Silver		4W / 300lm / 2700K		
		7W / 550lm / 2700K		





### Decklight

The AQL-155 is a compact, stylish recessed uplight suitable for many applications including wall-washing, feature highlighting and flora illumination. Ø72mm 65mm Mono 83mm RGBW Ø43mm Ø53mm

Product Code AQL-155 Product Family Lumena Function Decklight Construction CNC Machined Aluminium + Powder Coat Electrical SELV 12 ~ 24V AC / 24V DC IP Rating IP67 Warranty 7 Year Aqualux Warranty



## AQL-162

### Recessed Step Light

The AQL-162 is a recessed step light with a uniquely designed dress ring allowing for a deeper spread of light illuminating further onto the step. Intended to accompany the AQL-163, AQL-164, AQL-165 and AQL-166 series of recessed grazing lights. Ø72mm 65mm Mono 83mm RGBW Ø43mm Ø53mm

Product Code AQL-162 Product Family Lumena Function Recessed Step Light Construction CNC Machined Aluminium + Powder Coat Electrical SELV 12 ~ 24V AC / 24V DC / 24V RGBW PWM IP Rating IP67 Warranty 7 Year Aqualux Warranty

Finish	Control Gear	Light Source	<b>Optical</b>	Cable
Medium Bronze Silver Reign Black Ace White Venerable Silver	12–24V AC / 24V DC Dmming: 3-Wire PWM 24V DC RGBW Dimming: 4CH Low-Side PWM	1W / 300lm / 3000K  1W / 100lm / 5700K  1W / 70lm / Red  1W / 100lm / Green  1W / 40lm / Blue  1W / 70lm / Amber  5W / 235lm / 3000K + 3000K	Diffuse (Frosted)  Diffuse (Clear)	AqualuxPLUS QuickConnect



# AQL-163 Grazing Light



 $\textbf{Product Code} \ \textbf{AQL-163 Product Family} \ \textbf{Lumena Function} \ \textbf{Grazing Light Construction} \ \textbf{CNC Machined Aluminium} + \textbf{Powder Coat}$ Electrical SELV 12 ~ 24V AC / 24V DC / 24V RGBW PWM IP Rating IP67 Warranty 7 Year Aqualux Warranty

Finish	Control Gear	Light Source	Optical	Cable
Medium Bronze Silver Reign	12~24V AC / 24V DC Dmming: 3-Wire PWM	1W / 300lm / 3000K	Diffuse (Frosted) Diffuse (Clear)	AqualuxPLUS QuickConnect
Black Ace	24V DC RGBW Dimming: 4CH Low-Side PWM	1W / 100lm / 5700K 1W / 70lm / Red	Dilluse (Clear)	
White		1W / 100lm / Green		
Venerable Silver	1W / 40lm / Blue			
		1W / 70lm / Amber		
		5W / 235lm / 3000K + 3000K		

# AQL-164 Grazing Light



 $\textbf{Product Code} \ \textbf{AQL-164 Product Family} \ \textbf{Lumena Function} \ \textbf{Grazing Light Construction CNC Machined Aluminium} + \textbf{Powder Coat}$ Electrical SELV 12 ~ 24V AC / 24V DC / 24V RGBW PWM IP Rating IP67 Warranty 7 Year Aqualux Warranty

Finish	Control Gear	Light Source	Optical	Cable
Medium Bronze  Silver Reign  Black Ace  White  Venerable Silver	1224V AC / 24V DC Dmming: 3-Wire PWM 24V DC RGBW Dimming: 4CH Low-Side PWM	2W / 200lm / 3000K  2W / 200lm / 5700K  2W / 140lm / Red  2W / 200lm / Green  2W / 80lm / Blue  2W / 140lm / Amber  10W / 470lm / 3000K + 3000K	Diffuse (Frosted)  Diffuse (Clear)	AqualuxPLUS QuickConnect



### Grazing Light



Product Code AQL-165 Product Family Lumena Function Grazing Light Construction CNC Machined Aluminium + Powder Coat Electrical SELV 12 ~ 24V AC / 24V DC / 24V RGBW PWM IP Rating IP67 Warranty 7 Year Aqualux Warranty



## AQL-166

### Grazing Light



Product Code AQL-166 Product Family Lumena Function Grazing Light Construction CNC Machined Aluminium + Powder Coat Electrical SELV 12 ~ 24V AC / 24V DC / 24V RGBW PWM IP Rating IP67 Warranty 7 Year Aqualux Warranty





### Puckligh:

The AQL-175 has been utilised in many applications including veranda downlighting, alcove uplighting and cabinet illumination to name a few. Ø80mm 33mm

Product Code AQL-175 Product Family Lumena Function Pucklight Construction CNC Machined Aluminium + Powder Coat Electrical 24V DC PWM IP Rating IP67 Warranty 7 Year Aqualux Warranty



### AQL-176

### Pucklight



Product Code AQL-176 Product Family Lumena Function Pucklight Construction CNC Machined Aluminium + Powder Coat Electrical 24V DC PWM IP Rating IP67 Warranty 7 Year Aqualux Warranty

Finish	Control Gear	Light Source	Optical	Cable
Medium Bronze	24V DC Dimming: 3-wire PWM 10V Dimming	12W / 900lm / 3000K	Diffuse (Frosted)	AqualuxPLUS QuickConnect
Silver Reign	billining. 3-wire i www.lov billining			
Black Ace				
White				
Venerable Silver				





### Micro Decklight




Product Code AQL-195 Product Family Lumena Function Micro Decklight Construction CNC Machined Aluminium + Powder Coat Electrical 24V DC PWM IP Rating IP67 Warranty 7 Year Aqualux Warranty



## AQL-220

### Surface Mount Projector



Product Code AQL-220 Product Family Lumena Function Surface Mount Projector Construction CNC Machined Aluminium + Powder Coat Electrical SELV 12 ~ 24V AC / 24V DC / 24V RGBW PWM IP Rating IP67 Warranty 7 Year Aqualux Warranty

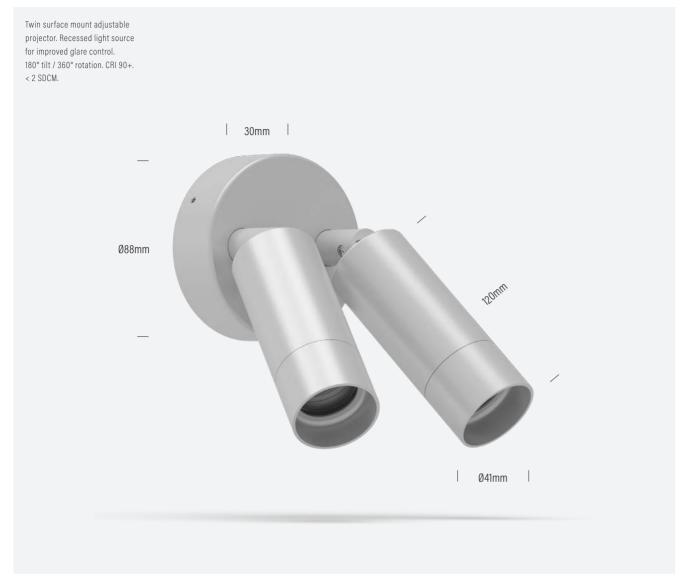
Finish	Control Gear	Light Source	Optical	Cable
Medium Bronze Silver Reign Black Ace White Venerable Silver	12-24V AC / 24V DC Dimming: 3-Wire 10V PWM  24V DC RGBW Dimming: 4CH Low-Side PWM	4W / 300lm / 3000K  7W / 550lm / 3000K  4W / 320lm / 5700K  7W / 600lm / 5700K  10W / 555lm / RGB+3000K  7W / 160lm / Blue 470nm  7W / 280lm / Red 630nm  7W / 420lm / Green 530nm  7W / 320lm / Amber 585nm  4W / 300lm / 2700K  7W / 550lm / 2700K	Narrow (10°)  Medium (25°)  Wide (40°)  Diffuse (Frosted)	AqualuxPLUS QuickConnect





 $\overline{2}$ 

### Twin Surface Mount Projector



Product Code AQL-240 Product Family Lumena Function Twin Surface Mount Projector Construction CNC Machined Aluminium + Powder Coat Electrical SELV 12 ~ 24V AC / 24V DC / 24V RGBW PWM IP Rating IP67 Warranty 7 Year Aqualux Warranty

Finish	Control Gear	Light Source	Optical	Cable
Medium Bronze Silver Reign Black Ace White Venerable Silver	12~24V AC / 24V DC Dimming: 3-Wire 10V PWM  24V DC RGBW Dimming: 4CH Low-Side PWM	8W / 300lm / 3000K  14W / 550lm / 3000K  8W / 320lm / 5700K  14W / 600lm / 5700K  120W / 555lm / RGB+3000K  14W / 160lm / Blue 470nm  14W / 280lm / Red 630nm  14W / 420lm / Green 530nm  14W / 320lm / Amber 585nm  8W / 300lm / 2700K  14W / 550lm / 2700K	Narrow (10°)  Medium (25°)  Wide (40°)  Diffuse (Frosted)	AqualuxPLUS QuickConnect

### 

# AQL-514 Slimline 60mm Grazing Light




Product Code AQL-514 Product Family Lumena Function Grazing Light Construction CNC Machined Aluminium / Brass Ageing + Plating + Powder Coat Electrical 24V DC PWM IP Rating IP65 Warranty 7 Year Aqualux Warranty

Finish	Control Gear	Light Source	Optical	Cable
Medium Bronze	24V DC	2W / 300lm / 2200K	Diffuse (Clear)	Standard 1m Aqualux Cable
Silver Reign	Dimming: 2-Wire PWM	2W / 330lm / 2700K		
Black Ace		2W / 340lm / 3000K		
Venerable Silver				
Brushed Chrome				
Black PC				
Aged Brass				
Copper				
Natural Brass				
White				

### Slimline 90mm Grazing Light



Product Code AQL-515 Product Family Lumena Function Grazing Light Construction CNC Machined Aluminium / Brass Ageing + Plating + Powder Coat Electrical 24V DC PWM IP Rating IP65 Warranty 7 Year Aqualux Warranty



### [P65] [LM80] [7y] [示] [基] [全] [正] (本)

## AQL-516

### Slimline 145mm Grazing Light




Product Code AQL-516 Product Family Lumena Function Grazing Light Construction CNC Machined Aluminium / Brass Ageing + Plating + Powder Coat Electrical 24V DC PWM IP Rating IP65 Warranty 7 Year Aqualux Warranty

Finish	Control Gear	Light Source	Optical	Cable
Medium Bronze	24V DC	6W / 880lm / 2200K	Diffuse (Clear)	Standard 1m Aqualux Cable
Silver Reign	Dimming: 2-Wire PWM	6W / 990lm / 2700K		
Black Ace		6W / 1020lm / 3000K		
Venerable Silver				
Brushed Chrome				
Black PC				
Aged Brass				
Copper				
Natural Brass				
White				



 $\overline{96}$ 



A combination of solid CNC machined brass and solid cast brass, the Phoenix range is a durable selection of luminaires with timeless design for all types of outdoor entertaining areas and landscapes.

Part of our premium ranges, Phoenix comes in various coatings and finishes for every design application including Dulux powder coat, aged brass, copper and brushed chrome.













AQL-565

# AQL-510 Step Light

Cast brass with 5 finish options the AQL-510 is our most popular LED wall light. Throwing light out at an angle rather than straight down means more light is projected away from the wall rather than down it resulting in more light on the pathway. 130mm 43mm


Product Code AQL-510 Product Family Phoenix Function Step Light Construction Solid Brass + Ageing + Plating + Powder Coat Electrical 24V DC PWM IP Rating IP65 Warranty 7 Year Aqualux Warranty

Finish	Control Gear	Light Source	Optical	Cable
Brushed Chrome	24V DC	4W / 300lm / 2200K	Diffuse (Frosted)	Aqualux Standard 1m Cable
Black PC	Dimming: 3-wire PWM 10V Dimming	4W / 330lm / 2700K		
Aged Brass	24V DC Dimming: 2-wire PWM	4W / 340lm / 3000K		
Copper	3			
Natural Brass				

## AQL-520

### Step Light

The AQL-520 is the latest addition to the Phoenix range offering a huge amount of light from a compact unit just like it's sister the AQL-510. Designed to fit on 90mm posts it is available in 5 finishes making it suitable for a variety of landscape designs.



Product Code AQL-520 Product Family Phoenix Function Step Light Construction Solid Brass Electrical 24V DC PWM IP Rating IP65 Warranty 7 Year Aqualux Warranty

Finish	Control Gear	Light Source	Optical	Cable
Brushed Chrome	24V DC	4W / 300lm / 2200K	Diffuse (Frosted)	Aqualux Standard 1m Cable
Black PC	Dimming: 3-wire PWM 10V Dimming	4W / 330lm / 2700K		
Aged Brass	24V DC Dimming: 2-wire PWM	4W / 340lm / 3000K		
Copper				
Natural Brass	<del></del>			



The AQL-530 is designed to withstand the worst conditions nature can offer. Solid cast brass with 5 finish options and epoxy encapsulated internals the AQL-530 is suitable for any application that requires the best in reliability and performance. Ø80mm 3.5mm 81.75mm Ø50mm

Product Code AQL-530 Product Family Phoenix Function Uplight Construction Solid Brass + Ageing + Plating + Powder Coat Electrical SELV 12 ~ 24V AC / 24V DC / 24V RGBW PWM IP Rating IP68 Warranty 7 Year Aqualux Warranty



## AQL-531

### Inground Uplight

The 531 has a reduced dress ring diameter. Available with the same LED and optical options as the AQL-530, the 531 is suited to applications requiring less visual presence.



Product Code AQL-531 Product Family Phoenix Function Inground Uplight Construction Solid Brass + Ageing + Plating + Powder Coat Electrical SELV 12 ~ 24V AC / 24V DC / 24V RGBW PWM IP Rating IP68 Warranty 7 Year Aqualux Warranty

Finish	Control Gear	Light Source	Optical Optical	Cable
Brushed Chrome  Black PC  Aged Brass  Copper  Natural Brass	12-24V AC / 24V DC Dimming: 3-Wire 10V PWM 24V DC RGBW Dimming: 4CH Low-Side PWM	4W / 300lm / 3000K  7W / 550lm / 3000K  4W / 320lm / 5700K  7W / 600lm / 5700K  10W / 555lm / RGB+3000K  4W / 300lm / 2700K  7W / 550lm / 2700K	Narrow (10°)  Medium (25°)  Wide (40°)  Diffuse (Frosted)  Asymmetric / Billie Lens	AqualuxPLUS QuickConnect 

# AQL-540 Pond Light



 $\textbf{Product Code} \ \textbf{AQL-540 Product Family Phoenix Function Pond Light Construction Solid Brass + Ageing + Plating + Powder Coat}$ Electrical SELV 12 ~ 24V AC / 24V DC / 24V RGBW PWM IP Rating IP68 Warranty 7 Year Aqualux Warranty

Finish	Control Gear	Light Source	<b>Optical</b>	Cable
Brushed Chrome  Black PC  Aged Brass  Copper  Natural Brass	1224V AC / 24V DC Dimming: 3-Wire 10V PWM  24V DC RGBW Dimming: 4CH Low-Side PWM	4W / 300lm / 3000K  7W / 550lm / 3000K  4W / 320lm / 5700K  7W / 600lm / 5700K  10W / 555lm / RGB+3000K  7W / 160lm / Blue  7W / 280lm / Red  7W / 420lm / Green  7W / 320lm / Amber  4W / 300lm / 2700K  7W / 550lm / 2700K	Narrow (10°)  Medium (25°)  Wide (40°)  Diffuse (Frosted)	AqualuxPLUS QuickConnect

# AQL-565 Runway Light


The AQL-565 is a stylish surface mount runway light with 180° spread. IK10 rating. 20mm Ø120mm

Product Code AQL-565 Product Family Phoenix Function Runway Light Construction Solid Brass + Ageing + Plating + Powder Coat Electrical 24V DC PWM IP Rating IP67 Warranty 7 Year Aqualux Warranty

Finish	Control Gear	Light Source	Optical Optical	Cable
Brushed Chrome	24V DC	8W / 600lm / 3000K	Diffuse (Frosted)	AqualuxPLUS QuickConnect
Black PC	Dimming: 3-Wire 10V PWM			
Aged Brass				
Copper				
Natural Brass				








The Hydra range is a selection of fully cast brass fittings that represent the ultimate combination of value and durability.

Featuring a wide range of functions and styles, the Hydra range can fully articulate a designer's vision for a landscape lighting project without stretching the budget.




# AQL-400 Spike Spot Light



 $\textbf{Product Code} \ \textbf{AQL-400 Product Family} \ \textbf{Hydra Function} \ \textbf{Spike Spot Light Construction} \ \textbf{Solid Cast Brass} + \textbf{Ageing} + \textbf{Plating} + \textbf{Powder Coat}$ Electrical GX5.3 MR16 Lamp IP Rating IP65 Warranty 5 Year Aqualux Warranty

Finish	Control Gear	Light Source	Optical	Cable
Brushed Chrome  Matt Black PC	Lamp Dependant	MR16 Dimming: Lamp Dependant	Lamp Dependant	Aqualux Standard 1m Cable

# AQL-401 Surface Mount Spot Light



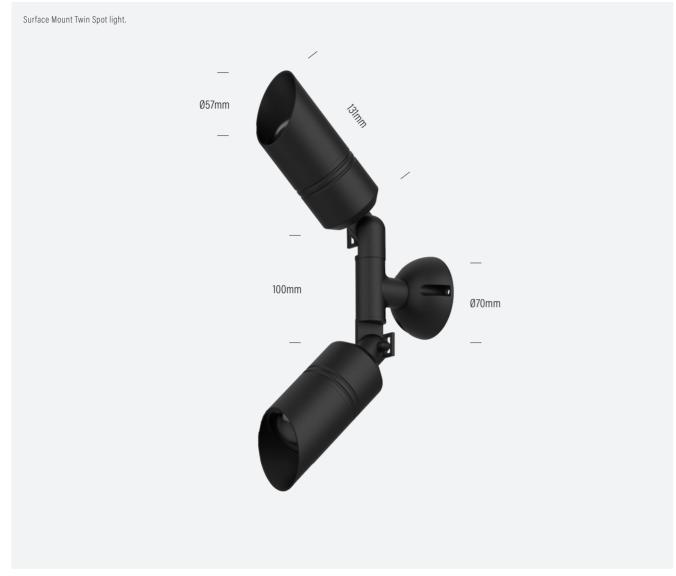
Product Code AQL-401 Product Family Hydra Function Surface Mount Spot Light Construction Solid Cast Brass + Ageing + Plating + Powder Coat Electrical GX5.3 MR16 Lamp IP Rating IP65 Warranty 5 Year Aqualux Warranty

Finish	Control Gear	Light Source	Optical	Cable
Brushed Chrome	Lamp Dependant	MR16 Dimming: Lamp Dependant	Lamp Dependant	Aqualux Standard 1m Cable
Matt Black PC		Diffilling: Lamp Dependant		
Aged Brass				





# AQL-402 Twin Adjustable Surface Light



Product Code AQL-402 Product Family Hydra Function Twin Adjustable Surface Light Construction Solid Cast Brass + Ageing + Plating + Powder Coat Electrical GX5.3 MR16 Lamp IP Rating IP65 Warranty 5 Year Aqualux Warranty

Finish	Control Gear	Light Source	Optical	Cable
Brushed Chrome	Lamp Dependant	MR16 Dimming: Lamp Dependant	Lamp Dependant	Aqualux Standard 1m Cable
Matt Black PC	_	Diffiffing: Lamp Dependant		
Aged Brass				

# AQL-403 Adjustable Surface Uplight



 $\textbf{Product Code} \ \textbf{AQL-403 Product Family Hydra Function} \ \textbf{Adjustable Surface Uplight Construction Solid Cast Brass + Ageing + Plating + Powder Coat} \\$ Electrical GX5.3 MR16 Lamp IP Rating IP65 Warranty 5 Year Aqualux Warranty

Finish	Control Gear	Light Source	<b>Optical</b>	Cable
Brushed Chrome	Lamp Dependant	MR16 Dimming: Lamp Dependant	Lamp Dependant	Aqualux Standard 1m Cable
Matt Black PC	_	billilling. Lamp bependant		
Aged Brass				





# AQL-404 Adjustable Pathlight



 $\textbf{Product Code} \ \textbf{AQL-404 Product Family} \ \textbf{Hydra Function} \ \textbf{Adjustable Pathlight Construction} \ \textbf{Solid Cast Brass} + \textbf{Ageing} + \textbf{Plating} + \textbf{Powder Coat}$ Electrical GX5.3 MR16 Lamp IP Rating IP65 Warranty 5 Year Aqualux Warranty

Finish	Control Gear	Light Source	<b>Optical</b>	Cable
Brushed Chrome	Lamp Dependant	MR16 Dimming: Lamp Dependant	Lamp Dependant	Aqualux Standard 1m Cable
Matt Black PC	_	Diffilling: Lamp Dependant		
Agod Proce				

# AQL-405 Adjustable Surface Uplight



Product Code AQL-405 Product Family Hydra Function Adjustable Surface Uplight Construction Solid Cast Brass + Ageing + Plating + Powder Coat Electrical GX5.3 MR16 Lamp IP Rating IP65 Warranty 5 Year Aqualux Warranty

Finish	Control Gear	Light Source	Optical	Cable
Brushed Chrome  Matt Black PC  Aged Brass	Lamp Dependant	MR16 Dimming: Lamp Dependant	Lamp Dependant	Aqualux Standard 1m Cable





### Surface Mount Pathlight



Product Code AQL-406 Product Family Hydra Function Surface Mount Pathlight Construction Solid Cast Brass + Ageing + Plating + Powder Coat Electrical GX5.3 MR16 Lamp IP Rating IP65 Warranty 5 Year Aqualux Warranty

Finish	Control Gear	Light Source	Optical	Cable
Brushed Chrome  Matt Black PC  Aged Brass	Lamp Dependant	MR16 Dimming: Lamp Dependant	Lamp Dependant	Aqualux Standard 1m Cable

# AQL-407 Twin Adjustable Path Light



Product Code AQL-407 Product Family Hydra Function Twin Adjustable Path Light Construction Solid Cast Brass + Ageing + Plating + Powder Coat Electrical GX5.3 MR16 Lamp IP Rating IP65 Warranty 5 Year Aqualux Warranty

Finish	Control Gear	Light Source	Optical	Cable
Brushed Chrome	Lamp Dependant	MR16	Lamp Dependant	Aqualux Standard 1m Cable
Matt Black PC		Dimming: Lamp Dependant		
Aged Brass				





### Twin Adjustable Surface Light



Product Code AQL-408 Product Family Hydra Function Twin Adjustable Surface Light Construction Solid Cast Brass + Ageing + Plating + Powder Coat Electrical GX5.3 MR16 Lamp IP Rating IP65 Warranty 5 Year Aqualux Warranty

Finish	Control Gear	Light Source	Optical	Cable
Brushed Chrome	Lamp Dependant	MR16 Dimming: Lamp Dependant	Lamp Dependant	Aqualux Standard 1m Cable
Matt Black PC	_	Diffiffing: Lamp Dependant		
Aged Brass				

## AQL-409 Twin Pathlight Spike



Product Code AQL-409 Product Family Hydra Function Twin Pathlight Spike Construction Solid Cast Brass + Ageing + Plating + Powder Coat Electrical GX5.3 MR16 Lamp IP Rating IP65 Warranty 5 Year Aqualux Warranty

Finish	Control Gear	Light Source	Optical	Cable
Brushed Chrome	Lamp Dependant	MR16	Lamp Dependant	Aqualux Standard 1m Cable
Matt Black PC		Dimming: Lamp Dependant		
Aged Brass				





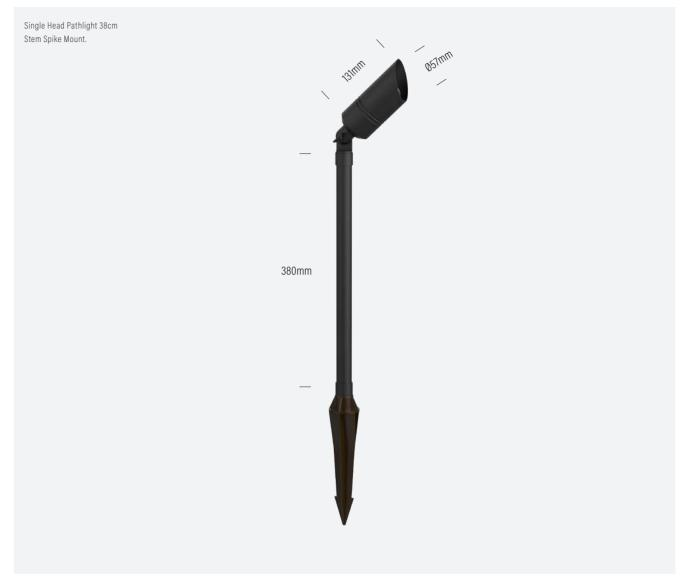
# AQL-410 Twin Adjustable Spike Pathlight



Product Code AQL-410 Product Family Hydra Function Adjustable Pathlight Construction Solid Cast Brass + Ageing + Plating + Powder Coat Electrical GX5.3 MR16 Lamp IP Rating IP65 Warranty 5 Year Aqualux Warranty

Finish	Control Gear	Light Source	Optical	Cable
Brushed Chrome	Lamp Dependant	MR16 Dimming: Lamp Dependant	Lamp Dependant	Aqualux Standard 1m Cable
Matt Black PC		Diffilling. Lamp Dependant		
Agod Brace				

# AQL-411 Adjustable Spike Uplight



Product Code AQL-411 Product Family Hydra Function Adjustable Spike Uplight Construction Solid Cast Brass + Ageing + Plating + Powder Coat Electrical GX5.3 MR16 Lamp IP Rating IP65 Warranty 5 Year Aqualux Warranty

Finish	Control Gear	Light Source	Optical	Cable
Brushed Chrome  Matt Black PC	Lamp Dependant	MR16 Dimming: Lamp Dependant	Lamp Dependant	Aqualux Standard 1m Cable
Aged Brass				





# AQL-412 Adjustable Spike Pathlight



Product Code AQL-412 Product Family Hydra Function Adjustable Spike Pathlight Construction Solid Cast Brass + Ageing + Plating + Powder Coat Electrical GX5.3 MR16 Lamp IP Rating IP65 Warranty 5 Year Aqualux Warranty

Finish	Control Gear	Light Source	Optical	Cable
Brushed Chrome  Matt Black PC	Lamp Dependant	MR16 Dimming: Lamp Dependant	Lamp Dependant	Aqualux Standard 1m Cable

# AQL-413 Adjustable Spike Uplight



Product Code AQL-413 Product Family Hydra Function Adjustable Spike Uplight Construction Solid Cast Brass + Ageing + Plating + Powder Coat Electrical GX5.3 MR16 Lamp IP Rating IP65 Warranty 5 Year Aqualux Warranty

Finish	Control Gear	Light Source	Optical	Cable
Brushed Chrome	Lamp Dependant	MR16 Dimming: Lamp Dependant	Lamp Dependant	Aqualux Standard 1m Cable
Matt Black PC	Matt Black PC	Diffilling, Lamp Dependant		
Aged Brass				





# AQL-414 Adjustable Spike Pathlight



Product Code AQL-414 Product Family Hydra Function Adjustable Spike Pathlight Construction Solid Cast Brass + Ageing + Plating + Powder Coat Electrical GX5.3 MR16 Lamp IP Rating IP65 Warranty 5 Year Aqualux Warranty

Finish	Control Gear	Light Source	Optical	Cable
Brushed Chrome  Matt Black PC  Aged Brass	Lamp Dependant	MR16 Dimming: Lamp Dependant	Lamp Dependant	Aqualux Standard 1m Cable

# AQL-415 Pond Light

IP68 cast brass surface mount spot light. Ideal for ponds & water features. Submersible up to 1 meter.

 $\textbf{Product Code} \ \textbf{AQL-415 Product Family} \ \textbf{Hydra Function} \ \textbf{Pond Light Construction} \ \textbf{Solid Cast Brass} + \textbf{Ageing} + \textbf{Plating} + \textbf{Powder Coat}$ Electrical GX5.3 MR16 Lamp IP Rating IP68 Warranty 5 Year Aqualux Warranty

Finish	Control Gear	Light Source	Optical	Cable
Brushed Chrome	Lamp Dependant	MR16 Dimming: Lamp Dependant	Lamp Dependant	Aqualux Standard 4m Cable
Matt Black PC		Diffilling: Lamp Dependant		
Aged Brass				





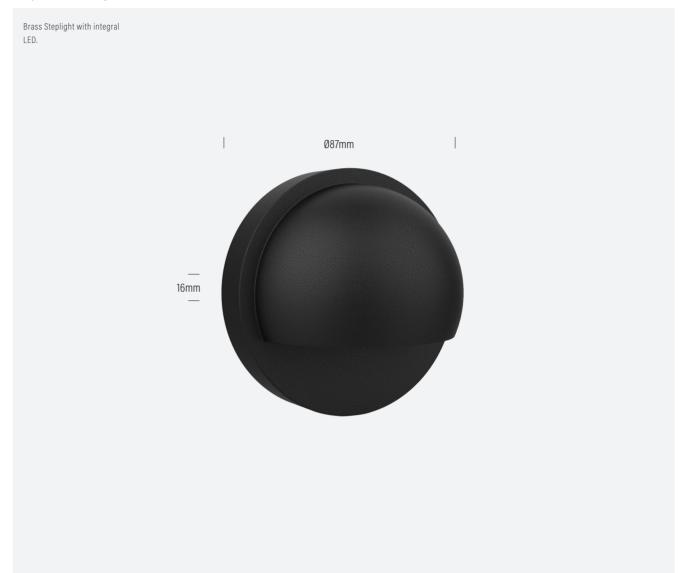
### Inground Hooded Bollard

Highly durable construction with 6 x CREE LEDs built in the Ø145mm AQL-416 is a reliable LED bollard designed in the traditional "mushroom" hat style. The brass will further age over time turning darker and taking on a green tinge. 12-24VAC built-in driver allows this to be paired with many of our other fittings. 525mm

Product Code AQL-416 Product Family Hydra Function Inground Hooded Bollard Construction Solid Cast Brass + Ageing + Plating + Powder Coat Electrical 12~24V AC / 24V DC Dimming: Non Dimming IP Rating IP65 Warranty 5 Year Aqualux Warranty



# AQL-417 Eyelid Steplight



Product Code AQL-417 Product Family Hydra Function Eyelid Steplight Construction Solid Cast Brass + Ageing + Plating + Powder Coat Electrical 12~24V AC / 24V DC Dimming: Non Dimming IP Rating IP65 Warranty 5 Year Aqualux Warranty

Finish	Control Gear	Light Source	Optical	Cable
Brushed Chrome	12~24V AC / 24V DC Dimming: Non Dimming	4W / 400lm / 3000K	Diffuse (Frosted)	Aqualux Standard 1m Cable
Matt Black PC				
Aged Brass				





# AQL-418 Slotted Steplight



Product Code AQL-418 Product Family Hydra Function Slotted Steplight Construction Solid Cast Brass + Ageing + Plating + Powder Coat Electrical 12~24V AC / 24V DC Dimming: Non Dimming IP Rating IP65 Warranty 5 Year Aqualux Warranty

Finish	Control Gear	Light Source	Optical	Cable
Brushed Chrome  Matt Black PC	12~24V AC / 24V DC Dimming: Non Dimming	4W / 250lm / 3000K	Diffuse (Clear)	Aqualux Standard 1m Cable

# AQL-419 Slimline LED Steplight



Product Code AQL-419 Product Family Hydra Function Slimline LED Steplight Construction Solid Cast Brass + Ageing + Plating + Powder Coat Electrical 12~24V AC / 24V DC Dimming: Non Dimming IP Rating IP65 Warranty 5 Year Aqualux Warranty

Finish	Control Gear	Light Source	Optical	Cable
Brushed Chrome	12~24V AC / 24V DC	2W / 100lm / 3000K	Diffuse (Clear)	Aqualux Standard 1m Cable
Matt Black PC	Dimming: Non Dimming			
Aged Brass				





# AQL-420 Slotted Steplight



Product Code AQL-420 Product Family Hydra Function Slotted Steplight Construction Solid Cast Brass + Ageing + Plating + Powder Coat Electrical 12~24V AC / 24V DC Dimming: Non Dimming IP Rating IP65 Warranty 5 Year Aqualux Warranty



# AQL-421 Inground Uplight



Product Code AQL-421 Product Family Hydra Function Inground uplight Construction Solid Cast Brass + Ageing + Plating + Powder Coat Electrical GX5.3 MR16 Lamp IP Rating IP65 Warranty 5 Year Aqualux Warranty

Finish	Control Gear	Light Source	Optical	Cable
Brushed Chrome	Lamp Dependant	Lamp Dependant	Lamp Dependant	Aqualux Standard 1m Cable
Matt Black PC				
Aged Brass				





Turbo Spike MR16 LED

The AQL-450 "TURBO" Spike is an adjustable spot light perfect for lighting projects of every budget. Manufactured from solid cast brass and finished in a durable, textured black powder coat, the AQL-450 is useful wherever a spike spot is needed. The included Aqualux 4W LED globe comes pre-installed allowing rapid installation and setup.




 $\textbf{Product Code} \ \textbf{AQL-450 Product Family} \ \textbf{Hydra Function} \ \textbf{Slimline LED Steplight Construction Solid Cast Brass} + \textbf{Plating} + \textbf{Powder Coat} \ \textbf{Product Code} \ \textbf{Product Family} \ \textbf{Product Fa$ Electrical GX5.3 MR16 Lamp IP Rating IP65 Warranty 5 Year Aqualux Warranty

Finish	Control Gear	Light Source	Optical	Cable
Brushed Chrome  Matt Black PC  Aged Brass (Arriving June 2023)	Lamp Dependant	MR16 Dimming: Lamp Dependant	Lamp Dependant	Aqualux Standard 1m Cable

# AQL-451 Twin Pathlight Spike

The AQL-451 "TWIN TURBO" Spike is a new adjustable spot light perfect for lighting projects of every budget. Manufactured from solid cast brass and finished in a durable, textured black powder coat. The included Aqualux 4W LED globe comes pre-installed allowing rapid installation and setup.



Product Code AQL-451 Product Family Hydra Function Twin Pathlight Spike Construction Solid Cast Brass + Plating + Powder Coat Electrical GX5.3 MR16 Lamp IP Rating IP65 Warranty 5 Year Aqualux Warranty

Finish	Control Gear	Light Source	Optical	Cable
Brushed Chrome  Matt Black PC	Lamp Dependant	MR16 Dimming: Lamp Dependant	Lamp Dependant	Aqualux Standard 1m Cable





### Single Pathlight Spike

The AQL-452 "TURBO PATH" Spike is a new adjustable spot light perfect for lighting projects of every budget. Manufactured from solid cast brass and finished in a durable, textured black powder coat. The included Aqualux 4W LED globe comes pre-installed allowing rapid installation and setup.



Product Code AQL-452 Product Family Hydra Function Single Pathlight Spike Construction Solid Cast Brass + Plating + Powder Coat Electrical GX5.3 MR16 Lamp IP Rating IP65 Warranty 5 Year Aqualux Warranty

Finish	Control Gear	Light Source	Optical	Cable
Brushed Chrome  Matt Black PC	Lamp Dependant	MR16 Dimming: Lamp Dependant	Lamp Dependant	Aqualux Standard 1m Cable



## AQL-455

### 3W, 6W or 10W ECO Spike

The NEW AQL-455 "ECO" Spike is an adjustable spotlight perfect for lighting projects of every budget. Manufactured from Aluminium and finished in a durable, textured black powder coat, the AQL-455 comes with an optional 3W, 6W or 10W integrated CREE LED chip for rapid installation. 10W version being the larger sized fitting.


3w and 6w: 24V AC / DC. 10w: 24V DC.




Product Code AQL-455 Product Family Hydra Function 3W, 6W or 10W ECO Spike Construction Aluminium + Powder Coat Electrical Integrated 3W, 6W or 10W LED IP Rating IP65 Warranty 2 Year Aqualux Warranty Accessories 150mm and 300mm Extension Pole

Finish	Control Gear	Light Source	Optical	Cable
Matt Black PC	12~24V AC / 24V DC Dimming: Non Dimming	3W / 200lm / 3000K	Wide (38°)	Aqualux Standard 1m Cable
	24V DC	6W / 400lm / 3000K		
	Dimming: Non-dimming	10W / 600lm / 3000K		






IP67-rated Neon Flex is perfect for pool surrounds and wet areas, while IP65 Neon Flex can be used in almost any other applications, under stairs, mirror surrounds and damp environments.



## AQS-400 / Mono

IP65 Neon Flex

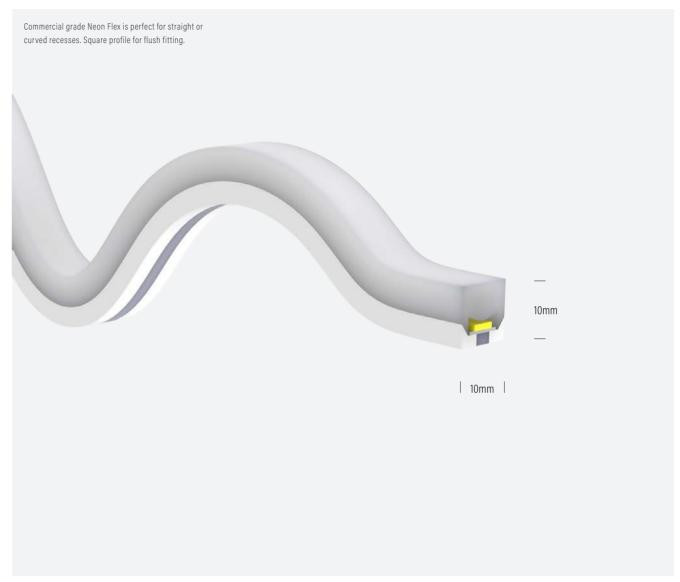


Product Code AQS-400 IP Rating IP65 Working Mode Constant Voltage (PWM) / DMX / DALI Max Length (Single Power Feed) 8m Max Length (Double Power Feed) 16m Cut Interval 31mm Bend Direction Vertically Minimum Bend Diameter 60mm LED Type 2216 LED Qty / M 6pcs Lumen Maintenance 70,000 Hours L70@ 25°C, 50,000 Hours L70@ 50°C Materials Silicone Emission Angle 180° Operating Temperature -20° to +40°C Installation Temperature 5° to +35°C Warranty 3 Year Aqualux Warranty

Product Code	CCT	Voltage	Watts P/M	Lumens P/M	Extrusion	Cable Entry
AQS-400-20A10	2000K	24V DC	10W	???lm	AQS-400-ACC-03	D01
AQS-400-27A05	2700K	24V DC	5W	250lm	1m Polycarbonate AQS-400-ACC-04 2m Polycarbonate	-
AQS-400-30A05	3000K	24V DC	5W	275lm		
AQS-400-27A10	2700K	24V DC	10W	500lm	- AOS-400-ACC-01	_
AQS-400-30A10	3000K	24V DC	10W	550lm	Aluminium clip	
AQS-400-40A10	4000K	24V DC	10W	580lm		
AQS-400-50A10	5000K	24V DC	10W	600lm		
AQS-400-60A10	6000K	24V DC	10W	620lm		

## AQS-401 / Mono

IP65 Neon Flex



Product Code AQS-401 IP Rating IP65 Working Mode Constant Voltage (PWM) / DMX Max Length (Single Power Feed) 5m Max Length (Double Power Feed) 10m Cut Interval 36mm Bend Direction Vertically Minimum Bend Diameter 80mm LED Type 2835 LED Qty / M 168pcs Lumen Maintenance 70,000 Hours L70@ 25°C, 50,000 Hours L70@ 50°C Materials Silicone Emission Angle 180° Operating Temperature -20° to +40°C Installation Temperature 5° to +35°C Warranty 3 Years Aqualux Warranty

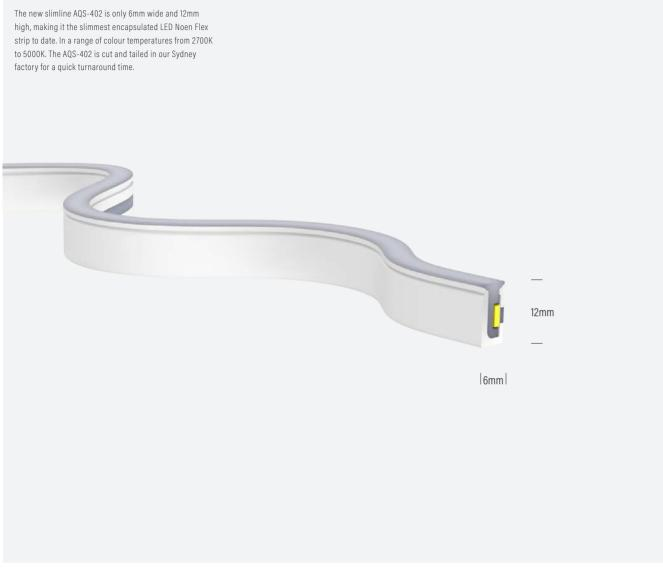
Product Code	ССТ	Voltage	Watts P/M	Lumens P/M	Extrusion	Cable Entry
AQS-401-20A10	2000K	24V DC	10W	???lm	AQS-401-ACC-01	D01 -
AQS-401-27A05	2700K	24V DC	5W	450lm	1m Aluminium	
AQS-401-27A10	2700K	24V DC	10W	500lm	AQS-401-ACC-02 2m Aluminium AQS-401-ACC-03 Aluminium clip	
AQS-401-30A05	3000K	24V DC	5W	???lm		
AQS-401-30A10	3000K	24V DC	10W	550lm		
AQS-401-40A10	4000K	24V DC	10W	580lm	_	
AQS-401-50A10	5000K	24V DC	10W	600lm		





## AQS-402 / Mono

IP65 Neon Flex



Product Code AQS-402 IP Rating IP65 Working Mode Constant Voltage (PWM) Max Length (Single Power Feed) 10m 5W / 13m 10W Max Length (Double Power Feed) 20m 5W / 26m 10W

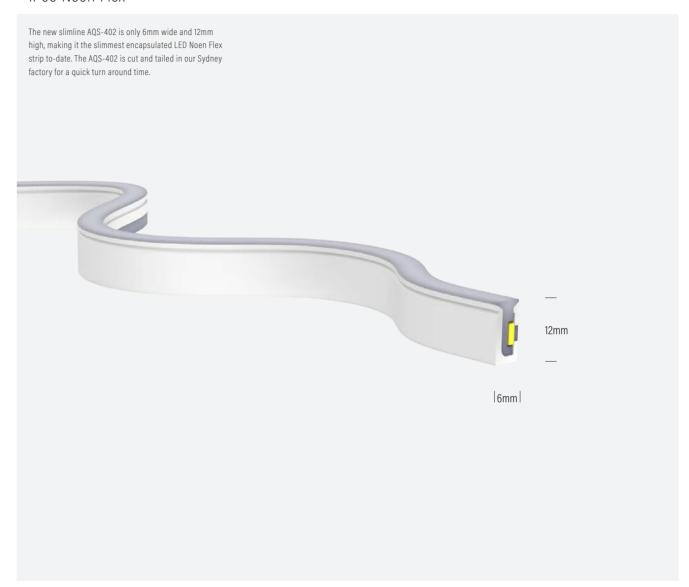
Cut Interval 50mm Bend Direction Horizontally Minimum Bend Diameter 100mm LED Type SMD2835 LED Qty / M 120pcs Lumen Maintenance 50,000 Hours L70@ 50°C Materials Silicone

Emission Angle 120° Operating Temperature -20° to +40°C Installation Temperature 5° to +35°C Warranty 3 Year Aqualux Warranty

Product Code	CCT	Voltage	Watts P/M	Lumens P/M	Extrusion	Cable Entry
AQS-402-20A10	2000K	24V DC	10W	???lm	AQS-402-ACC-02	D01
AQS-402-27A05	2700K	24V DC	5W	178lm	Bendable S Channel	- S01
AQS-402-27A10	2700K	24V DC	10W	353lm	AQS-402-ACC-03 Aluminium Clip	
AQS-402-30A05	3000K	24V DC	5W	154lm	_ AOS-402-ACC-04	_
AQS-402-30A10	3000K	24V DC	10W	299lm	2m Aluminium	
AQS-402-40A10	4000K	24V DC	10W	360lm		
AOS-402-50A10	5000K	24V DC	10W	380lm		

## AQS-402 / RGB

IP65 Neon Flex




Product Code AQS-402 IP Rating IP65 Working Mode Constant Voltage (PWM) Max Length (Single Power Feed) 10m 5W / 13m 10W Max Length (Double Power Feed) 20m 5W / 26m 10W Cut Interval 50mm Bend Direction Horizontally Minimum Bend Diameter 100mm LED Type SMD2835 LED Qty / M 120pcs Lumen Maintenance 50,000 Hours L70@ 50°C Materials Silicone Emission Angle 120° Operating Temperature -20° to +40°C Installation Temperature 5° to +35°C Warranty 3 Year Aqualux Warranty

Product Code	CCT	Voltage	Watts P/M	Lumens P/M	Extrusion	Cable Entry
AQS-402-Z1A10	■ RGB	24V DC	10W	127lm	AQS-402-ACC-02 Bendable S Channel AQS-402-ACC-03 Aluminium Clip AQS-402-ACC-04 2m Aluminium	<u>D01</u> S01



# AQS-410 / RGB

### IP65 Neon Flex



Product Code AQS-410 IP Rating IP65 Working Mode Constant Voltage (PWM) Max Length (Single Power Feed) 5m Max Length (Double Power Feed) 10m

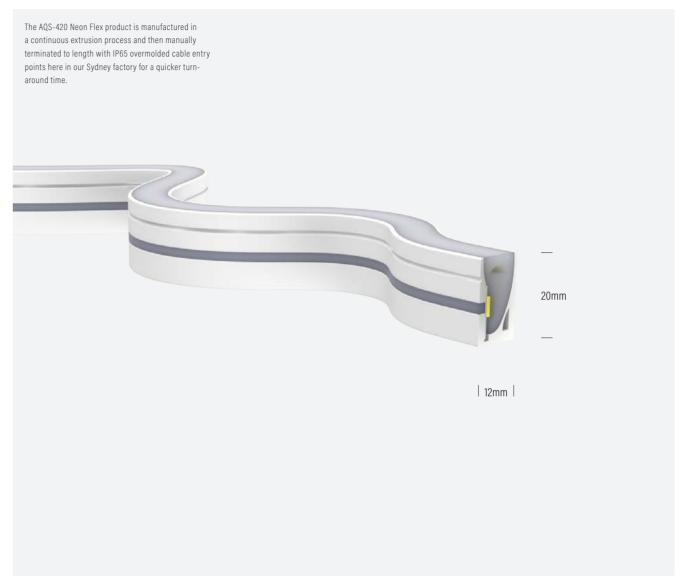
Cut Interval 50mm Bend Direction Vertically Minimum Bend Diameter 100mm LED Type 4040 3-in-1 LED Qty / M 108pcs Lumen Maintenance 50,000 Hours L70@ 50°C Materials Silicone

Emission Angle 180° Operating Temperature -20° to +40°C Installation Temperature 5° to +35°C Warranty 3 Year Aqualux Warranty

Product Code	CCT	Voltage	Watts P/M	Lumens P/M	Extrusion	Cable Entry
AQS-410-Z1A10	RGB	24V DC	10W	785lm	AQS-410-ACC-01 Polycarbonate Clip AQS-410-ACC-04	D01
					2m Aluminium  AQS-410-ACC-02 1m Polycarbonate	

## AQS-420 / Mono

IP65 Neon Flex



Product Code AQS-420 IP Rating IP65 Working Mode Constant Voltage (PWM) Max Length (Single Power Feed) 10m Max Length (Double Power Feed) 20m

Cut Interval 50mm Bend Direction Horizontally Minimum Bend Diameter 120mm LED Type SMD5050 LED Qty / M 120pcs Lumen Maintenance 50,000 Hours L70@ 50°C Materials Silicone

Emission Angle 120° Operating Temperature -20° to +40°C Installation Temperature 5° to +35°C Warranty 3 Year Aqualux Warranty

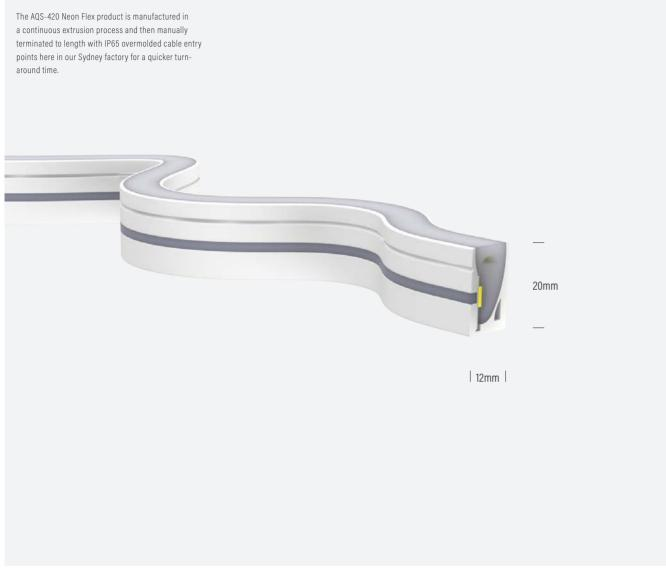
Product Code	CCT	Voltage	Watts P/M	Lumens P/M	Extrusion	Cable Entry
AQS-420-20A10	2000K	24V DC	10W	???lm	AQS-420-ACC-01	S01
AQS-420-27A10	2700K	24V DC	10W	271lm	1m Aluminium AQS-420-ACC-03 2m Aluminium	- B01
AQS-420-30A10	3000K	24V DC	10W	269lm		D01
AQS-420-40A10	4000K	24V DC	10W	320lm	_ AOS-500-ACC-AL4-01	_
AQS-420-50A10	5000K	24V DC	10W	326lm	Bendable S Channel	
AQS-420-20A15	2000K	24V DC	10W	450lm	_	
AQS-420-27A15	2700K	24V DC	10W	460lm	_	
AQS-420-30A15	3000K	24V DC	10W	470lm	_	
AQS-420-40A15	4000K	24V DC	10W	500lm	_	
AQS-420-50A15	5000K	24V DC	10W	525lm		





## AQS-420 / RGBW

### IP65 Neon Flex



Product Code AQS-420 IP Rating IP65 Working Mode Constant Voltage (PWM) Max Length (Single Power Feed) 10m Max Length (Double Power Feed) 20m

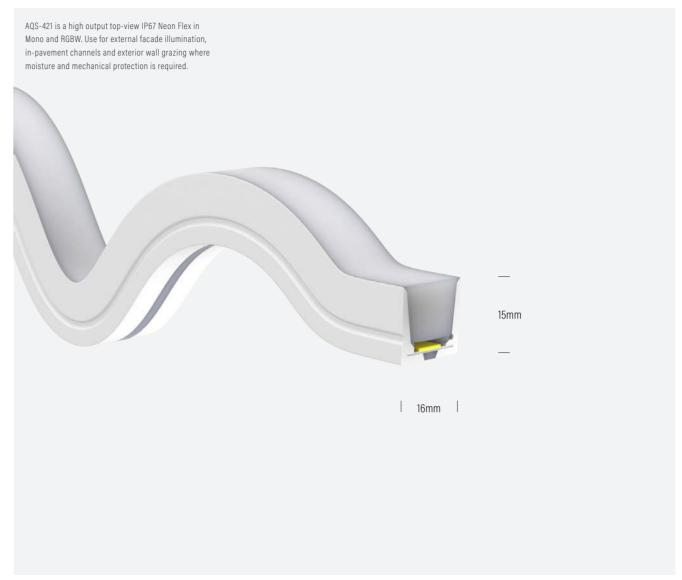
Cut Interval 60mm Bend Direction Horizontally Minimum Bend Diameter 120mm LED Type SMD5050 LED Qty / M 120pcs Lumen Maintenance 50,000 Hours L70@ 50°C Materials Silicone

Emission Angle 120° Operating Temperature -20° to +40°C Installation Temperature 5° to +35°C Warranty 3 Year Aqualux Warranty

Product Code	ССТ	Voltage	Watts P/M	Lumens P/M	Extrusion	Cable Entry
AQS-420-Z2A15	RGB + 3000K	24V DC	15W	500lm	AQS-420-ACC-01 1m Aluminium	<u>S01</u>
					AQS-420-ACC-02 2m Aluminium	D01

## AQS-421 / Mono

IP65 Neon Flex



Product Code AQS-421 IP Rating IP65 Working Mode Constant Voltage (PWM) Max Length (Single Power Feed) 5m Max Length (Double Power Feed) 10m

Cut Interval 50mm Bend Direction Horizontally Minimum Bend Diameter 300mm LED Type SMD5050 LED Qty / M 120pcs Lumen Maintenance 50,000 Hours L70@ 50°C Materials Silicone

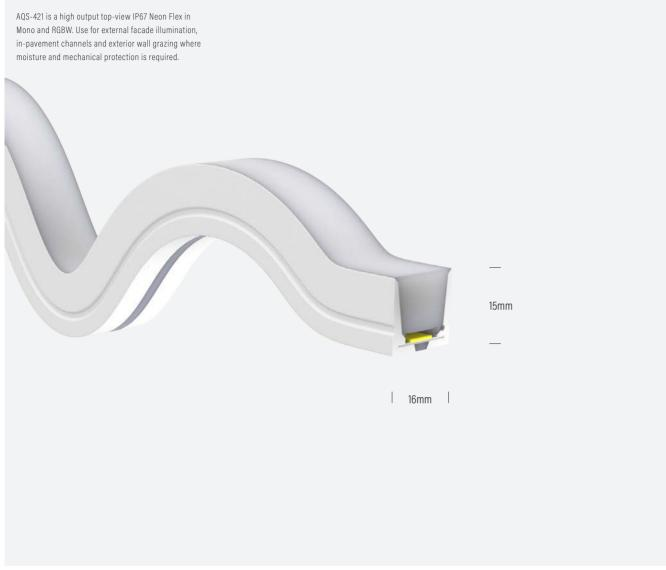
Emission Angle 120° Operating Temperature -20° to +40°C Installation Temperature 5° to +35°C Warranty 3 Year Aqualux Warranty

Product Code	CCT	Voltage	Watts P/M	Lumens P/M	Extrusion	Cable Entry
AQS-421-20A15	2000K	24V DC	15W	600lm	AQS-421-ACC-03	D01
AQS-421-27A15	2700K	24V DC	15W	766lm	2m Aluminium	D03
AQS-421-30A15	3000K	24V DC	15W	748lm	AQS-421-ACC-01 Stainless Steel Clip	B01
AQS-421-40A15	4000K	24V DC	15W	915lm	_	S01
AQS-421-50A15	5000K	24V DC	15W	930lm		



## AQS-421 / RGBW

IP65 Neon Flex



Product Code AQS-421 IP Rating IP65 Working Mode Constant Voltage (PWM) Max Length (Single Power Feed) 5m Max Length (Double Power Feed) 10m

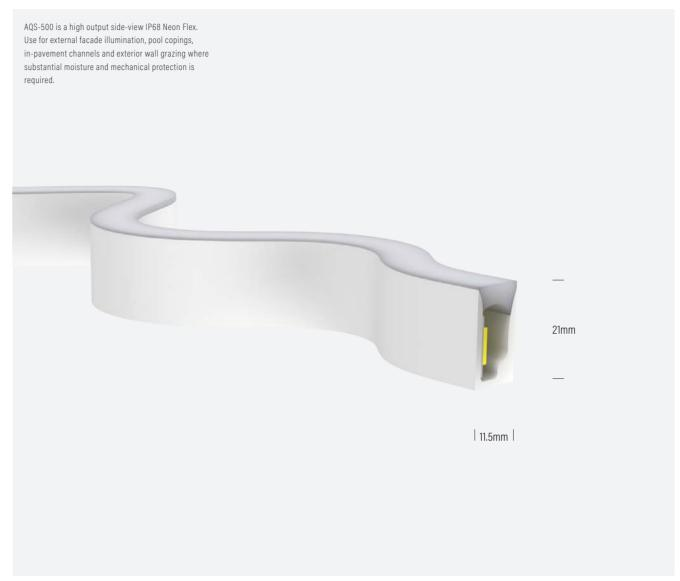
Cut Interval 50mm Bend Direction Horizontally Minimum Bend Diameter 300mm LED Type SMD5050 LED Qty / M 120pcs Lumen Maintenance 50,000 Hours L70@ 50°C Materials Silicone

Emission Angle 120° Operating Temperature -20° to +40°C Installation Temperature 5° to +35°C Warranty 3 Year Aqualux Warranty

Product Code	ССТ	Voltage	Watts P/M	Lumens P/M	Extrusion	Cable Entry
AQS-421-Z2A15	RGB + 3000K	24V DC	15W	337lm	AQS-421-ACC-03 2m Aluminium	D01
						D03
					AQS-421-ACC-01 Stainless Steel Clip	B01

# AQS-500 / Mono

IP68 Neon Flex



Product Code AQS-500 IP Rating IP68 Working Mode Constant Voltage (PWM) Max Length (Single Power Feed) 10m Max Length (Double Power Feed) 20m

Cut Interval 100mm Bend Direction Horizontally Minimum Bend Diameter 80mm LED Type SMD5050 LED Qty / M 60pcs Lumen Maintenance 50,000 Hours L70@ 50°C Materials Eco PVC

Emission Angle 120° Operating Temperature -20° to +40°C Installation Temperature 5° to +35°C Warranty 3 Year Aqualux Warranty

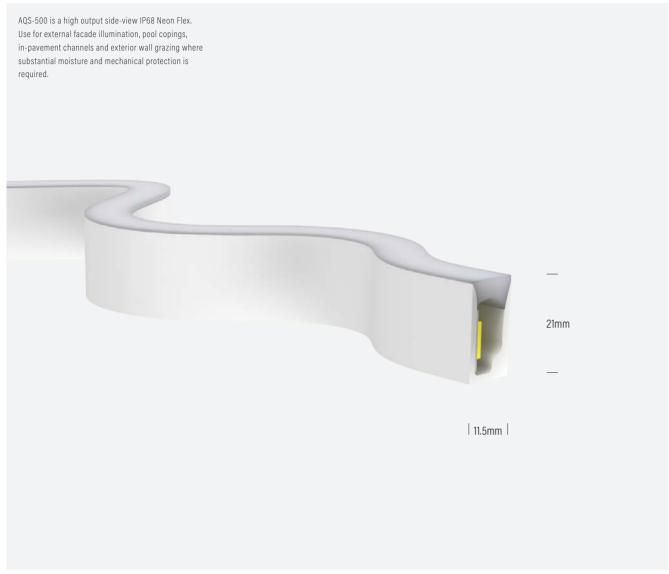
Product Code	ССТ	Voltage	Watts P/M	Lumens P/M	Extrusion	Cable Entry
AQS-500-27A12	2700K	24V DC	12W	150lm	AQS-500-ACC-AL-01	D01SM
AQS-500-30A12	3000K	24V DC	12W	340lm	1m Aluminium	D02SF
AQS-500-40A12	4000K	24V DC	12W	360lm	AQS-500-ACC-AL-02 2m Aluminium	D03SFM
AQS-500-50A12	5000K	24V DC	12W	370lm	_ AQS-500-ACC-AL-04	S01SM
AQS-500-65A12	6500K	24V DC	12W	320lm	1m Polycarbonate	S02SF
					AQS-500-ACC-AL-01-SS 316SS mounting clip	S03SFM
					AQS-500-ACC-01 Aluminium mounting clip	B01SM
						B02SF*
					AQS-500-ACC-AL2-01 1m Aluminium	B03SFM
					AQS-500-ACC-AL3-02 2m Aluminium	
					AQS-500-ACC-AL4-01 Bendable S Channel	





## AQS-500 / RGB

IP6 8 Neon Flex



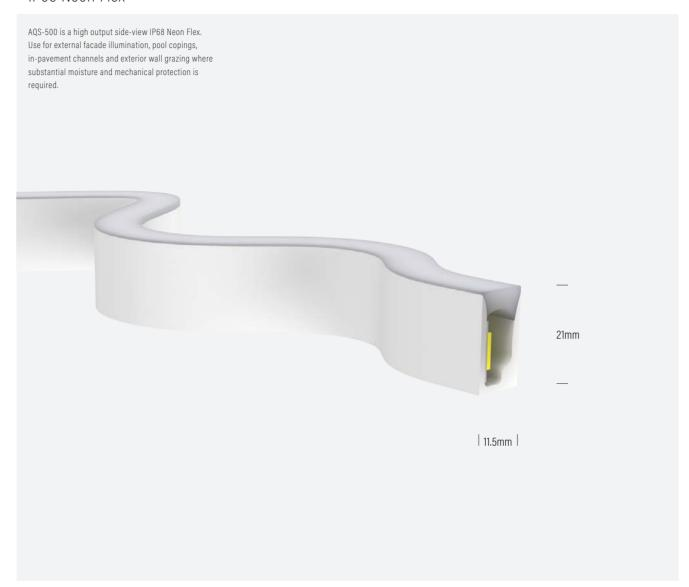
Product Code AQS-500 IP Rating IP68 Working Mode Constant Voltage (PWM) Max Length (Single Power Feed) 10m Max Length (Double Power Feed) 20m Cut Interval 100mm Bend Direction Horizontally Minimum Bend Diameter 80mm LED Type SMD5050 LED Qty / M 60pcs Lumen Maintenance 50,000 Hours L70@ 50°C Materials Eco PVC Emission Angle 120° Operating Temperature -20° to +40°C Installation Temperature 5° to +35°C Warranty 3 Year Aqualux Warranty

Product Code	CCT	Voltage	Watts P/M	Lumens P/M	Extrusion	Cable Entry
AQS-500-Z1A12	RGB	24V DC 12V	12W	TBA	AQS-500-ACC-AL-01 1m Aluminium	D01SM
						D02SF
					AQS-500-ACC-AL-02 2m Aluminium	D03SFM
					AQS-500-ACC-AL-04 1m Polycarbonate AQS-500-ACC-AL-01-SS	S01SM
						S02SF
						S03SFM
					316SS mounting clip	B01SM
					AQS-500-ACC-01 Aluminium mounting clip	B02SF*
					AQS-500-ACC-AL2-01 1m Aluminium	B03SFM
					AQS-500-ACC-AL3-02 2m Aluminium	

## IP68 LM80 3y □ 3s □

## AQS-500 / RGBW

IP68 Neon Flex

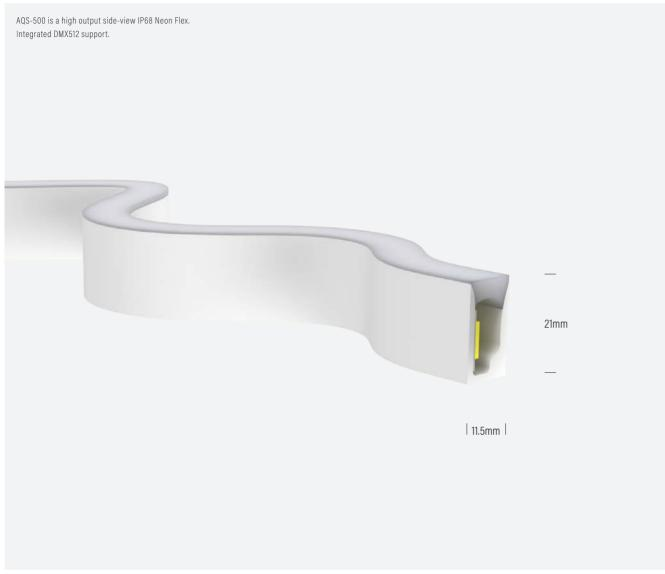


Product Code AQS-500 IP Rating IP68 Working Mode Constant Voltage (PWM) Max Length (Single Power Feed) 8m Max Length (Double Power Feed) 16m
Cut Interval 100mm Bend Direction Horizontally Minimum Bend Diameter 80mm LED Type SMD5050 LED Qty / M 60pcs Lumen Maintenance 50,000 Hours L70@ 50°C Materials Eco PVC
Emission Angle 120° Operating Temperature -20° to +40°C Installation Temperature 5° to +35°C Warranty 3 Year Aqualux Warranty

Product Code	ССТ	Voltage	Watts P/M	Lumens P/M	Extrusion	Cable Entry
AQS-500-Z3A17	RGB + 2700K	24V DC	17W	TBA	AQS-500-ACC-AL-01	D01SM
AQS-500-Z2A17	RGB + 3000K	24V DC	17W	TBA	1m Aluminium	D02SF
AQS-500-Z0A17 (custom)	RGB + 4000K	24V DC	17W	TBA	AQS-500-ACC-AL-02 2m Aluminium	D03SFM
AQS-500-Z4A17	RGB + 6500K	RGB + 6500K 24V DC	17W	TBA	AQS-500-ACC-AL-04 1m Polycarbonate AQS-500-ACC-AL-01-SS 316SS mounting clip	S01SM
						S02SF
						S03SFM
					AQS-500-ACC-01 Aluminium mounting clip	B01SM
						B02SF*
					AQS-500-ACC-AL2-01 1m Aluminium	B03SFM
					AQS-500-ACC-AL3-02 2m Aluminium	

## AQS-500 / DMX

IP68 Neon Flex

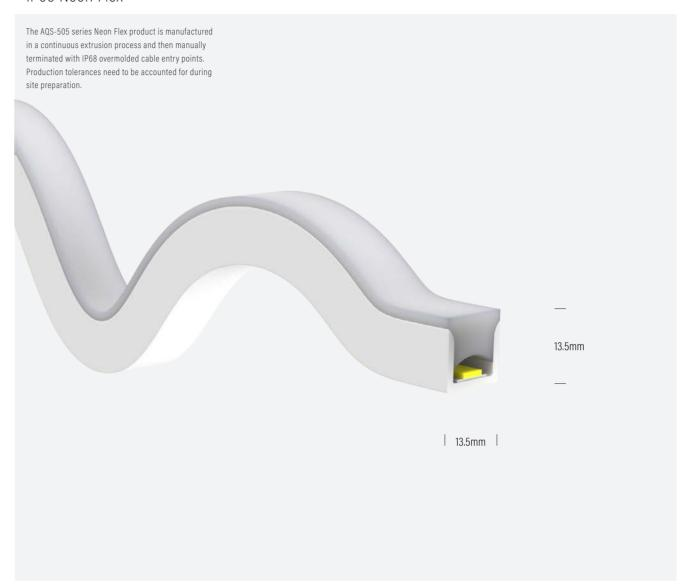


Product Code AQS-500 IP Rating IP68 Working Mode Constant Voltage (DMX512) Max Length (Single Power Feed) 8m Max Length (Double Power Feed) 16m Cut Interval 100mm Bend Direction Horizontally Minimum Bend Diameter 80mm LED Type SMD5050 LED Qty / M 70pcs Lumen Maintenance 50,000 Hours L70@ 50°C Materials Eco PVC Emission Angle 120° Operating Temperature -20° to +40°C Installation Temperature 5° to +35°C Warranty 3 Year Aqualux Warranty

	9		,,	,,		
Product Code	ССТ	Voltage	Watts P/M	Lumens P/M	Extrusion	Cable Entry
AQS-500-Z6A18	RGB + 2700K	24V DC	18W	TBA	AQS-500-ACC-AL-01	D01SM
					1m Aluminium	D02SF*
					AQS-500-ACC-AL-02 2m Aluminium	D03SFM
					AOS-500-ACC-AL-04	S01SM
					1m Polycarbonate	S02SF
					AQS-500-ACC-AL-01-SS	S03SFM
					316SS mounting clip	B01SM
					AQS-500-ACC-01 Aluminium mounting clip	B02SF*
					AQS-500-ACC-AL2-01 1m Aluminium	B03SFM
					AQS-500-ACC-AL3-02 2m Aluminium	

## [P68] [LM80] [3y] [添] [念] [3s] [7] [26V [0C]

# AQS-505 / Mono




Product Code AQS-505 IP Rating IP68 Working Mode Constant Voltage (PWM) Max Length (Single Power Feed) 10m Max Length (Double Power Feed) 20m Cut Interval 83.3mm Bend Direction Vertically Minimum Bend Diameter 80mm LED Type SMD2835 LED Qty / M 144pcs Lumen Maintenance 50,000 Hours L70@ 50°C Materials Eco PVC Emission Angle 120° Operating Temperature -20° to +40°C Installation Temperature 5° to +35°C Warranty 3 Year Aqualux Warranty

Product Code	CCT	Voltage	Watts P/M	Lumens P/M	Extrusion	Cable Entry
AQS-505-RDA10	Red	24V DC	10W	175lm	AQS-505-ACC-AL-01	D01SM
AQS-505-GNA10	Green	24V DC	10W	529lm	1m Aluminium  AQS-505-ACC-AL-02 2m Aluminium	- <u>D02SF</u>
AQS-505-BUA10	Blue	24V DC	10W	72lm		D03SFM
AQS-505-22A10	2200K	24V DC	10W	430lm	AOS-505-ACC-01	S01SM
AQS-505-27A10	2700K	24V DC	10W	435lm	Aluminium Clip	S02SF
AQS-505-30A10	3000K	24V DC	10W	450lm	_	S03SFM
AQS-505-35A10	3500K	24V DC	10W	432lm	_	B01SM
AQS-505-40A10	4000K	24V DC	10W	440lm	_	B02SF*
AQS-505-45A10	4500K	24V DC	10W	445lm	_	B03SFM
AQS-505-50A10	5000K	24V DC	10W	430lm	_	
AQS-505-65A10	6500K	24V DC	10W	442lm		

# AQS-510 / Mono

IP68 Neon Flex



Product Code AQS-510 IP Rating IP68 Working Mode Constant Voltage (PWM) Max Length (Single Power Feed) 10m Max Length (Double Power Feed) 20m

Cut Interval 83.3mm Bend Direction Vertically Minimum Bend Diameter 120mm LED Type SMD3528 LED Qty / M 144pcs Lumen Maintenance 50,000 Hours L70@ 50°C Materials Eco PVC

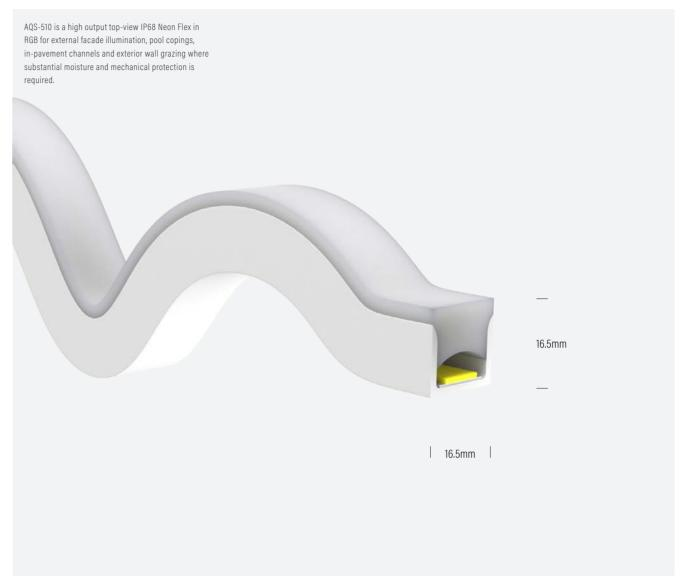
Emission Angle 120° Operating Temperature -20° to +40°C Installation Temperature 5° to +35°C Warranty 3 Year Aqualux Warranty

Product Code	CCT	Voltage	Watts P/M	Lumens P/M	Extrusion	Cable Entry
AQS-510-RDA10	Red	24V DC	10W	109lm	AQS-510-ACC-01	D01SM
AQS-510-GNA10	Green	24V DC	10W	338lm	Aluminium Clip	- D02SF*
AQS-510-BUA10	Blue	24V DC	10W	53lm	AQS-510-ACC-02 Aluminium Clip	D03SFM
AQS-510-AMA10	Amber	24V DC	10W	110lm	_ AOS-510-ACC-AL-01	S01SM
AQS-510-22A10	2200K	24V DC	10W	358lm	1m Aluminium	S02SF
AQS-510-27A10	2700K	24V DC	10W	459lm	AQS-510-ACC-AL-02	S03SFM
AQS-510-30A10	3000K	24V DC	10W	450lm	2m Aluminium	B01SM
AQS-510-35A10	3500K	24V DC	10W	414lm	AQS-510-ACC-AL2-02 2m Aluminium	B02SF*
AQS-510-40A10	4000K	24V DC	10W	460lm	AQS-510-ACC-AL-03	B03SFM
AQS-510-45A10	4500K	24V DC	10W	484lm	1m Polycarbonate	-
AQS-510-50A10	5000K	24V DC	10W	540lm	AQS-510-ACC-01-SS - 316SS Mounting Clip	
AQS-510-65A10	6500K	24V DC	10W	521lm	51000 mounting clip	

## IP68 LM80 3y □ 3s □

## AQS-510 / RGB

IP68 Neon Flex



Product Code AQS-510 IP Rating IP68 Working Mode Constant Voltage (PWM) Max Length (Single Power Feed) 10m Max Length (Double Power Feed) 20m


Cut Interval 83.3mm Bend Direction Vertically Minimum Bend Diameter 120mm LED Type SMD5050 LED Qty / M 72pcs Lumen Maintenance 50,000 Hours L70@ 50°C Materials Eco PVC

Emission Angle 120° Operating Temperature -20° to +40°C Installation Temperature 5° to +35°C Warranty 3 Year Aqualux Warranty

Product Code	CCT	Voltage	Watts P/M	Lumens P/M	Extrusion	Cable Entry
AQS-510-Z1A13	RGB	24V DC	13W	TBA	AQS-510-ACC-01	D01SM
					Aluminium Clip	D02SF*
					AQS-510-ACC-02 Aluminium Clip	D03SFM
					AQS-510-ACC-AL-01 1m Aluminium AQS-510-ACC-AL-02 2m Aluminium	S01SM
						_ S02SF
						S03SFM
					AQS-510-ACC-AL2-02 2m Aluminium	B01SM
						B02SF*
					AQS-510-ACC-AL-03 1m Polycarbonate	B03SFM
					AQS-510-ACC-01-SS 316SS Mounting Clip	

## AQS-510 / RGBW

## IP68 Neon Flex



Product Code AQS-510 IP Rating IP68 Working Mode Constant Voltage (PWM) Max Length (Single Power Feed) 8m Max Length (Double Power Feed) 16m

Cut Interval 100mm Bend Direction Vertically Minimum Bend Diameter 120mm LED Type SMD5050 LED Qty / M 60pcs Lumen Maintenance 50,000 Hours L70@ 50°C Materials Eco PVC

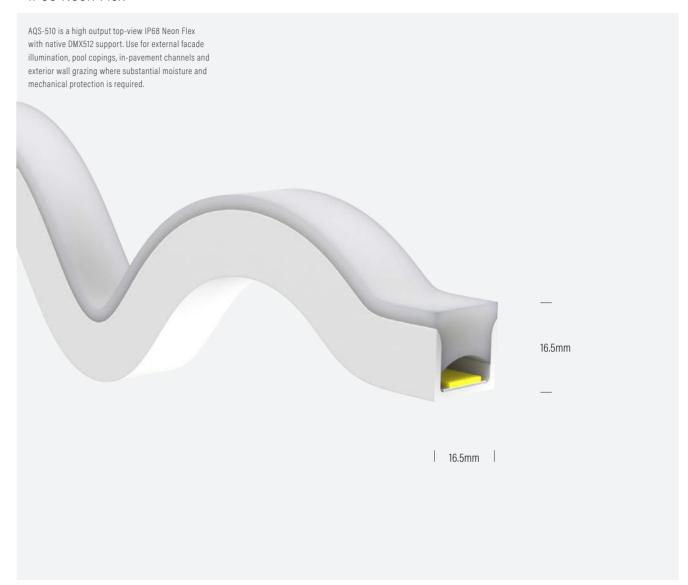
Emission Angle 120° Operating Temperature -20° to +40°C Installation Temperature 5° to +35°C Warranty 3 Year Aqualux Warranty

Product Code	CCT	Voltage	Watts P/M	Lumens P/M	Extrusion	Cable Entry
AQS-510-Z3A17	RGB + 2700K	24V DC	17W	TBA	AQS-510-ACC-01	D01SM
					Aluminium Clip	- D02SF*
					AQS-510-ACC-02 Aluminium Clip	D03SFM
				AOS-510-ACC-AL-01	S01SM	
					1m Aluminium	_ S02SF
					AQS-510-ACC-AL-02 2m Aluminium AQS-510-ACC-AL2-02 2m Aluminium	S03SFM
						B01SM
						B02SF*
					AQS-510-ACC-AL-03 1m Polycarbonate	B03SFM
					AQS-510-ACC-01-SS 316SS Mounting Clip	

## IP68 LM80 3y □ 3s □

## AQS-510 / DMX

IP68 Neon Flex

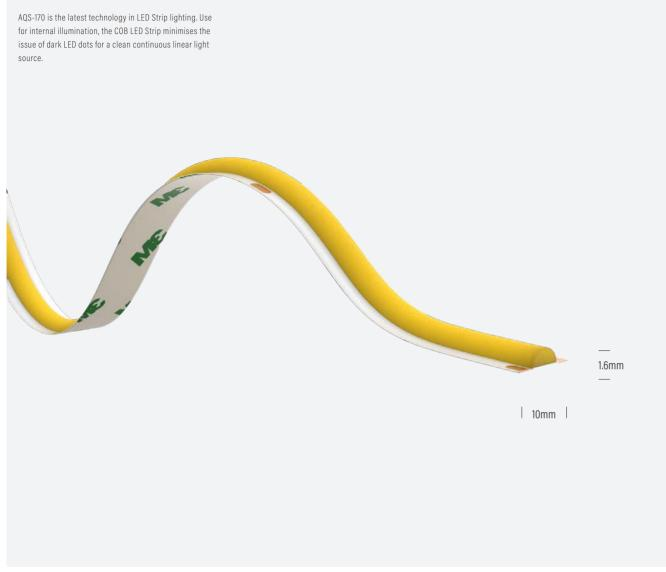


Product Code AQS-510 IP Rating IP68 Working Mode Constant Voltage (PWM) Max Length (Single Power Feed) 8m Max Length (Double Power Feed) 16m Cut Interval 100mm Bend Direction Vertically Minimum Bend Diameter 120mm LED Type SMD5050 LED Qty / M 70pcs Lumen Maintenance 50,000 Hours L70@ 50°C Materials Eco PVC Emission Angle 120° Operating Temperature -20° to +40°C Installation Temperature 5° to +35°C Warranty 3 Year Aqualux Warranty

Product Code	CCT	Voltage	Watts P/M	Lumens P/M	Extrusion	Cable Entry
AQS-510-Z6A18	RGB + 2700K	24V DC	18W	TBA	AQS-510-ACC-01	D01SM
					Aluminium Clip	- D02SF*
					AQS-510-ACC-02 Aluminium Clip	D03SFM
					AQS-510-ACC-AL-01 1m Aluminium AQS-510-ACC-AL-02 2m Aluminium	S01SM
						S02SF
						S03SFM
					AQS-510-ACC-AL2-02 2m Aluminium	B01SM
						B02SF*
					AQS-510-ACC-AL-03 1m Polycarbonate	B03SFM
					AQS-510-ACC-01-SS 316SS Mounting Clip	

# AQS-170 / Mono

IP20 COB Strip

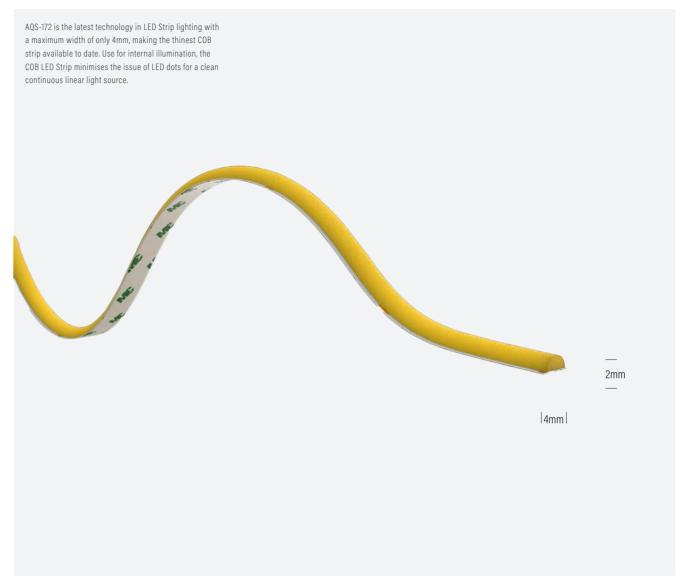


Product Code AQS-170 IP Rating IP20 Working Mode Constant Voltage (PWM) Max Length (Single Power Feed) 5m Max Length (Double Power Feed) 10m Cut Interval 31.25mm Bend Direction Vertically Minimum Bend Diameter 50mm LED Type Sanan COB LED Qty / M 528pcs Lumen Maintenance 50,000 Hours L70@ 50°C Materials 3M Adhesive Backing Emission Angle 180° Operating Temperature -20° to +40°C Installation Temperature 5° to +35°C Warranty 3 Year Aqualux Warranty

Product Code	CCT	Voltage	Watts P/M	Lumens P/M	Extrusion	Cable Entry
AQS-170-27A5  AQS-170-30A5  AQS-170-40A5  AQS-170-50A5  AQS-170-27A10  AQS-170-30A10  AQS-170-40A10  AQS-170-50A10  AQS-170-20A15  AQS-170-27A15  AQS-170-30A15  AQS-170-40A15  AQS-170-40A15  AQS-170-50A15	2700K 3000K 4000K 5000K 2700K 3000K 4000K 5000K 2000K 2700K 3000K 4000K 5000K	24V DC	5W 5W 5W 10W 10W 10W 10W 15W 15W 15W	482lm 519lm 575lm 600lm 957lm 1029lm 1138lm 1200lm 1200lm 1418lm 1527lm 1690lm	AQS-170-ACC-04 1m Aluminium AQS-170-ACC-05 2m Aluminium	AQS-170-ACC-01 Fast Connectors  AQS-170-ACC-02 Fast Connect - PCB to 15cm bare wire  AQS-170-ACC-03 Interconnet - PCB to 15cm wire to PCB

## [F20] [LM80] [3y] [添] [念] [3s] [7] [28V [8C]

# AQS-172 / Mono




Product Code AQS-172 IP Rating IP20 Working Mode Constant Voltage (PWM) Max Length (Single Power Feed) 5m Max Length (Double Power Feed) 10m Cut Interval 31.25mm Bend Direction Vertically Minimum Bend Diameter 50mm LED Type Sanan COB LED Qty / M 360pcs Lumen Maintenance 50,000 Hours L70@ 50°C Materials 3M Adhesive Backing Emission Angle 180° Operating Temperature -20° to +40°C Installation Temperature 5° to +35°C Warranty 3 Year Aqualux Warranty

Product Code	CCT	Voltage	Watts P/M	Lumens P/M	Extrusion	Cable Entry
AQS-172-20A05	2000K	24V DC	5W	400lm	AQS-172-ACC-01 (2m)	AQS-170-ACC-01
AQS-172-27A05	2700K	24V DC	5W	507lm	Aluminium	AQS-170-ACC-02
AQS-172-30A05	3000K	24V DC	5W	520lm		AQS-170-ACC-03
AQS-172-40A05	4000K	24V DC	5W	565lm		
AQS-172-65A05	6500K	24V DC	5W	580lm		




# AQS-173 / Mono



Product Code AQS-173 IP Rating IP20 Working Mode Constant Voltage (PWM) Max Length (Single Power Feed) 5m Max Length (Double Power Feed) 10m Cut Interval 27.78mm Bend Direction Vertically Minimum Bend Diameter 50mm LED Type Sanan COB LED Qty / M 576pcs Lumen Maintenance 50,000 Hours L70@ 50°C Materials 3M Adhesive Backing Emission Angle 180° Operating Temperature -20° to +40°C Installation Temperature 5° to +35°C Warranty 5 Year Aqualux Warranty

Product Code	CCT	Voltage	Watts P/M	Lumens P/M	Extrusion	Cable Entry
AQS-173-20A20 AQS-173-27A20 AQS-173-30A20 AQS-173-40A20	2000K 2700K 3000K 4000K	24V DC 24V DC 24V DC 24V DC	20W 20W 20W 20W	1140lm 1420lm 1633lm 1740lm	AQS-100-AL-001-2.5M-BK Aluminium Profile  AQS-100-AL-001-2.5M-SC Aluminium Profile  AQS-100-AL-001-2.5M-WH Aluminium Profile  AQS-100-AL-02-1M Aluminium Profile  AQS-100-AL-02-2M Aluminium Profile  AQS-100-AL-02-2.5M Aluminium Profile	2-wire tails to length

# AQS-173 / RGBW IP20 COB Strip



Product Code AQS-173 IP Rating IP20 Working Mode Constant Voltage (PWM) Max Length (Single Power Feed) 5m Max Length (Double Power Feed) 10m Cut Interval 50mm Bend Direction Vertically Minimum Bend Diameter 50mm LED Type Sanan COB LED Qty / M 560pcs Lumen Maintenance 50,000 Hours L70@ 50°C Materials 3M Adhesive Backing Emission Angle 180° Operating Temperature -20° to +40°C Installation Temperature 5° to +35°C Warranty 5 Year Aqualux Warranty

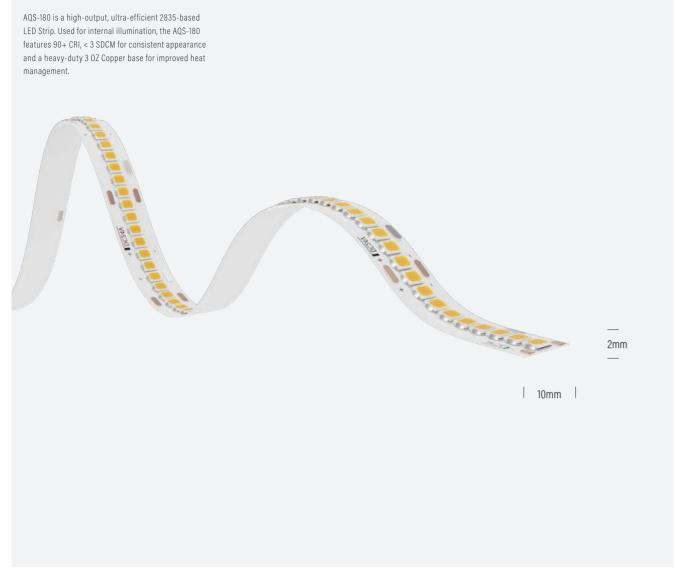
Product Code	CCT	Voltage	Watts P/M	Lumens P/M	Extrusion	Cable Entry
AQS-173-Z2A16	RGB + 3000K		16W	465lm - 630lm	AQS-100-AL-001-2.5M-BK Aluminium Profile	2-wire tails to length
					AQS-100-AL-001-2.5M-SC Aluminium Profile	
					AQS-100-AL-001-2.5M-WH Aluminium Profile	
					AQS-100-AL-02-1M Aluminium Profile	
					AQS-100-AL-02-2M Aluminium Profile	
					AQS-100-AL-02-2.5M Aluminium Profile	





## AQS-180 / Ultra

High Powered COB Strip



Product Code AQS-180 IP Rating IP20 Working Mode Constant Voltage (PWM / DMX) Max Length (Single Power Feed) 5m Max Length (Double Power Feed) 10m Cut Interval 29.4mm Bend Direction Vertically Minimum Bend Diameter 50mm LED Type COB LED Qty / M 272pcs Lumen Maintenance 50,000 Hours L70@ 50°C Materials 3M Adhesive Backing Emission Angle 180° Operating Temperature -20° to +40°C Installation Temperature 5° to +35°C Warranty 5 Year Aqualux Warranty (Must be mounted in Aluminium Extrusion)

Product Code	ССТ	Voltage	Watts P/M	Lumens P/M	Extrusion	Cable Entry
AQS-180-20A20	2000K	24V DC	<u>2</u> 0W	1140lm	AQS-100-AL-001-2.5M-BK	2-wire tails to length
AQS-180-27A20	2700K	24V DC	20W	1420lm	Aluminium Profile	
AQS-180-30A20	3000K	24V DC	20W	1633lm	AQS-100-AL-001-2.5M-SC Aluminium Profile	
AQS-180-40A20	4000K	24V DC	20W	1740lm	AQS-100-AL-001-2.5M-WH Aluminium Profile	
					AQS-100-AL-02-1M Aluminium Profile	
					AQS-100-AL-02-2M Aluminium Profile	
					AQS-100-AL-02-2.5M Aluminium Profile	

# AQS-170 / Box Kits

Complete 5m Kit

KIT CONTENTS
5m x 24V DC 3000K COB Strip
1 x 24V DC 30W Power Supply
2 x Fast Connectors and 15cm Tails
(No Soldering Required)



Product Code AQS-170 IP Rating IP20 Working Mode Constant Voltage (PWM) Max Length (Single Power Feed) 5m Cut Interval 31.25mm Cut Interval 31.25mm Bend Direction Vertically Minimum Bend Diameter 50mm LED Type Sanan COB LED Qty / M 528pcs Lumen Maintenance 50,000 Hours L70@ 50°C Materials 3M Adhesive Backing Emission Angle 180° Operating Temperature -20° to +40°C Installation Temperature 5° to +35°C Warranty 3 Year Aqualux Warranty

Product Code	ССТ	Voltage	Watts P/M	Lumens P/M	Extrusion	Cable Entry
AQS-170-30A5-B-5M	3000K	24V DC	5W	375lm	AQS-170-ACC-04	AQS-170-ACC-01
AQS-170-40A5-B-5M	4000K	24V DC	5W	405lm	1m Aluminium	Fast Connectors
AQS-170-65A5-B-5M	6500K	24V DC	5W	411lm	AQS-170-ACC-05 2m Aluminium	AQS-170-ACC-02 Fast Connect - PCB to 15cm bare wire
						AQS-170-ACC-03 Interconnet - PCB to 15cm wire to PCB

|P20 LM80 | 5y | 🛣 🔊 | 3s | 🕡 | 24V | 0C



# AQS-172 / Box Kit

KIT CONTENTS 5m x 24V DC 3000K COB Strip 1 x 24V DC 30W Power Supply 2 x 15cm Tails (Soldering Required)



Product Code AQS-172 IP Rating IP20 Working Mode Constant Voltage (PWM) Max Length (Single Power Feed) 5m Cut Interval 31.25mm Bend Direction Vertically Minimum Bend Diameter 50mm LED Type Sanan COB LED Qty / M 360pcs Lumen Maintenance 50,000 Hours L70@ 50°C Materials 3M Adhesive Backing Emission Angle 180° Operating Temperature -20° to +40°C Installation Temperature 5° to +35°C Warranty 3 Year Aqualux Warranty

Product Code	CCT	Voltage	Watts P/M	Lumens P/M	Extrusion	Cable Entry
AQS-172-30A05-B-5M	3000K	24V DC	5W	507lm	AQS-172-ACC-01 (2m)	AQS-170-ACC-01
AQS-172-40A05-B-5M	4000K	24V DC	5W	520lm	Aluminium	AQS-170-ACC-02
AQS-172-65A05-B-5M	6500K	24V DC	5W	565lm	_	AQS-170-ACC-03
				580lm		





### **AQS Mounting Extrusions**

A range of Neon Flex extrusion and mounting clips in Polycarbonate, Aluminium and Stainless Steel.



















AQS-510-ACC-02

19.75mm H x 20.5mm W x 2m I

AQS-500-ACC-01



AQS-500-ACC-AL3-02

21.5mm H x 13.5mm W x 2m L



AQS-510-ACC-AL2-02

21.75mm H x21mm W x 2m I

AQS-505-ACC-01

16.85mm H x 15.3mm W

Aluminium Clip



AQS-505-ACC-AL-02

17mm H x 15mm W x 2m L

AQS-100-AL-001-2.5M 8mm H x 17.1mm W x 2m or 2.5m L

AQS-100-AL-02-2.5M 9mm H x 17.3mm W x 2m or 2.5m J

AQS-EXT-003-250-A1 16mm H x 16mm W x 2m I

AQS-170-ACC-04 4mm H x 18mm W x 2m I

AQS-172-ACC-02 9mm H x 7.6mm W x 2m I

























AQS-400-ACC-01 Polycarbonate clip 8.75mm H x 13.2mm W

AQS-400-ACC-04 Polycarbonate 8.25mm H x 13.51mm W x 2m L

AQS-401-ACC-02 12.85mm H x 12.4mm W x 2m L

AQS-401-ACC-03 Aluminium Clip 7.55mm H x 11.5mm W

AQS-402-ACC-02 Bendable S Channel 11mm H x 8mm W x 2m L



AQS-500-ACC-AL-01-SS

316SS mounting clip

AQS-510-ACC-01

Aluminium Clip 19.6mm H x 20.4mm W

3mm H x 14.5mm W

AQS-EXT-005 Aluminium / Black / White 35mm H x 35mm W x 2m L

AQS-EXT-006 Aluminium / Silver / Black / White 20mm H x 20mm W x 2m L

AQS-EXT-007 Aluminium / Silver / Black / White 12mm H x 16mm W x 2m L

AQS-EXT-008 Aluminium / Silver / Black / White

11mm H x 27.06mm W x 2m L











AQS-EXT-009

Aluminium / Silver / Black / White

26.1mm H x 21.3mm W x 2m L



AQS-EXT-010

Aluminium / Silver / Black / White

12mm H x 12.8mm W x 2m L



AQS-EXT-011

14mm H x 53.1mm W x 2m L



AQS-EXT-012

26mm H x 46mm W x 2m L



96mm H x 18.5mm W x 2m L

AQS-402-ACC-03 Aluminium Clip 13mm H x 7.5mm W



AQS-410-ACC-01 9.1mm H x 15.5mm W

AQS-410-ACC-04 9.1mm H x 15.5mm W x 2m L

AQS-420-ACC-02 Stainless Steel Clip 14.6mm H x 12.85mm W











AQS-EXT-014 Aluminium / White 18.5mm H x 43.9mm W x 2m L

AQS-EXT-015 Aluminium / White 13mm H x 61.7mm W x 2m L



AQS-420-ACC-03

24.4mm H x 157.1mm W x 2m L



AQS-421-ACC-01



AQS-421-ACC-03

17.6mm H x 20.5mm W x 2m L

AQS-500-ACC-AL4-01

Bendable S Channel 27mm H x 16.5mm W



AQS-500-ACC-AL-02 Aluminium 24.4mm H x 15.1mm W x 2m L

### **Neon Flex and Strip Lighting lengths**

When measuring Neon Flex and Strip Lighting lengths for your project, don't forget to consider the requirements necessary for an accurate cut.

### **Cut intervals**

Neon Flex and Strip Lighting have fixed cut intervals, these cut intervals determine the overall length, each product has its own cut interval length.

### **Tolerances**

Remember to allow for manufacturing tolerances when designing your strip lighting solution. These are mentioned in the datasheet.

### **Power supply**

Single and double-ended power supplies need to be considered. Each product will have a maximum singleend run length before a double-end power supply is needed. There is a maximum double-end power supply run length before a new circuit is required.

### **Extrusions**

Extrusions are made to fit specific products using clips and channels in Stainless Steel, Polycarbonate, or Aluminium. Most common lengths are straight, although some products offer bendable options.

### Cable entry

All products have a cable entry point. Some products have only one option, while other products offer side, bottom, or direct cable entry points.

### Gaps and endcaps

Physical allowances need to be made when using products with endcaps and cable entry points.

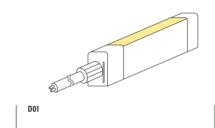
Check how long the endcap and cable entry is, they usually do not fit into the extrusion. The type of cable entry (side, bottom, or direct) will determine how much of an allowance is necessary for safe use.

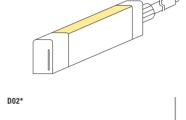
Minimal tolerances need to be met. Before creating a run-length using multiple lengths, including the placement of cable entry points to power supplies.

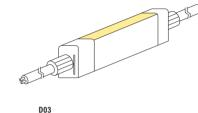
## Cable Entry Options

Not all cable entry options are available on every product.

#### Direct Cable Entry

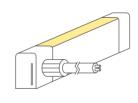


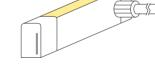


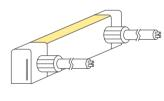


\*for use in DMX / SPI signal flow directions.

#### Side Cable Entry

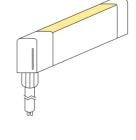


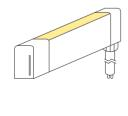


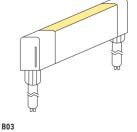


S03

### Bottom Cable Entry







\*for use in DMX / SPI signal flow directions.



The AQL-600 series is a minimalist up, down or up/down wall light made from Cast Aluminium and Powder Coated for durability.

The simple design and output are perfect for illuminating columns and entry areas.

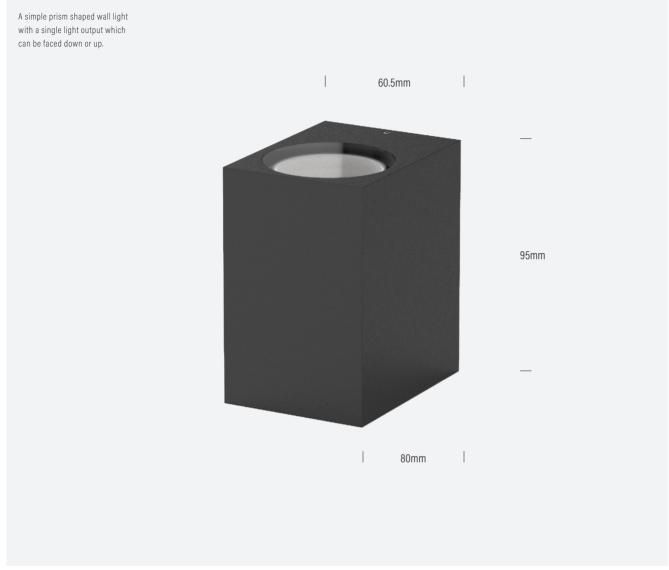








# AQL-600 Prism Wall Downlight

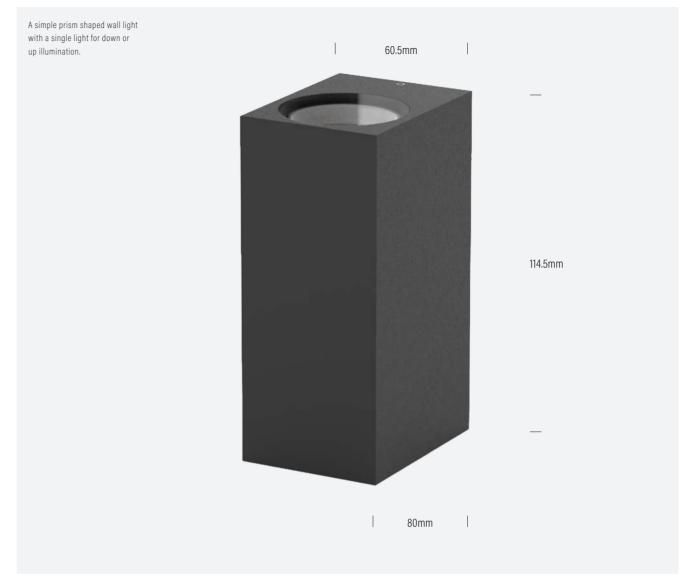


Product Code AQL-600 Product Family AQL-600 Series Function Prism Wall Downlight Construction Cast Aluminium + Powder Coat Electrical 24V DC Dimming: 10V PWM / 240V Dimming: No IP Rating IP54 Warranty 3 Year Aqualux Warranty



## AQL-601

## Prism Wall Up / Down Light



Product Code AQL-601 Product Family AQL-600 Series Function Prism Wall Up / Down Light Construction Cast Aluminium + Powder Coat Electrical 24V DC Dimming: 10V PWM / 240V Dimming: No IP Rating IP54 Warranty 3 Year Aqualux Warranty

Finish	Control Gear	Light Source	Optical	Cable
Silver Reign PC	24V DC	14W / 1230lm / 3000K	Flood (70°)	Terminal Block
Matt Black PC (Stocked)	<ul><li>Dimming: 10V PWM</li><li>240V</li></ul>	_		
Medium Bronze PC	240V Dimming: No			
Venerable Silver PC	_			
Matt White PC				





## AQL-602

## Square Wall Downlight

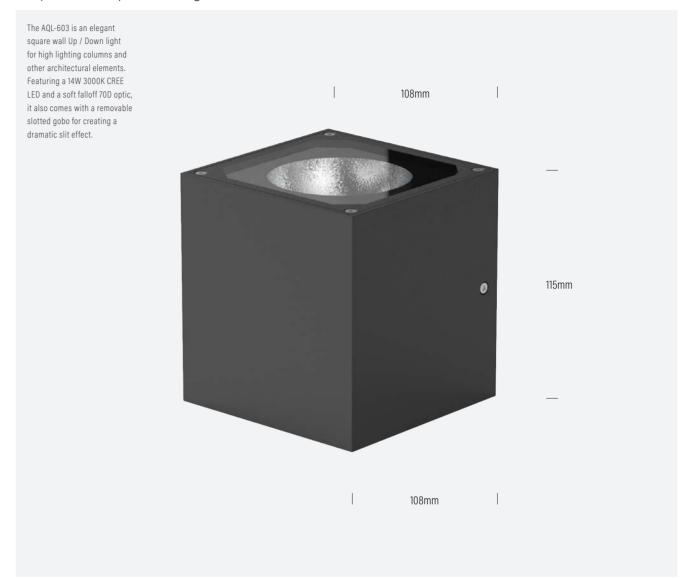
The AQL-602 is an elegant square wall light for high lighting columns and other architectural elements. Featuring a 7W 3000K CREE LED and a soft falloff 70D optic, it 108mm also comes with a removable slotted gobo for creating a dramatic slit effect 115mm 108mm

Product Code AQL-602 Product Family AQL-600 Series Function Prism Wall Downlight Construction Cast Aluminium + Powder Coat Electrical 24V DC Dimming: 10V PWM / 240V Dimming: No IP Rating IP54 Warranty 3 Year Aqualux Warranty

Finish	Control Gear	Light Source	Optical	Cable
Matt Black PC  Matt White PC	24V DC Dimming: 10V PWM 240V Dimming: No	7W / 615lm / 3000K	Flood (70°)	Terminal Block

## AQL-603

## Square Wall Up / Down Light



Product Code AQL-603 Product Family AQL-600 Series Function Square Wall Up / Down Light Construction Cast Aluminium + Powder Coat Electrical 24V DC Dimming: 10V PWM / 240V Dimming: No IP Rating IP54 Warranty 3 Year Aqualux Warranty

Finish	Control Gear	Light Source	Optical	Cable
Matt Black PC Matt White PC	24V DC Dimming: 10V PWM 240V Dimming: No	14W / 1230lm / 3000K	Flood (70°)	Terminal Block





 $\overline{78}$ 



When high output is essential our AQL-900 series delivers the power to light up car parks, tennis courts and more.

With a large range of options including wireless connectivity and sensors, the AQL-900 series has the power for all conditions.













AQL-931-F100

AQL-931-F200

AQL-931-F300

AQL-931-F400

AQL-931-F500

AQL-931-F600





AQL-931-F1000





AQL-933-F050



AQL-933-F100






AQL-931-F800





AQL-933-F240 AQL-933-F320

# AQL-931 High Power LED



Product Code AQL-931 Product Family AQL-900 Series Function High Power LED Construction Cast Aluminium + Black Powder Coat Electrical 110-277V AC (Custom Driver Options Available) IP Rating IP65 Warranty 5 Year Aqualux Warranty Note Dimensions sizes and power outputs change per variant. Check datasheets from the Aqualux website

Product Code	Watts	Light Source	Optical	Lumens
AQL-931-F100	100W	3000K	15°	13000
AQL-931-F200	200W	4000K	30°	25000
AQL-931-F3100	300W	5700K	45°	39000
AQL-931-F400	400W	6500K	60°	52000
AQL-931-F500	500W		90°	65000
AQL-931-F600	600W		45*85*	78000
AQL-931-F800	800W			104000
AQL-931-F1000	1000W			130000

















# AQL-933 High Powered LED



 $\textbf{Product Code} \ \textbf{AQL-933 Product Family} \ \textbf{AQL-900 Series Function} \ \textbf{High Power LED Construction Cast Aluminium} + \textbf{Black Powder Coat}$ Electrical AC100-277V, 47-63Hz Power Efficiency +90% Lumen Efficiency 170lm/W IP Rating IP66 Warranty 5 Year Aqualux Warranty Note Dimensions sizes and power outputs change per variant. Check datasheets from the Aqualux website

Product Code	Watts	Light Source	Optical	Lumens
AQL-933-F050	50W	3000K	30°	8500
AQL-933-F100	100W	4000K	60°	17000
AQL-933-F150	1500W	5700K	90°	25500
AQL-933-F200	200W	6500K	Type 2M	34000
AQL-933-F240	240W		Type 3M	40800
AQL-933-F320	320W		Type 4M	54400
















Commercial-grade festoons and fairy lights in kits or cut to specific lengths are perfect to brighten your outdoor areas for residential or commercial projects.

Festoon comes in a range of spacings and globe options including CCT and size variants.









AQF-FL-GWW-5M



AQF-FL-GWW-20M

# AQF-Festoon

Commercial grade festoon lighting



Product Code AQF-C Product Family String Lighting Function Commercial grade festoon lighting Construction PVC Rubber and Polycarbonate Lens Electrical 24V AC or DC Cable Twin Core 1.5mm square cable IP Rating IP65 Warranty 3 Year Aqualux Warranty Note Runs over 3m require catenary support wire

Product Code	Lamp Spacing	Voltage	Watts Per/Meter	Lumens Per/Meter
AQF-C-025B	25cm	24V AC or DC	Lamp Dependant	Lamp Dependant
AQF-C-050B	50cm	_		
A0E-C-100B	100cm			

# AQF-Fairy Lights Commercial grade fairy lighting




**Product Code** AQF-FL **Product Family** String Lighting **Function** Commercial grade fairy lighting **Construction** PVC Rubber and Polycarbonate Lens Electrical 24V DC Cable 3\*0.3mm Round Cable IP Rating IP65 Warranty 3 Year Aqualux Warranty

Product Code	ССТ	Voltag	e Watts Per/Me	ter LEDs Per/Meter
AQF-GWW-5M	2200K	24V DC	2.16W	48
AQF-GWW-10M	2200K	24V DC	4.32W	96
AQF-GWW-20M	2200K	24V DC	8.64W	192
Product Code			Description	
AQF-FL-C12	Fairy Lights Cirlce Connector	12-Way		
AQF-FL-L12	Linear Connector			
AQF-FL-EXT-5W	Fairy Lights 5m Extension			







In a range of voltages and wattages, our Aquatran AC and DC power supply options are well-known throughout the electrical industry for their durability and reliability.

Control gear is a fast-changing industry segment, we're always staying up-to-date with the latest technology and trends. Contact us to get the right system to work for you.

Our AGL MR16 globes are designed specifically for outdoor lighting applications and are well known for their long-term performance and reliability. The range is expanding with new models and variations added regularly.







AQD Power Supply



AGL-250





AQF-G-001 AQF-G-002



AQF-G-003



AQF-G-004



AQF-G-005



AGL-550

AQD-400-WIFI 106



AQD-400-T3-CV



AQD-400-T4-RGBW



AQD-400-LT912-OLED



AQD-400-LT916-OLED



AQD-400-LT924-OLED AQD-400-LT932-OLED



## AQO-AC Power

Commercial grade transformer



Product Code AQO Product Family Power & Globes Function Commercial grade transformer Construction Epoxy filled PVC Electrical 12~24V AC Cable 1.8m Flex & Plug IP Rating IP67 Warranty 10 Year Aqualux Warranty

Product Code	Voltage	Watts
AQ012-020	12 ~ 24V AC Only	20W
AQ012-050	12 ~ 24V AC Only	50W
AQ012-100	12 ~ 24V AC Only	100W
AQ012-200	12 ~ 24V AC Only	200W
AQ024-050	24V AC	50W
AQ024-100	24V AC	100W
A0024-200	24V AC	200W

# AQD-DC Power Commercial grade transformer



Product Code AQD Product Family Power & Globes Function Commercial grade transformer Construction Epoxy filled Extruded Aluminium Electrical 24V DC Cable 1.2M Flex & Plug IP Rating IP67 Warranty 5 Year Aqualux Warranty

Product Code	Voltage	Watts	Current
AQD24-040	24V DC	40W	1.67A
AQD24-100	24V DC	100W	4.17A
AQD24-240	24V DC	240W	10A





## AGL-250 / 4W

MR16 LED Globe

The AGL-250 series of 4W LED drop-in lamps are the ideal landscape lighting globe.
Delivering around 250Im and operating from 12V - 24V AC/DC, it will compensate for voltage drop across a cable run allow smaller gauge cable to be used, resulting in lower costs and installation headaches.



Product Code AGL-250 Product Family Power & Globes CCT 3000K / 5700K / Red / Green / Blue / Amber Input Voltage 12-24V AC / DC Optical Beam 38° FWHM Luminous Flux 250lm (3000K) Power 4W MR16 Dimming Non Dimming Warranty 3 Year Aqualux Warranty

Product Code	ССТ	Voltage	Watts Per/Meter	Beam Angles
AGL-250-30X38	3000K	12 ~ 24V AC / DC	4W	<u>10° - 3000K</u>
AGL-250-55X38	5500K			38° - 3000K / 5700K
AGL-250-RDX38	Red			38° - R / G / B / A
AGL-250-BUX38	Blue			60° - 3000K
AGL-250-GNX38	Green			
AGL-250-AMX38	Amber			
AGL-250-30G38	3000K			
AGL-250-55G38	5500K			
AGL-250-30X10	3000K			
AGL-250-30X60	3000K			

## AGL-550 / 6W

MR16 LED Globe

The AGL-550 series of 6W LED drop-in lamps are for more demanding applications.

Delivering around 550Im and operating from 12V - 24V AC/DC, the AGL-550 series combined with the AGL-250 4W globes give you complete lighting design freedom.



Product Code AGL-550 Product Family Power & Globes CCT 3000K Input Voltage 12–24V AC / DC Optical Beam 36° FWHM / 60° FWHM Luminous Flux 550lm (36°) Power 6W MR16 Dimming Non Dimming Warranty 3 Year Aqualux Warranty

Product Code	ССТ	Voltage	Watts Per/Meter	Beam Angles
AGL-550-30X36	3000K	12 ~ 24V AC / DC	6W	38° - 3000K
AGL-550-30X60	3000K			60° - 3000K





# AQF-G-001 E27 Festoon LED Globe



 $\textbf{Product Code} \ \texttt{AQF-G} \ \textbf{Product Family} \ \texttt{Power} \ \& \ \texttt{Globes} \ \textbf{CCT} \ \texttt{2500K} \ \textbf{Input Voltage} \ \texttt{24V} \ \texttt{AC} \ / \ \texttt{DC}$ Lumen Output 43lm Mounting E27 Power 0.5W AC / 0.3W DC Dimming Yes Warranty 3 Year Aqualux Warranty Note IP44 Globe only / IP65 when installed in AQF-C-XXX

Product Code	ССТ	Voltage	Watts Per/Meter	Lumens
AQF-G-001	2500K	24V AC / DC	0.5W AC / 0.3W DC	43lm

# AQF-G-002 E27 Festoon LED Globe



 $\textbf{Product Code} \ \mathsf{AQF-G} \ \textbf{Product Family} \ \mathsf{Power} \ \& \ \mathsf{Globes} \ \textbf{CCT} \ \mathsf{2000K} \ \textbf{Input Voltage} \ \mathsf{24V} \ \mathsf{AC} \ / \ \mathsf{DC}$ Lumen Output 40lm Mounting E27 Power 0.5W AC / 0.3W DC Dimming Yes Warranty 3 Year Aqualux Warranty Note IP44 Globe only / IP65 when installed in AQF-C-XXX

Product Code	CCT	Voltage	Watts Per/Meter	Lumens
AQF-G-002	2000K	24V AC / DC	0.5W AC / 0.3W DC	40lm

Зу



# AQF-G-003 E27 Festoon Filament Globe



 $\textbf{Product Code} \ \mathsf{AQF-G} \ \textbf{Product Family} \ \mathsf{Power} \ \& \ \mathsf{Globes} \ \textbf{CCT} \ \mathsf{2200K} \ / \ \mathsf{2700K} \ \textbf{Input Voltage} \ \mathsf{24V} \ \mathsf{AC} \ / \ \mathsf{DC}$ Lumen Output 80 / 91lm Mounting E27 Power 1.5W AC / 0.3W DC Dimming Yes CRI+90 Warranty 3 Year Aqualux Warranty Note IP44 Globe only / IP65 when installed in AQF-C-XXX

Product Code	CCT	Voltage	Watts Per/Meter	Lumens
AQF-G-003	2200K	24V AC / DC	1.5W AC / 0.5W DC	82lm
	2700K	24V AC / DC	1.5W AC / 0.5W DC	91lm

# AQF-G-004 E27 Festoon Filament Globe



 $\textbf{Product Code} \ \mathsf{AQF-G} \ \textbf{Product Family} \ \mathsf{Power} \ \& \ \mathsf{Globes} \ \textbf{CCT} \ \mathsf{2200K} \ / \ \mathsf{2700K} \ \textbf{Input Voltage} \ \mathsf{24V} \ \mathsf{AC} \ / \ \mathsf{DC}$ Lumen Output 166 / 191lm Mounting E27 Power 3W AC / 0.3W DC Dimming Yes CRI+90 Warranty 3 Year Aqualux Warranty Note IP44 Globe only / IP65 when installed in AQF-C-XXX

Product Code	CCT	Voltage	Watts Per/Meter	Lumens
AQF-G-004	2200K	24V AC / DC	3W AC / 0.7W DC	166lm
	2700K		3W AC / 0.7W DC	191lm

Зу

Зу

# AQF-G-005 E27 Festoon Filament Globe



 $\textbf{Product Code} \ \mathsf{AQF-G} \ \textbf{Product Family} \ \mathsf{Power} \ \& \ \mathsf{Globes} \ \textbf{CCT} \ \mathsf{2200K} \ / \ \mathsf{2700K} \ \textbf{Input Voltage} \ \mathsf{24V} \ \mathsf{AC} \ / \ \mathsf{DC}$ Lumen Output 75 / 104lm Mounting E27 Power 2W AC / 0.3W DC Dimming Yes CRI+90 Warranty 3 Year Aqualux Warranty Note IP44 Globe only / IP65 when installed in AQF-C-XXX

Product Code	ССТ	Voltage	Watts Per/Meter	Lumens
AQF-G-005	2200K	24V AC / DC	2W AC / 0.6W DC	75lm
	2700K		2W AC / 0.6W DC	104lm

# AQD-400-Wifi 106



Product Code AQD-400-Wifi 106 Product Family Power & Globes Output Signal PW-CV Protocol 2.4GHz Wifi, 80211b/g/n Dimming Range 0-100% Control Distance Max 100m (line of sight) Cable 2.5mm² Warranty 5 Year Aqualux Warranty

Product Code	Input Voltage	Output Voltage	Channels	Output Control
AQD-400-Wifi 106	12V or 24V DC	192W / 384W	4	Dimming, Ct, RGB, RGBW





# AQD-400-T3-CV



Product Code AQD-400-T3-CV Product Family Power & Globes Modes Single Colour / CCT Tuning / Dimming Remote T1/T2/2M/T3/T3M/T3X Range 30m (Location dependant) Power 5V / 12V / 24V Warranty 2 Year Aqualux Warranty

Product Code	Frquency	Voltage	Watts	Load
AQD-400-T3-CV	2.4GHz	12 ~ 24V DC	90W / 216W / 432W	3CH x 6A - 18A Total

## AQD-400-T4-RGBW



Product Code AQD-400-T4-RGBW Product Family Power & Globes Modes Single Colour / Colour Changing Programs / Custom Receiver AQD-400-T4-CV Range 30m (Location dependant) Power 5V / 12V / 24V Warranty 2 Year Aqualux Warranty

Product Code	Frquency	Voltage	Watts	Load
AQD-400-T4-RGBW	2.4GHz	12 ~ 24V DC	240W / 480W	43CH x 5A - 20A Total

2у

2у

# AQD-400-LT912-OLED Control Gear



 $\textbf{Product Code} \ \textbf{AQD-400-LT912-0LED} \ \textbf{Product Family} \ \textbf{Power} \ \& \ \textbf{Globes} \ \textbf{Modes} \ \textbf{Dimming} \ \textbf{/} \ \textbf{CT} \ \textbf{/} \ \textbf{RGB} \ \textbf{Photoelectronic Isolation} \ \textbf{Yes}$ DMX Interface 5-pin XLR, RJ45, Green Terminal Grey Level 8 Bit (256 Levels) / 16 Bit 655.36 Output Power 0 ~ 48W...96W x 12CH Max 1152W Protection Short Circuit / Over Load Warranty 2 Year Aqualux Warranty

Product Code	Input Voltage	Dimming Curve	Input Signal	Load
AQD-400-LT912-OLED	12 ~ 24V DC	0.1 ~ 9.9	DMX512 / RDM	12Ch x 4A - Max 48A

# AQD-400-LT916-OLED Control Gear



 $\textbf{Product Code} \ \texttt{AQD-400-LT916-OLED} \ \textbf{Product Family} \ \texttt{Power} \ \& \ \texttt{Globes} \ \textbf{Modes} \ \texttt{Dimming} \ / \ \texttt{CT} \ / \ \texttt{RGB} \ \textbf{Photoelectronic Isolation} \ \texttt{Yes}$ DMX Interface 5-pin XLR, RJ45, Green Terminal Grey Level 8 Bit (256 Levels) / 16 Bit 655.36 Output Power 0 ~ 36W...72W x 16CH Max 1152W Protection Short Circuit / Over Load Warranty 2 Year Aqualux Warranty

Product Code	Input Voltage	Dimming Curve	Input Signal	Load
AQD-400-LT916-OLED	12 ~ 24V DC	0.1 ~ 9.9	DMX512 / RDM	16Ch x 3A - Max 48A

2у

# AQD-400-LT924-OLED Control Gear



 $\textbf{Product Code} \ \texttt{AQD-400-LT924-OLED} \ \textbf{Product Family} \ \texttt{Power} \ \& \ \texttt{Globes} \ \textbf{Modes} \ \texttt{Dimming} \ \textit{/} \ \texttt{CT} \ \textit{/} \ \texttt{RGB} \ \textbf{Photoelectronic Isolation} \ \texttt{Yes}$ DMX Interface 3-pin XLR, RJ45, 5-pin XLR, RJ45, Green Terminal Grey Level 8 Bit (256 Levels) / 16 Bit 655.36 Output Power 0 ~ 36W...72W x 24CH Max 1728W Protection Short Circuit / Over Load Warranty 2 Year Aqualux Warranty

Product Code	Input Voltage	Dimming Curve	Input Signal	Load
AQD-400-LT912-OLED	12 ~ 24V DC	0.1 ~ 9.9	DMX512 / RDM	24Ch x 43A - Max 72A

# AQD-400-LT932-OLED Control Gear



 $\textbf{Product Code} \ \texttt{AQD-400-LT932-OLED} \ \textbf{Product Family} \ \texttt{Power} \ \& \ \texttt{Globes} \ \textbf{Modes} \ \texttt{Dimming} \ / \ \texttt{CT} \ / \ \texttt{RGB} \ \textbf{Photoelectronic Isolation} \ \texttt{Yes}$ DMX Interface XLR-3, WLR-5, RJ45, Green Terminal Grey Level 8 Bit (256 Levels) / 16 Bit 655.36 Output Power 0 ~ 36W...72W x 32CH Max 2304W Protection Short Circuit / Over Load Warranty 2 Year Aqualux Warranty

Product Code	Input Voltage	Dimming Curve	Input Signal	Load
AQD-400-LT932-OLED	12 ~ 24V DC	0.1 ~ 9.9	DMX512 / RDM	32Ch x 3A - Max 96A

2у

### Luminous Intensity (candela, cd) 1 cd = 1 lm / sr.

Luminous intensity is the light emitted in a given direction by a source. It is measured in candela (cd). The candela is an SI base unit from which other lighting related units are derived. The candela is defined as "the luminous intensity, in a given direction, of a source that emits monochromatic radiation of frequency 540 x 1012 Hz and that has a radiant intensity in that direction of 1/683 W per steradian." This includes reducing energy consumption, selecting renewable energy over fossil fuels, eliminating single-use plastics and landfill generation as well as a myriad of other measures that together add up and make a difference.

## Luminous Flux (lumen, lm) 1 lm = 1cd . 1 sr

Luminous flux is the total amount of light emitted from a source in all directions. It can be used to approximate the "brightness" of a source, given that it is an average of the visible portion of the spectra emitted by a light source weighted by a function known as 'v-lambda' that describes the human visual systems sensitivity to light of different wavelengths. The lumen is a derived unit defined as 1 candela emitted in 1 unit solid angle, or steradian.

#### Radiant Flux (W)

The radiant flux of a light source is a measure of the total power emitted by a source across the entire electromagnetic spectrum, including non-visible portions such as UV and IR. In lighting, radiant flux is used in order to determine the luminous efficacy of a light source.

### **Luminous Efficacy (lm/W)**

The luminous efficacy of a light source is determined by dividing the luminous flux by the radiant flux. The resulting fraction or coefficient describes the degree to which a source emits radiation in the visible or 'useful' part of the spectrum for lighting purposes. Energy emitted in wavelengths outside the visible portion of the spectrum reduces the overall luminous efficacy of a light source.

### Illuminance (lux, lx) 1 lx = 1 lm/m2

Being an integrated lighting design and manufacturing company, it only makes sense that our production floor lighting would be energy efficient. However, we went one step further when recently refitting our factory and designed ourselves a custom linear lighting system that features ultralow glare (UGR < 17) optics and the latest generation of CREE mid-power LEDs. By ensuring the light is delivered where we need it (at the production workbench level) and stray light and glare minimised, even greater efficiencies are achieved.

#### Luminance (cd/m2)

Luminance is the light emitted from or reflected from a surface and approximates the brightness. It is dependant on the luminance of incident light and the reflectance of the surface. It is also commonly used to measure the brightness of a monitor or display.

#### Color Rendering

The colour rendering ability of a light source is the degree to which the source alters the appearance of an illuminated object relative to the appearance of the object under a reference illuminant. The most commonly used system for measuring this is the Colour Rendering Index (CRI). A series of coloured patches are evaluated under the source illuminant and an average calculated and indexed to a score (Ra) out of 100. Although in widespread use, there are several issues with the CRI system. An improved standard is TM-30 which is now available.

### CCT

The colour temperature of a light source is a measure used to describe the appearance of a white-light source. 'Cool' sources are said to have a higher CCT (above 5000K) whilst 'Warm' sources have lower temperatures (below 3000K). It it referred to as correlated colour temperature because the appearance of the light source is being compared to that of an 'ideal' black-body radiator with a similar surface temperature measured in kelvin (K).

### Beam Angle (FWHM)

Full Width Half Maximum (FWHM) is an expression often found in the specification of LED optical systems. It refers to the width of the beam where the intensity is 50% of the maximum. This is typically measured by a goniophotometer during standard photometric testing. Some manufacturers may use different systems for specifying optical beam performance. Voltage Drop

Voltage drop in landscape lighting is the degree to which the starting voltage decreases over a given length of cable as a function of both the current load (A) and the resistance (Ω) of the cable. If the proper cable is not selected, voltage drop can produce faults such as low output or flickering lights. Selecting luminaires with the Aqualux MultiVoltage™ internal driver and using a 24V power supply can mitigate many of these issues, allowing for cheaper and more flexible installation.

#### LM-80

The LM-80 standard is the IESNA approved method for determing lumen maintenance of LED light sources, e.g. how quickly the light output of an LED source degrades over time. It deals with actual measurements only.

#### TM-21

TM-21 is a way of taking LM-80 data and making useful extrapolations in order to calculate longer LED lifetimes, given that testing for more than 10,000 hours is impractical. It is the TM-21 method that lets LED manufacturers determined the L70 and L80 lifetime expectancies of their LEDs.

#### TM-30

TM-30 is the official replacement for the previous system (CRI) of determining the ability of a light source to accurately render colour in comparison to a reference source. Although not widely spread, TM-30 measurement is expected to be the future of CRI standards.

#### LM-79

The LM-79 test report provides details about the performance of a total luminaire package, including wall-to-lumen efficacy, luminous flux, luminous intensity distribution and CCT / CRI details. It is the most common "lighting test report" available for many light fittings.

#### IES File

An IES file is a digital representation of the zonal luminous intensity distribution of a light source. This file can be used by lighting software to accurately render the spread of light from a source to determine if the fitting provides the required illumination.

#### **Integrating Sphere**

An integrating sphere is a device used to measure to total luminous flux of a source. Comprised of a spherical housing the inner surface is coated with a highly diffuse paint. When a light is shone in through the aperture, the internal surface "integrates" the light into an average which a calibrated sensor can then use to determine the total flux.

### SPD

The Spectral Power Distribution "SPD" of a source represents the distribution of the radiant power throughout the visible spectrum. Usually defined in 5nm increments it can be used to determine the luminous efficacy of a light source and it's colour rendering properties.

 $\overline{215}$ 

# Colour Temperature

### A complete range designed for landscape lighting

- ~ True MR16 GX5.3 Form, Fits most MR16 / GX5.3 Luminaires.
- $\sim$  4W High-Power LED technology, thermally optimised for enclosed fittings.
- $\sim$  3000K / 5700K / Amber / Red / Green / Blue for Lighting design flexibility.
- ~ 12 ~ 24V AC/DC MultiVoltage™ for ultimate installation flexability.
- ~ New ultra-spot 10D model for highlighting columns, trees and features.

Product Code	CCT / Colour		Lumens	Power	Beam	Voltage	Form
AGL-250-30X38	3000K		250lm	4W	38°		
AGL-550-30X36	3000K		550lm	6W	36°		
AGL-250-55X38	5500K		250lm	4W	38°		
AGL-250-30X60	3000K		235lm	4W	60°		
AGL-550-30X60	3000K		525lm	6W	60°	12 241/ 40/00	GX5.3 Base
AGL-250-30X10	3000K		235lm	4W	10°	12~24V AC/DC	MR16 50 x 47mm
AGL-250-RDX38	Red	627nm		4W	38°		
AGL-250-GNX38	Green	530nm		4W	38°		
AGL-250-BUX38	Blue	470nm		4W	38°		
AGL-250-AMX38	Amber	590nm		4W	38°		





AGL-250 - Green



AGL-250 - Blue













AGL-250 - 3000K

AGL-550 - 3000K


# Standard CCT Options

### Warm or Cool White

There are no rules - the choice is about personal preference and use. If you like the traditional yellowish colour of a conventional lamp then warm white around (2700-3000K) would be the ideal choice, this is the most popular choice for

If you want a modern, clean look, you may prefer the cleaner, brighter feel of a cool white lamp (4000K+). Cool white light contains more blue light and looks brighter to the eye.

In commercial applications choosing the right colour temperature is important and will depend on the mood you want to create and the products you are promoting - for example freshly baked cookies and bread may look better under a warm white light.



# Voltage Drop Calculator

### Voltage drop can be measured

Voltage drop can be measured in a circuit with a standard Multimeter. Better still, the voltage drop can be calculated in advance using our online Voltage Drop Calculator.

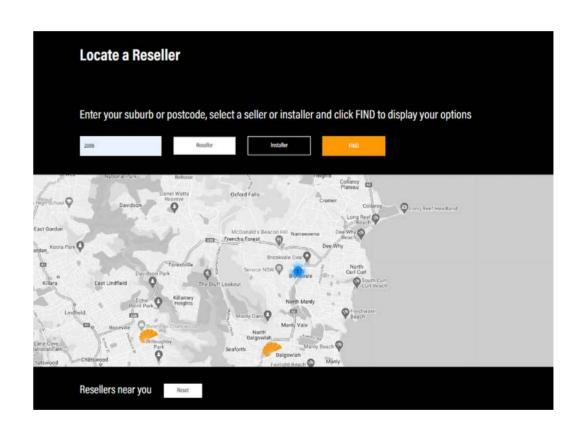
System Setting	gs						
System Voltage		Maximum Voltage Drop		Number of Lights		Cable Options (Multiple	Choices)
24V	~	10%	~	5	~	1mm²	~
Distances to Lights (Mete	ers)	Lights Power (Watts)		Section Power (Watts)			
	ers)						
Meters to 1st Light	ers)	Light Power(W)		0			
Meters to 1st Light  1st Light to 2nd Light	ers)	Light Power(W)  Light Power(W)		0			
Meters to 1st Light  1st Light to 2nd Light  2nd Light to 3rd Light	ers)	Light Power(W)  Light Power(W)  Light Power(W)		0			

### Ohm's Law

An important mathematical formula that electricians and physicists use to determine certain measurements in a given circuit. The formula is  $V = I \times R$  where V is the voltage, measured in volts, I is the amount of current measured in amps and R is the resistance, measured in 0hms.

### Australia, New Zeland and the world

While we may not sell direct to the public, that doesn't mean our fittings and expertise are not readily available. Call our friendly staff who can answer your technical questions and direct you to your nearest reseller.




### **Contact your local Sales Representative**

Clinton Black	Steve Delaney	Phillip Martin	Tim Griffin	Ivan Zechel	Nathan Sng
QLD / NT	VIC / TAS / WA	VIC	NSW / ACT	Head Office	Head Office
0436 236 961	0410 641 120	0426 872 875	0412 676 833	02 9454 7900	02 9454 7900

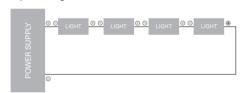
### Parallel Wiring

All Aqualux LED luminaires are designed to be wired in parallel. This is the most common electrical wiring approach used for standard residential & commercial installations.



### **Series Wiring**

For systems where internal drivers have been removed in order to provide dimming functionality series wiring is required, alongwith a Constant Current PSU.



### Aluminium (6063)









# Al Si Mg Cr Cu

Aluminium can be grouped into two different categories with respect to outdoor lighting - Machined or Cast. Machined, 6000-series aluminum is a superior alloy and can be effectively anodized, a process which integrates a layer of extra-hard aluminium oxide into the surface of the metal and protects against corrosion.

- ~ Durable material (yacht masts, rock-climbing hardware etc).
- ~ Minimal maintainence / good thermal conductivity.
- ~ Variety of colours available.

### **Brass**



An alloy of tin & copper, brass is a material in common use for a wide variety of outdoor light fittings. Highly resistant to corrosion, brass will oxidize lightly over time but will generally not degrade structurally even in highly corrosive environments. Most brass fittings are generally cast and then machined.

- ~ Very durable material.
- ~ Available in different surface finishes.

### Copper



Copper is a popular option for more traditional settings and will naturally oxidize over time, turning a dark green colour as the metal reacts with oxygen in the air, unless it is continuously polished. Copper is one of the most expensive materials used in the construction of light fittings but also one of the most enduring.

- ~ Copper is a traditional look, will age naturally.
- ~ Will last the longest with minimal maintainence.
- ~ Variety of surface finishes available.

### Stainless Steel







Stainless Steel is a popular choice for luminaire construction. Featuring resistance to corrosion, Stainless Steel for luminaire construction comes in two common grades, 304 & 316 ("Marine Grade"). Stainless Steel must be maintained in order for it to retain it's "stainless" appearance. Tea staining, dirt, salt and even rust can build up on any type of "Stainless" fitting unless it is properly maintained by wiping it down every few months with a damp cloth.

- ~ Resonably durable material.
- ~ Requires maintainence to avoid tea-staining.
- ~ Can be electro-polished to improve corrosion resistance.

### **Corrosion Control - Galvanic Table**

The Galvanic Table lists metals in the order of their relative activity in sea water environment. The list begins with the more active (anodic) metal and proceeds down the to the least active (cathodic) metal of the galvanic series.

Galvanic series relationships are useful as a guide for selecting metals to be joined, will help the selection of metals having minimal tendency to interact galvanically, or will indicate the need or degree of protection to be applied to lessen the expected potential interactions.

Generally, the closer one metal is to another in the series, the more compatible they will be, i.e., the galvanic effects will be minimal. Conversely, the farther one metal is from another, the greater the corrosion will be.

### Active (Anodic)

- Magnesium
- 2. Mg alloy AZ-31B Mg alloy HK-31A
- Zinc (hot-dip, die cast, or plated)
- Beryllium (hot pressed)
- Al 7072 clad on 7075
- Al 2014-T3
- AI 1160-H14
- Al 7079-T6

### 10. Cadmium (plated)

- 11. Uranium
- 12. Al 218 (die cast)
- 13. Al 5052-0
- 14. Al 5052-H12
- 15. Al 5456-0, H353 16. Al 5052-H32
- 17. Al 1100-0
- 18. Al 3003-H25 19. Al 6061-T6
- 20. Al A360 (die cast)
- 21. Al 7075-T6
- 22. Al 6061-0
- 23. Indium
- 24. Al 2014-0

### 25. Al 2024-T4

- 26. Al 5052-H16
- 27. Tin (plated)
- 28. Stainless steel 430 (active)
- 29. Lead
- 30. Steel 1010
- 31. Iron (cast)
- 32. Stainless steel 410 (active)

### 33. Copper (plated, cast, or wrought)

- 34. Nickel (plated)
- 35. Chromium (Plated)
- 36. Tantalum
- 37. AM350 (active)
- 38. Stainless steel 310 (active)
- 39. Stainless steel 301 (active)

- 42. Stainless steel 410 (active)
- 43. Stainless steel 17-7PH (active)
- 44. Tungsten
- 45. Niobium (columbium) 1% Zr
- 46. Brass, Yellow, 268
- 47. Uranium 8% Mo
- 48. Brass, Naval, 464
- 49. Yellow Brass
- 50. Muntz Metal 280
- 51. Brass (plated)
- 52. Nickel-silver (18% Ni) 53. Stainless steel 316L (active)
- 54. Bronze 220
- 55. Copper 110
- 56. Red Brass
- 57. Stainless steel 347 (active)
- 58. Molybdenum, Commercial pure
- 59. Copper-nickel 715
- 60. Admiralty brass
- 61. Stainless steel 202 (active)
- 62. Bronze, Phosphor 534 (B-1) 63. Monel 400
- 64. Stainless steel 201 (active)
- 65. Carpenter 20 (active)
- 66. Stainless steel 321 (active)
- 67. Stainless steel 316 (active)
- 68. Stainless steel 309 (active) 69. Stainless steel 17-7PH (passive)
- 70. Silicone Bronze 655
- 71. Stainless steel 304 (passive)
- 72. Stainless steel 301a (passive)
- 73. Stainless steel 321 (passive)
- 74. Stainless steel 201 (passive) 75. Stainless steel 286 (passive)
- 76. Stainless steel 316L (passive)
- 77. AM355 (active)
- 78. Stainless steel 202 (passive)
- 79. Carpenter 20 (passive)

- 40. Stainless steel 304 (active)
- 41. Stainless steel 430 (active) 81. A286 (passive)
  - 82. Titanium 5A1, 2,5 Sn

80. AM355 (passive)

- 83. Titanium 13V, 11Cr, 3Al (annealed)
- 84. Titanium 6Al, 4V (solution treated and aged)
- 85. Titanium 6Al, 4V (anneal)
- 86. Titanium 8Mn
- 87. Titanium 13V, 11Cr 3Al (heat treated and aged)
- 88. Titanium 75A
- 89. AM350 (passive)
- 90. Silver
- 91. Gold 92. Graphite
- End Noble (Less Active, Cathodic)

### **IP Ratings**

The IP (Ingress Protection) rating system provides a means of classifying the degrees of protection from foreign bodies and liquids afforded by electrical equipment and enclosures. The degrees of protection against the ingress of foreign bodies and liquids are indicated by the first two numerals as detailed in the table below.

### **IK Ratings**

The IK rating system was introduced in October 1995 as EN62262. It describes the degree to which an electrical enclosure can protect the internal equipment from the effects of mechanical impact.

### 1ST NUMBER

- 0 No Protection
- 1 Protected against ingress of objects => 52mm in diameter.
- 2 Protected against ingress of objects => 12.5mm in diameter.
- 3 Protected against ingress of objects => 2.5mm in diameter.
- 4 Protected against ingress of objects => 1mm in diameter.
- 5 Dust Protected
- 6 Dust Tight

### 2ND NUMBER

- 0 No Protection
- 1 Protected against vertically falling drops of water.
- 2 Protected against falling drops of water, when enclosure tilted 15 degrees.
- 3 Protected against spraying water.
- 4 Protected against splashing water.
- 5 Protected against water jets.
- 6 Protected against powerful water jets.
- 7 Protected against the effects of temporary immersion in water.
- 8 Protected against the effects of continous immersion in water.

### IK00 Not protected

### IK01 Protected against 0.14 joules impact.

Equivalent to impact of 0.25 kg mass dropped from 56 mm above impacted surface.

### IK02 Protected against 0.2 joules impact.

Equivalent to impact of 0.25 kg mass dropped from 80 mm above impacted surface.

### IK03 Protected against 0.35 joules impact.

Equivalent to impact of 0.25 kg mass dropped from 140 mm above impacted surface.

### IK04 Protected against 0.5 joules impact.

Equivalent to impact of 0.25 kg mass dropped from 200 mm above impacted surface.

### IK05 Protected against 0.7 joules impact. E

quivalent to impact of 0.25 kg mass dropped from 280 mm above impacted surface.

### IK06 Protected against 1 joules impact.

Equivalent to impact of 0.25 kg mass dropped from 400 mm above impacted surface.

### IK07 Protected against 2 joules impact.

Equivalent to impact of 0.5 kg mass dropped from 400 mm above impacted surface.

### IK08 Protected against 5 joules impact.

Equivalent to impact of 1.7 kg mass dropped from 300 mm above impacted surface.

### IK09 Protected against 10 joules impact.

Equivalent to impact of 5 kg mass dropped from 200 mm above impacted surface.

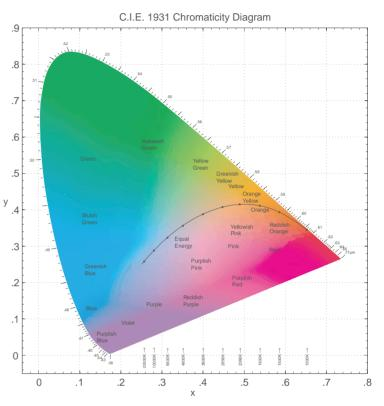
### IK10 Protected against 20 joules impact.

Equivalent to impact of 5 kg mass dropped from 400 mm above impacted surface.

### **CCT - Correlated Colour Temperature**

Color Temperature is the chomacity of a light source as determined by it's position on an imaginary line drawn through a colour space. This line is often referred to as a 'blackbody locus', as it is the locus (line) resulting from graphing the chromacity of a perfect blackbody radiator as it changes temperature. In general, "hotter" CCT's appear "cooler/bluer" whilst "colder" CCT's appear "warmer/more red".

CCT	Example
2000°	Gaslight
2470°	15 watt incandescent bulb
2565°	60 watt incandescent bulb
2665°	100 watt incandescent bulb
2755°	500 watt incandescent bulb
2900°	500 watt Krypton bulb
3100°	Projector type filament bulb
3250°	Photo Flood
3400°	Halogen
3900°	Carbon arc
4200°	Moonlight
4700°	Industrial smog
5100°	Hazy weather
5500°	Sun 30° above horizon
6100°	Sun 50° above horizon
6700°	Electronic Flash
7400°	Overcast sky
8300°	Foggy weather
30,000°	Blue sky



The International Commission on Illumination - commonly abbreviated as CIE.

- Dimming LED lighting is not as simple as incandescent lighting.
- Newer systems such as DALI are more reliable and more efficient.
- Simple, standalone digital dimming systems are cost-effective and easy to install.

# AQL-XXX-AA-BCCCDDEEF

Code and table definitions

### Control Gear (B)

Code 'B" in our product code scheme determines the input voltage, dimming capability, and wiring requirements.

### **Input Voltage**

Refers to the voltage and current type needed to supply the light.

### Dimming

If the driver is capable of dimming, what style of dimming it is and other details.

### **Recommended Hardware**

Example equipment required to operate the particular configuration and any dimming capability.

### Notes

Particular instructions directly related to the fitting and selected components.

### **Wiring Diagrams**

Overview of the electrical circuit, the relative position, and arrangement of fittings, and control gear.

# Aqualux Internal Control Gear - Dimming Reference

CODE (B)	INPUT VOLTAGE	DIMMING Capability	RECOMMENDED HARDWARE	NOTES	WIRING DIAGRAM
X	1224V AC 24V DC. MultiVoltage.	DALI (via PWM 10V Signal Dimming) (with 3-wire products)	Requires Meanwell DAP-04 (DALI/PWM Interface). Can use standalone DALI dimmers or with DALI application controllers.	PWM Signal dimming. Requires PWM wire to be connected. No PWM = 100% Output. Single Channel 10V PWM "High Side" dimming.	3
D	24V AC.	TRIAC / Phase Cut Dimming	Requires AQO 24V AC Power Source.  Compatible Phase Cut Dimmers include: Clipsal UDM450E, Diginet MEDM.	Dimming performance is best when load is > 80% of power supply rating.	30
С	Constant Current.	Control Gear Dependant (DALI/DMX/1-10/PWM)	Requires Constant Current Power Supply. Suitable power supplies include: Meanwell LCM, ELG-C and HLG-C series.	Lights must be wired in series. Circuit voltage must be kept below SELV DC maximums (120V). Dimming control options depends on the power supply.	26
Z	24V DC.	4CH PWM Dimming, Common Anode	Suitable control modules include LTECH T4 Modules and DMX Interfaces.	4 Channel "Low Side" PWM dimming for RGBW systems. Requires 500Hz (nominal) PWM signal source with common 24V+ anode. No PWM = 0% Output.	7, 15, 23, 27, 28, 29
E	24V DC.	PWM Dimming (Power)	Suitable control modules include LTECH TI CV, AQD PWM Dimmers. Suitable power supplies include Meanwell HLG-B, Meanwell PWM drivers.	Requires PWM dimmer module or PWM dimming power supply.  Power supply will also offer additional dimming methods (0-10V, DALI, DMX etc).	7, 8, 33
В	24V DC.	DALI / PWM (10V) Signal Dimming. (with 3-wire products)	24V DC Only (Not dimmable on AC). Utilises the Meanwell DAP-04 (DALI Interface). Can use standalone DALI dimmers or with DALI application controllers.	PWM Signal dimming. Requires PWM wire to be connected. No PWM = 100% Output. Single Channel 10V PWM "High Side" dimming.	3
L	24V DC.	DALI Dimming, Integral	Integrated DALI compatible LED driver. Requires 2-wire DALI signal control in addition to 24V DC power. Requires DALI application controller or standalone dimmer control unit.	Check DALI wiring regulations when used together with SELV lighting systems.	32
M	MR16.	Lamp Dependant.	Lamp Dependant.	Lamp Dependant.	-
G	GU10.	Lamp Dependant.	Lamp Dependant.	Lamp Dependant.	-
F	240V AC.	Control Gear Dependant.			-
Н	24V AC/DC.	PWM (Power) Dimming	Suitable control modules include LTECH TI CV, AQD PWM Dimmers. Suitable power supplies include Meanwell HLG-B dimming power supplies.	24V DC PWM Power dimming.  Requires PWM dimmer module or PWM dimming power supply.	-
J	12V DC.	PWM (Power) Dimming	Suitable control modules include LTECH TI CV, AQD PWM Dimmers. Suitable power supplies include Meanwell HLG-B dimming power supplies.	12V DC PWM Power dimming possible.  Requires PWM dimmer module or PWM dimming power supply.	-
K	24V DC.	Non Dimming.			-
Υ	12~24V AC / 24V DC.	Non Dimming.			-
W	12V DC.	Wireless DMX.			-

 $\overline{24}$ 

# LED Strip and String Lighting reference guide

PRODUCT Group	INPUT VOLTAGE	DIMMING CAPABILITY	RECOMMENDED HARDWARE	WIRING DIAGRAM	
AQS	24V DC	PWM (Power) Dimmable.	DALI Dimming	31	
NEON FLEX And Cob Strip			- 24V DALI Compatible PSU eg. Meanwell -DA PSU - DALI Standalone Dimmer eg. AQD-400-ZEN - or integrated DALI system		
(MONO)			Phasecut Dimming		
AQF FESTOON			- 24V Phasecut Compatible PSU eg. AQD-PS-PDV Series - Compatible phasecut dimmer eg. Diginet MEDM		
AQF FAIRY			SELV PWM Dimming		
			- 24V Non-dimmable PSU eg. AQD24 series - Low-voltage PWM Dimmer eg. AQD-400-T3CV Series		
			0-10V Dimming		
			- 24V 0-10V Compatible PSU eg. Meanwell HLG-B Series - 0-10V Dimming Unit eg. AQD-400-DIM-001		
			DMX Dimming		
			<ul> <li>- 24V Non-dimmable PSU eg. AQD24 series</li> <li>- DMX &gt; PWM Interface Module eg. AQD-400-LT844</li> <li>- DMX Controller</li> </ul>		
AQF FESTOON	24V AC	TRIAC / Phase Cut Dimming.	AQO 24V AC Power Supply +	30	
			Compatible Phase Cut Dimmer eg. Clipsal UDM450E, Diginet MEDM	00	
AQS	24V DC	3CH / 4CH	DMX Control	4, 6,	
NEON FLEX And Cob Strip		PWM (Power) Dimmable RGB/RGBW Controller Reqd.	<ul> <li>- 24V Non-dimmable PSU eg. AQD24 series</li> <li>- DMX &gt; PWM Interface Module eg. AQD-400-LT844</li> <li>- DMX Controller</li> </ul>	11, 13, 17 19, 20,	
(RGB/RGBW)			Remote RGB/RGBW Control	21, 22	
			- 24V Non-dimmable PSU eg. AQD24 series - Low-voltage PWM Dimmer eg. AQD-400-T3CV Series - RF Remote Control eg. AQD-400-T3/T4		

### 3-Wire Dimming (PWM Signal)

The preferred method for controlling wired LED fixtures, where 2-wires carry the power and a 3rd wire carries the dimming / control signal. When controlled in this way, LED fixtures can provide optimal efficiency, stability and dimming range. Many Aqualux fixtures support 3-wire dimming which can be easily interfaced to DALI, DMX or wireless control systems.

### 2-Wire Dimming (PWM Powerline)

Dimming LED products using only 2-wires requires that the fixtures or products are Constant Voltage in nature and compatible with this method. This includes most LED strip, LED festoon and some specific LED fixtures that are designed to be used with a 2-wire system. Please check individual fixture datasheets and wiring guides before assuming 2-wire dimming will work.

### **Phase Cut Dimming**

Phasecut (including TRIAC) dimming is not recommended for LED lighting systems. Some Aqualux products are compatible as noted below, however the majority are not. It is an outdated approach to controlling LED lighting loads with several issues (dimming ratio issues, off-peak signal interference) and there are several newer and better methods that should be used instead.

### **Aqualux 10V PWM Dimming**

Aqualux fittings with 10V PWM dimming are controlled via a separate dimming signal wire when it is connected to a compatible PWM source such as the DAP-04 DALI interface.

This is not the same as 0-10V or 1-10V DC analog dimming. See 'Technical Information' for more information.

**Aqualux PWM Dimming** / 10V PWM Voltage / 1% - 100% / 500Hz

### Step One

The dimming capability of Aqualux products is determined by the control gear code and power source.

### **Step Two**

Selecting the right option is important if you require a form of dimming for your lighting system.

### **Step Three**

To determine Aqualux dimming compatibility, locate the control gear code 'B' in your product code.

### **Step Four**

Refer to the table below to determine the dimming capabilities and what control gear is needed.

The control and dimming of lighting products are not as straightforward as it once was with halogen or incandescent lighting. There are multiple options and methods for dimming and control LED lights. Once manufactured, dimming compatibility cannot be changed without returning the product to our factory for modification. Refer to the table at the end of this document for more information on dimming control systems. While Phase-cut/TRIAC dimming systems can still work with some LED products, there are also other legacy systems such as 0-10V (developed for fluorescent lighting) and more modern digital lighting control systems such as DALI and DMX that are in many ways more suitable for LED lighting control.

Aqualux 10V PWM Dimming Aqualux fittings with 10V PWM dimming are capable of dimming if the PWM signal wire is connected to a compatible 10V PWM source such as the DAP-04 DALI interface. See page 4 for more information.

Don't hesitate to contact us if you have any questions or go to 'Downloads / Catalogues & Guides / Dimming Guide' for a PDF version. Wiring diagrams can be downloaded by clicking on the 'numbers' in the tables.

 $\overline{227}$ 

# September 2021

### **CBus Dimming**

The ability of CBUS to dim LED lighting system depends on the modules available within the CBUS system and the type of dimming required by the LED driver or power supply.

### Dimming with CBUS:

- Use a Phasecut CBUS dimming module with a compatible Phasecut power supply.
- Use a CBUS/DALI gateway and a DAP-04 for Compatability with Aqualux 10V PWM dimming.

### **Universal (Phasecut) Dimming Module:**

- C-Bus DIN Rail Mounted DALI Gateway for 2 Dali Networks Item Number: 5502DAL

### **CBUS / DALI Gateway**

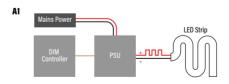
DIN Rail Mounted, Universal, 240V AC, 4 Channel, 2.5A. Item Number: L5504D2UP.

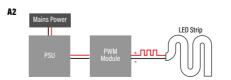
### **PWM (Power) DIMMING**

PWM power dimming directly modifies the output of a power supply via PWM (Pulse-width modulation). It controls how often the current is on or off hundreds of times per second. As the human eye cannot perceive frequencies this fast, the effect is an apparantly stable variation of the output light level.

PWM power dimming can be achieved by using compatible power supplies that will require their own dimming control input. It can also be achieved by using a PWM module that sits between the power supply and lighting product and modifies the power to control the PWM dimming. PWM Power dimming is common in LED strip lighting products and operates across any number of channels (eg. White, Tuneable White, RGB, RGBW). The benefits of PWM power dimming are that it is relatively straightforward requiring no additional wires, that it works independent of the load rating of the power supply and that it does not require additional signal wires.

The drawbacks include that the LED forward voltage must be closely matched (linear) with the power supply voltage - Many discrete LEDs require voltages that are not common and are difficult to control in a linear fashion. This is why PWM Power dimming is most commonly used with LED Strip lighting type products where multiple LEDs can be combined to create a 12V or 24V LED circuit.





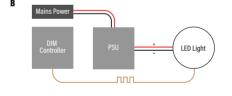
### **PWM (Signal) DIMMING**

PWM Signal dimming directly controls the output current of a power supply, either an internal constant current driver inside a light fitting or an external constant current or constant voltage power source.

The driver or power supply requires a separate control signal wire that the PWM signal is delivered over. The PWM signal is then used by the driver to modify the output current to the LED.

The advantages of this approach are that multiple individual fittings can be controlled with the same dimming signal and that it operates independent of the internal LED voltage. A variety of types of fittings can be controlled in the same manner.

Many other forms of lighting control are in fact interfaces to a PWM Signal type of dimming, given that close to the LED a PWM signal of some sort will almost always be needed to modify the LED output.



### DALI

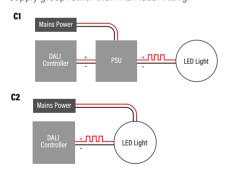
DALI (Digital Addressable Lighting Interface) is a modern lighting control protocol. It allows each device to be individually addressed and controlled.

The benefits of DALI are relative ease of deployment and commissioning, with each fixture or driver assigned an address and independently controlled.

The drawbacks include the requirement for additional components such as a DALI power supply and typically a master controller. Additionally, DALI wiring rules specify that the control cables (although ELV) must be treated as 240V.

This simplifies wiring in mains powered lighting systems but may complicate requirements in SELV systems.

Aqualux fittings that are DALI compatible typically use a DALI/PWM interface to provide this control. This means that control is available down to the power supply group rather than individual fitting.



### DMX512

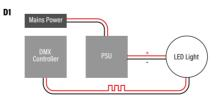
DMX (Digital Multiplex) is a common digital protocol for the control of entertainment lighting and architectural systems.

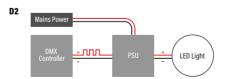
Developed initially for linking theatrical lighting and effects systems to central controllers, it has expanded to include many other functions.

DMX requires a separate set of control cables to carry the data signals from a central controller to the lighting control systems and power supplies. It can be used with both low voltage and mains lighting products as the control system is completely separate from the lighting power supply system.

The benefits of DMX512 are that it is a widely used and well-understood system with many compatible control products. Very long signal cable runs are also possible, up to 1km or more. Wireless DMX equipment is also available.

The main drawback is that DMX requires additional control equipment and adds complexity to a system beyond what is typical for residential applications. Many fittings will also require an interface module to convert the digital DMX512 signal to PWM signal.





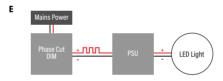
### Phase cut / TRIAC

Phase cut dimming includes both TRIAC-based dimming (leading edge) and trailing edge approaches.

There are also "universal" dimmers that can determine the most appropriate mode for the detected load. The benefits of phase-cut dimming are that it is simple to install and widely understood by most contractors.

The drawbacks include incompatibility with many LED products and varying performance that depends on the combination of dimmer, power supply, and LED light.

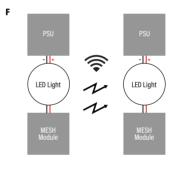
Some manufacturers recommend only certain combinations of dimmers and power supply units.



### Mesh Networks (Zigbee, Casambi, Silvair)

There are a growing number of mesh network protocols intended for wireless control of lighting and other building systems. Casambi and Silvair operate using Bluetooth mesh networks, whereas Zigbee utilises its own radio communication method.

Casambi in particular is growing in popularity and Aqualux will soon be able to offer a range of options for control of fittings and strip lighting with Casambi products.



### **ARTNET**

ArtNET is a protocol for transmitting DMX/RDM signals over Ethernet. It can make the deployment of a DMX solution a lot easier as it can utilise existing infrastructure.

### **Aqualux Limited Warranty Information**

Aqualux sources, designs, and manufactures advanced landscape lighting of many different varieties. We utilise the highest-grade components manufactured inhouse as well as sourced from around the globe and assembled in our quality-controlled Sydney, Australia facility.

From time to time, for a variety of possible reasons, our products may experience an issue after installation. This page details the various warranties our products carry, the causes of product failure that we have experienced over time, and the steps necessary to make a warranty claim should that be necessary.

# Fit-for-Purpose & Installation Requirements

All warranties offered in addition to the statutory requirement of 1 Year are done so on the condition that Aqualux lighting products are fit-for-purpose and installed professionally by qualified persons and that all guidelines and requirements are followed.

Fit-for-purpose in this context refers to the intended application our products are designed for which is residential and commercial garden & landscaping environments.

Products not specifically designated IP68 are not fit for submersion, either intended or accidental.

### **Remote, Difficult & Unusual Installations**

Where Aqualux products are installed in unusual, remote, or difficult to access locations and environments, this is done so at the end user's risk. Where warranty issues arise, Aqualux is limited in its liability to the cost of repairing or replacing the product only.

Examples of remote & unusual installations include (but are not limited to) jobs that require scissor lists, traffic management, significant labor, or the removal of paneling or other secondary installation materials.

If you are uncertain, please contact us to discuss +612 9454 7900 / sales@aqualux.com.au

### **AQS Series Strip Lighting**

Please pay particular attention to our fit-for-purpose and unusual installation warranty notes when designing with AQS LED Strip Lighting.

Whilst LED strip lighting allows for unique and previously impossible lighting effects to be achieved, it is still a sensitive electronic product that is potentially subject to failure through a variety of modes including (and most often) improper handling during installation.

All Aqualux AQS products are tested before they leave our factory. We strongly advise customers to test the product prior to installation. Aqualux is not liable for any costs associated with accessing or replacing the AQS-Series strip.

### **Warranty Claims Procedure**

To make a claim for service to repair or replace a product under an Aqualux warranty, contact the original reseller and/ or installer of the product.

They will generally be able to process the claim on your behalf. If your original reseller is no longer in business or you are not sure who it may have been, please contact us directly with a photo of your product and a summary of the issue. Aqualux may elect to repair or replace your product depending on the nature of the fault and product serviceability.

### **Cable Termination Requirements**

Cable terminations and joins must be IP-rated for this warranty to apply. Joins and connections that are not fit-for-purpose or that are manifestly unsuitable will not be serviced by Aqualux and any product failure arising from such terminations will not be claimable under this warranty.

Please refer to the cable join / termination guide available on our website for more informatoin.

# September 2021

### **Quick Connect Cables**

Where a product has a quick connect cable, anti-siphon device, or other feature(s) it/they should never be removed. Doing so will void your warranty and in the event of product, failure makes the job of repair/replacement unnecessarily more difficult and costly. If you are concerned one of these features may impact your ability to install our products contact us prior to your order placement.

### **Applicable Warranty Periods**

If you cannot find your product below, please contact us.

Warranty periods are subject to change without notice - this will not affect an existing purchase.

Product code or family	Warranty
AQL-455 "Eco"	2 years
AQL-600 Range	3 years
AQL-910, 911, 912 & 913	3 years
Festoon and Fairy Lights	3 years
AQS Strip Light	3 years
AGL Globes	3 years
Other AQD Control Gear	3 years
AQL-450, 451 & 452 " Turbo"	5 years
AQL-400 to AQL-420	5 years
Aquatran AQD DC	5 years
AQL-931 & AQL-933	5 years
AQL-510, 520, 530, 540, 565	7 years
AUL-03 AUL-04	7 years
Lumena / Lumena Pro Range	7 years
AQA Artisan Range	10 years
Aquatran AQO AC	10 years

### The Fine Print

Aqualux Lighting is a brand wholly owned by Telectran International. Telectran International Pty. Ltd. ("Telectran") warrants to the purchaser of products described herein that they be free from defects in material and workmanship for a period commencing at the date of purchase and expiring at the end of the period specified (the "warranty period").

No other warranty, whether express or implied, including any warranty of merchantability or fitness for a particular purpose, shall exist in connection with the sale or use of such products. Defects that are, in the sole judgment of Telectran, the result of an accident, misuse, abuse, neglect, mishandling, misapplication, faulty installation, unauthorized repair, modification, or acts of God will not be covered by this warranty.

Telectran shall not be liable for incidental or consequential damages, including but not limited to labour costs or lost profits resulting from the use of or inability to use the goods or from the goods being incorporated in or becoming a component of any other product. Without limiting the generality of the foregoing, Telectran will not be responsible for labour costs involved in the removal of goods or the installation of replacement goods.

If a problem develops with a product during the warranty period call or email us. We may be able to help you identify specific problems and possibly solve them before the unit is returned to us for repair or replacement. In any case, **do not return any goods without obtaining a return number** and instructions from us. Telectran cannot be responsible for damage due to shipping or improper packaging when returning goods. Please see our returns policy for further information. Upon receipt of a claim, Telectran shall inspect the part or parts claimed to be defective, and we shall repair, or at our discretion, replace, free of charge, any part or parts which we determine to have been defective.

 $\overline{2}$ 



Aqualux Codes
AQ012-020
AQ012-050
AQ012-100
AQ012-150
AQ012-200
AQ024-050
AQ024-100
AQ024-200
AQ024-300

12~24V AC Power Supply

Mono Light Fitting

Mono Light Fitting

2 Fitting Example only

Wired in parallel (non polarity).

RGBW - 24V DC - 6 Wire - T4 Remote - Aqualux Driver - p240 Tunable White - 24V DC - 3 Wire - PWM Dimming - T2 Remote - p241 RGB - 24V DC - 4 Wire - PWM Dimming - T3 Remote - p242 RGBW - 24V DC - 5 Wire - WiFi 106 + F45A - p243 RGBW - 24V DC - 6 Wire - WiFi 106 + F45A - p244 RGBW - 24V DC - 5 Wire - LT904 DMX Dimming - p245 RGBW - 24V DC - 5 Wire - Dynamic Pixel DMX Dimming - p246 Mono - Constant Current - 2 Wire - 1-10V Dimming - p247 RGBW - 24V DC - 6 Wire - Casambi Connection - p248 28 RGBW - 24V DC - 6 Wire - DMX Dimming - p249 RGBW - 24V DC - 6 Wire - Philips Hue Connection - p250 30 Mono - 24V AC - 2 Wire - Phasecut Dimming - p251 Mono - 24V DC - 2 Wire - 1-10V Dimming - p252 Mono - 24V DC - 4 Wire - DALI Integrated Dimming - p253 33 Mono - 24V DC - 2 Wire - PWM Dimming - p254 RGBW - 12V DC - 5 Wire - Dynamic Pixel DMX Dimming - p255 Mono - 24V DC - 2 Wire - Single Ended - No Dimming - p256 Mono - 24V DC - 2 Wire - Double Ended - No Dimming - p257 Mono - 24V DC - 2 Wire - Constant Voltage - DALI Dimming - p258

- p235

- p236

- p237

- p238

- p239

We've put together a range of wiring diagrams covering many of our easy and some of our more

Mono - 12 ~ 24V AC - 2 Wire

Mono - 24V DC - 3 Wire - DALI Dimming - Aqualux Driver

RGBW - 24V DC - 6 Wire - DALI Dimming

RGBW - 24V DC - 5 Wire - T4 Remote

Mono - 24V DC - 2 Wire

complicated setups.

Wiring Diagram List

# Mono - 24V DC - 3 Wire - Dali Dimming - Aqualux Driver

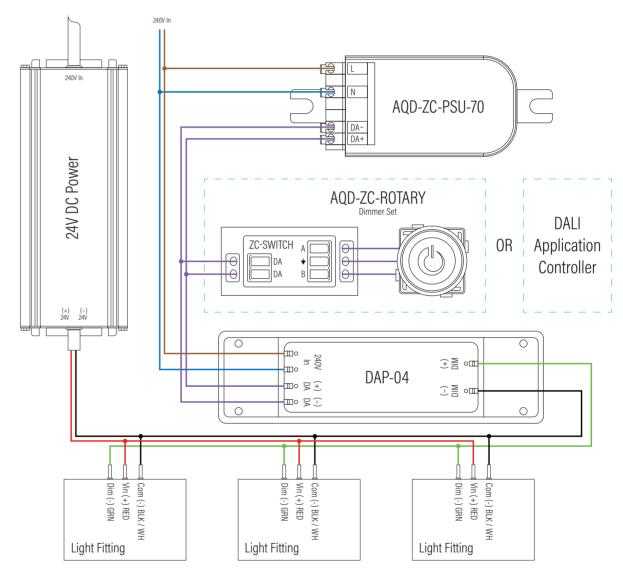
# **Wiring Diagram**



3	•===
I.——	

Aqualux Codes
AQD24-040
AQD24-100
AQD24-240
AQD-ZC-PSU-70
AOD-7C-Rotary

AQD-MW-DAP-04

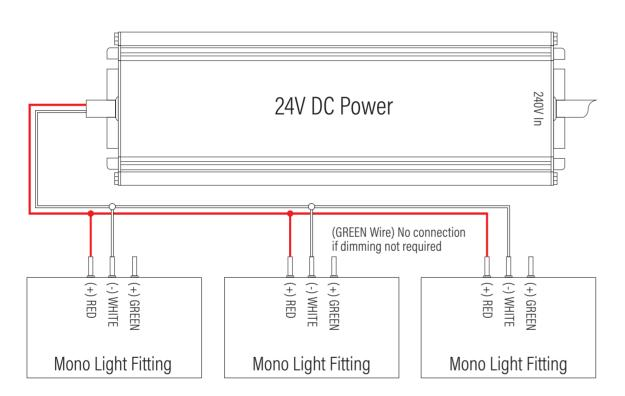


3 Fitting Example only

Dali dimming for mono fittings with 3 wire cable.

# **Wiring Diagram**



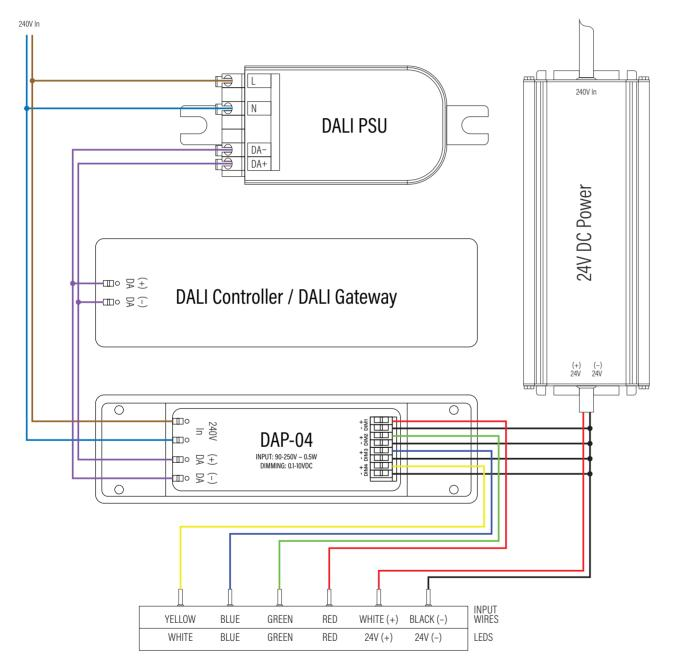


3 Fitting Example only

For Lumena, Lumena Pro, Pheonix and Artisan Mono fittings with the 3 wire cable. Wired in parallel, no dimming.



Aqualux Codes				
AQD24-040				
AQD24-100				
AQD24-240				
AQD-ZC-PSU-70				
AQD-ZC-Rotary				
ΔΩΩ-Μ\W-DΔΡ-ΩΛ				



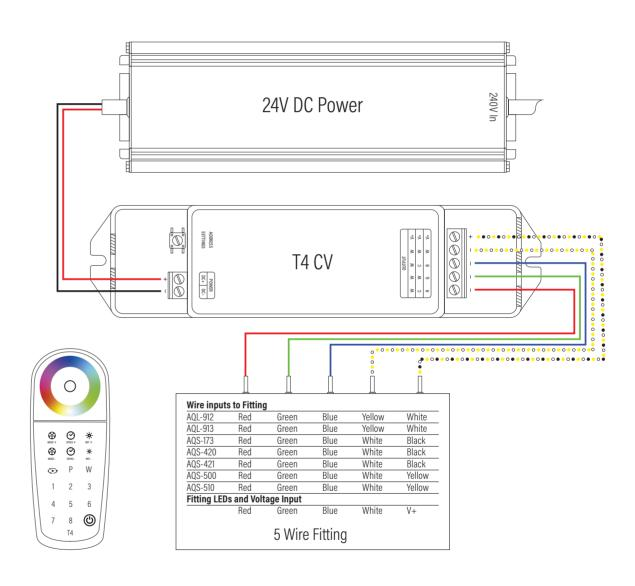
RGBW (6 Wire) - Light Fitting



**Wiring Diagram** 



Αq	ualux	(Co	des	
AQ	D24-0	40		
AQ	D24-10	00		
AQ	D24-2	40		
AQ	D-400	)-T4C	V	
ΔΩ	D_400	LT/I		



Wireless 4 channel with zoning. Max 480W 4 channel @ 24VDC. Up to 8 Zones can be controlled from T4 Remote. RF Range 30m (Line of sight). Unlimited numbers of T4CV's can be added on each zone. Max 10m strip run for single end feed and 20m double end feed.

24V DC Power

T3CV

YELLOW BLACK RED

Tunable White (3 Wire)

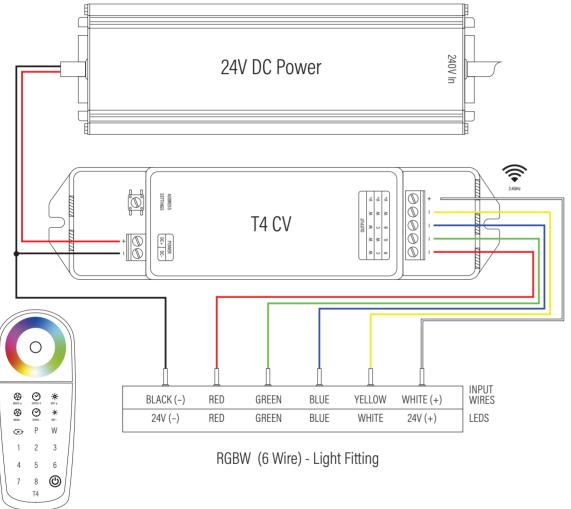


Anualux Codes

AQD24-040
AQD24-100
AQD24-240
AQD-400-T3CV
AQD-400-T1

# **Wiring Diagram**

Aqualux Codes AQD24-040 AQD24-100 AQD24-240 AQD-400-T4CV AQD-400-T4



Wireless 2 channel CT setup with zoning. Max 432W 3 channel @ 24VDC. Up to 8 zones can be controlled from T2M remote. RF Range 30m (Line of sight). Unlimited numbers of T3CV's can be added to each zone. Max 5m strip run for single end feed.

 $\bigcirc$ 

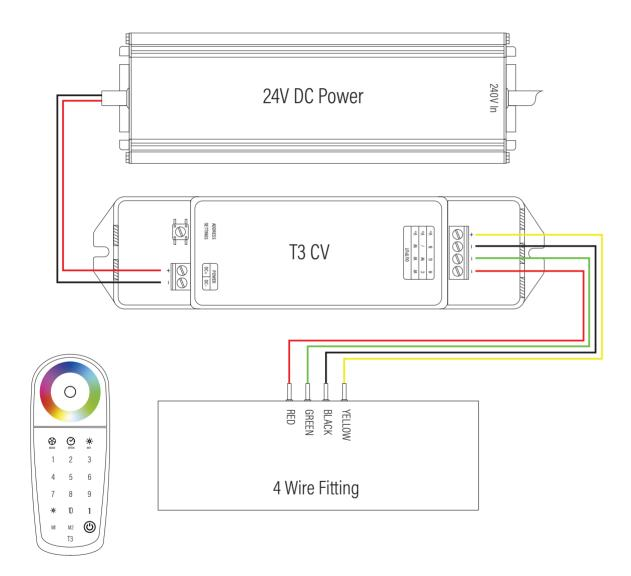
4 5 6

Wireless 4 channel with zoning. Max 480W 4 channel @ 24VDC. Up to 8 Zones can be controlled from T4 Remote. RF Range 30m (Line of sight). Unlimited numbers of T4CV's can be added on each zone. For installations with a load greater than the controller/receiver capacity, the yellow V + wire can be wired directly to the positive + wire from thepower supply which can allow up to 600W using a HLG-600H-24 power supply.





Aqualux Codes	
AQD24-040	
AQD24-100	
AQD24-240	
AQD-400-T3CV	
AQD-400-T3	



Wireless 3 channel with zoning. Max 432W 3 channel @ 24VDC. Up to 10 zones can be controlled from T3M remot. RF Range 30m (Line of sight). Unlimited numbers of T3CV's can be added to each zone. Max 5m strip run for single end feed.

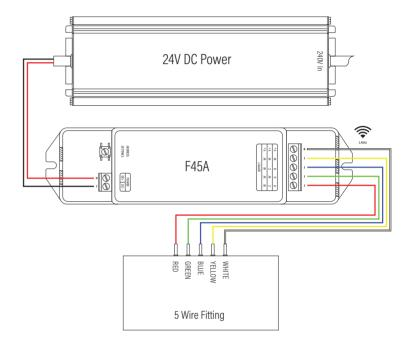
# aqualux

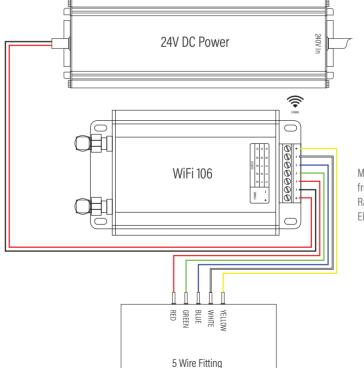
# **Wiring Diagram**



Aqualux Codes	
AQD24-040	
AQD24-100	
AQD24-240	
AQD-400-F45A	
AQD-400-WiFi106	

Setup allows for control from mobile or tablet from free Android or iOS app. Wall controllers and hand held remotes are also available to add to the system. Max 480W 4 channel @ 24VDC. Unlimited F45A's can be added to a zone.





Max 384W 4 channel @ 24VDC. Up to 12 Zones can be controlled from each Wifi-106.16 Wifi-106's can be run on a Wifi network. RF Range 30m (Line of sight) can be extended with the addition of EBOXAP's (up to 8 AP's).

QL-912	Red	Green	Blue	Yellow	White
QL-913	Red	Green	Blue	Yellow	White
QS-173	Red	Green	Blue	White	Black
AQS-420	Red	Green	Blue	White	Black
AQS-421	Red	Green	Blue	White	Black
AQS-500	Red	Green	Blue	White	Yellow
AQS-510	Red	Green	Blue	White	Yellow
Fitting LED	s and Vol	tage Input			
	Red	Green	Blue	White	V+

Visit www.aqualux.com.au for full product details and available options / 1300 662 644 / sales@aqualux.com.au

# RGBW - 24V DC - 5 Wire - LT904 DMX Dimming

# **Wiring Diagram**

**DMX Controller** 

24V DC Power



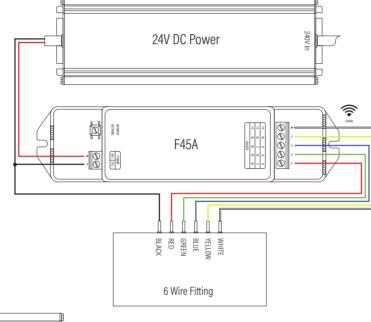
ON DIP

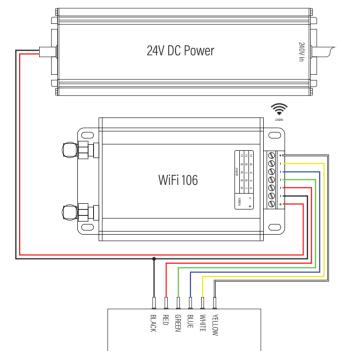
888

**Aqualux Codes** A0D24-040 AQD24-100 AQD24-240 AQD-400-LT904 AQD-400-WiFi106

LT-904

Setup allows for control from mobile or tablet from free Android or iOS app. Wireless wall controllers and hand held remotes are also available to add to the system. Max 480W 4 channel @ 24VDC. Unlimited F45A's can be added to a zone.





6 Wire Fitting

Max 384W 4 channel @ 24VDC. Up to 12 Zones can be controlled from each Wifi-106. 16 Wifi-106's can be run on a Wifi network. RF Range 30m (Line of sight) can be extended with the addition of EBOX-AP's (up to 8 AP's). For installations with a load greater than the controller/receiver capacity, the yellow V+ wire can be wired directly to the positive + wire from the power supply which can allow up to 600W using a HLG-600H-24 power supply.

Visit www.aqualux.com.au for full product details and available options / 1300 662 644 / sales@aqualux.com.au

Setup allows for app control (needs to be on a wifi network), calender scene triggers, operation from control systems and scene triggering from external sources. 16 and 32 channel receivers available. Receivers can be daisy chained. Up to 128 individual floods per DMX universe with the appropriate amount of receivers. Up to 2 DMX Universes. Wall Controllers available.

QL-912	Red	Green	Blue	Yellow	White
AQL-913	Red	Green	Blue	Yellow	White
AQS-173	Red	Green	Blue	White	Black
AQS-420	Red	Green	Blue	White	Black
AQS-421	Red	Green	Blue	White	Black
AQS-500	Red	Green	Blue	White	Yellow
AQS-510	Red	Green	Blue	White	Yellow
Fitting LED	s and Vol	tage Input			
	Red	Green	Blue	White	V+

 WHITE (+)
 RED
 GREEN
 BLUE
 YELLOW
 INPUT WIRES

 24V (+)
 RED
 GREEN
 BLUE
 WHITE
 LEDS

RGBW (5 Wire) - Light Fitting

aqualux

Aqualux Codes

AQD24-040

AQD24-100 AQD24-240

AQD-400-F45A

AQD-400-WiFi106

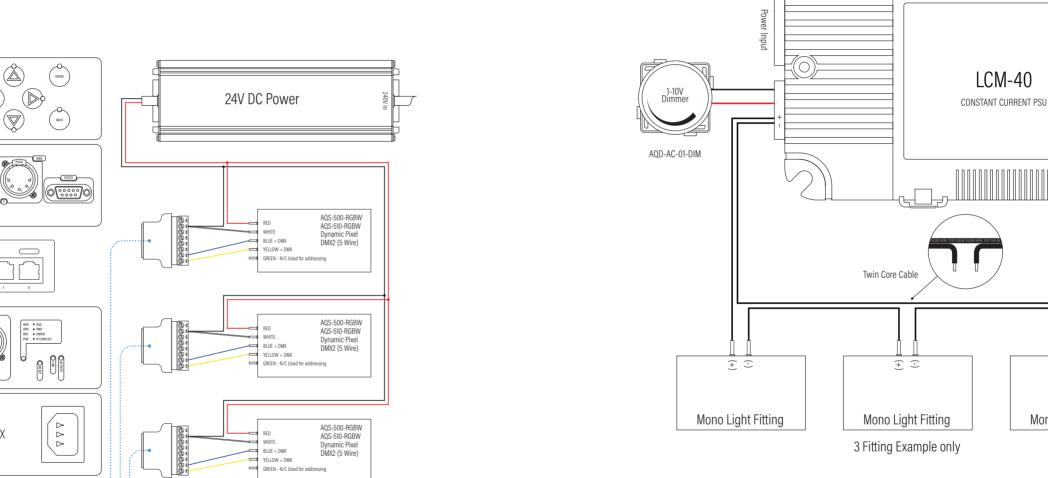
**ENTTEC** 

S-PLAY SP1-1

**ENTTEC STORM 8** 

NO NO CM

AQD24-240 AQD-400-DIM-003



RGBW 24V DC 5 Wire DMX Dim

**Aqualux Codes** 

AQD-400-ENT-Splay1 AQD-400-ENT-Storm8 AOD-400-RJ45-Term

AQD24-040

AQD24-100

AQD24-240

- Lights are connected in series, with the current flowing from one fitting to the next, from Positive (+) to Negative (-).
- Standard garden lighting cable can be used as long as each conductor (+/-) is identified and selected correctly at each fitting.
- Many cables have printed marks or molded features such as ribs to aid in conductor identification.
- Total circuit voltage must be correctly calculated. This is done by determining the forward voltage (Vf) of each fitting and multiplying by the number of fittings in the circuit. Circuit voltage must not exceed the max voltage of the constant current driver.
- Voltage drop is not an issue in constant current circuits as it is the current that is constant, not the voltage. The driver will increase the voltage of the circuit to compensate for losses up until the max voltage it is capable of.
- Ensure that the circuit voltage does not exceed SELV maximums for DC circuits, 120V as per AS/NZS 3000:2018.

Setup allows for app control, calender scene triggers, operation from control systems and scene triggering from external sources. 18 Universes of DMX per S-Play Unit (Multiple units can be used for larger installations). 8 and 24 port Storm units available. Max 8m strip run for single end feed and 16m double end feed. Strip is directional (check cable entries and entry and exit tail lengths). Strip is addressable using DMX Writer.

512 DMX

AQD-400-RJ45-TERM

3 Fitting Example only

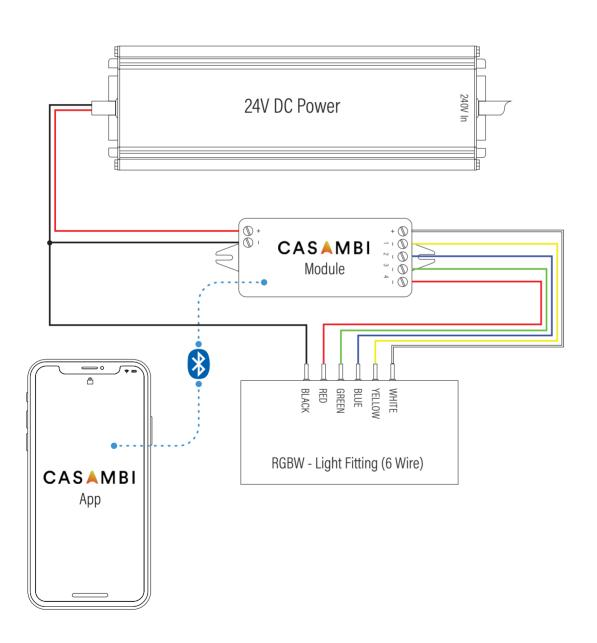
**Network Switch** 

÷ :

Mono Light Fitting

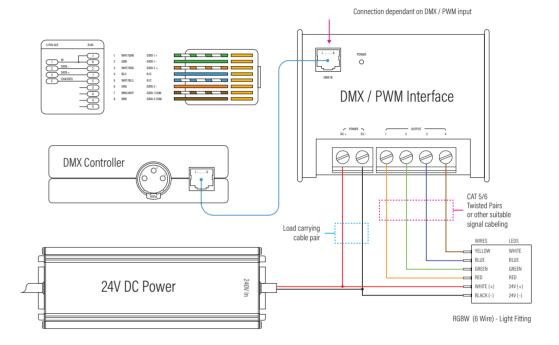
	•
I	
Aqualux (	Codes
Aqualux ( AQD24-04	
	0

AQD-400-CB-CBU-PWM4

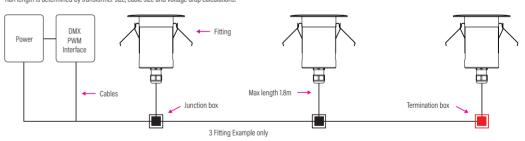


aqualux

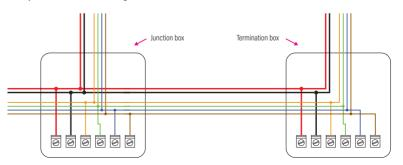
# **Wiring Diagram**



Multiple run diagram with junction boxes and terminator. Observe Local wiring rules. Run length is determined by transformer size, cable size and voltage drop calculations.



Conduit juction box and Termination box diagrams.



Trunk cabeling supplied by others. All joins and junction boxes IP67 minimum.

Visit www.aqualux.com.au for full product details and available options / 1300 662 644 / sales@aqualux.com.au

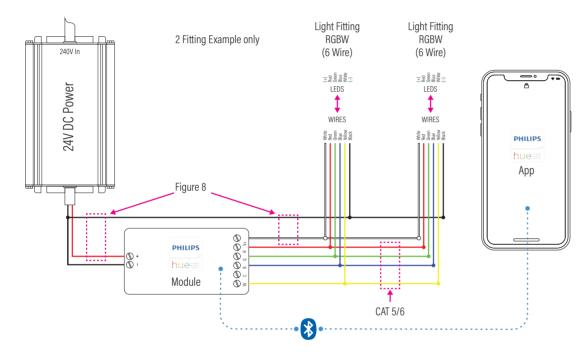
# Mono 24V AC 2 Wire Phase Cut Dimming

# **Wiring Diagram**



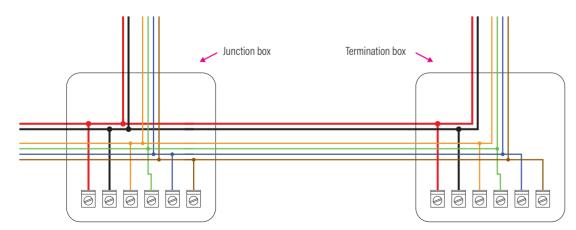
### **Aqualux Codes**

AQD24-040 AQD24-100 AQD24-240 AQD-400-HUE-01



Multiple run diagram with junction boxes and terminator. Observe Local wiring rules. Run length is determined by transformer size, cable size and voltage drop calculations.

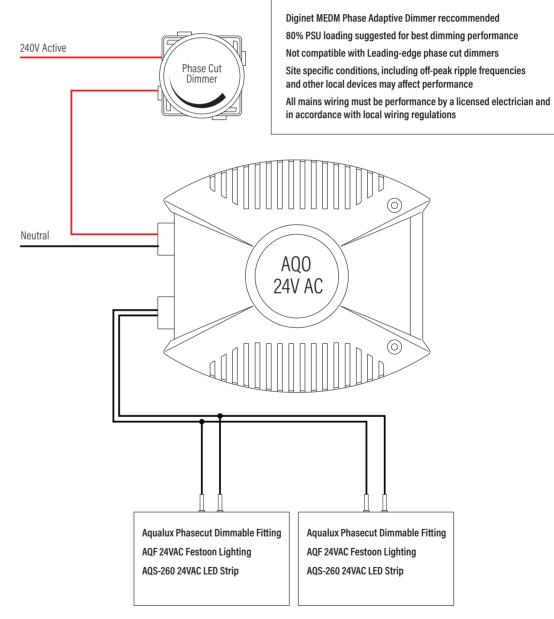
Conduit juction box and Termination box diagrams.



# **Wiring Diagram**

Aqualux Codes
AQ012-020
AQ012-050
AQ012-100
AQ012-150
AQ012-200
AQ024-050
AQ024-100
AQ024-200
AQ024-300

### Phase-cut Installation Notes



2 Fitting Example only

Aqualux fittings must be ordered as Phasecut dimmable. Driver code "D"

252



Aqualux Codes	
10001010	f

Aquaiux Codes
AQD24-040
AQD24-100
AQD24-240
AOD-400-DIM-003

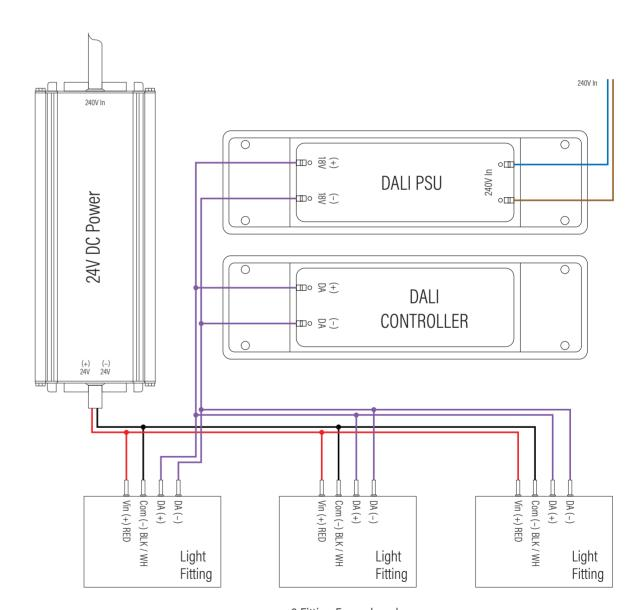
# Mono - 24V DC - 4 Wire - Dali Integrated Dimming

# **Wiring Diagram**

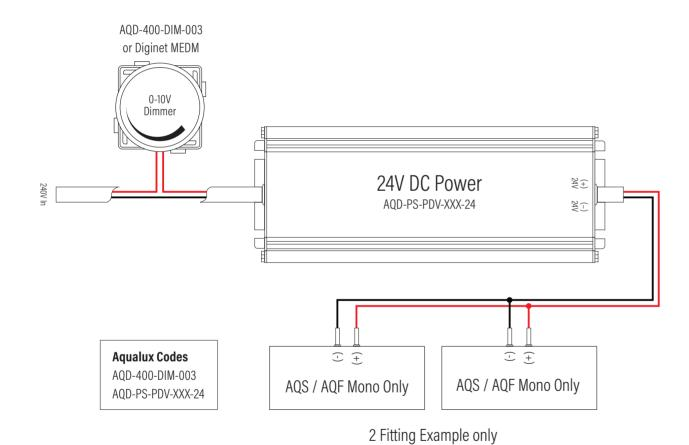


Aquaiux Codes	
AQD24-040	
AQD24-100	
AQD24-240	

AQD-400-T3CV



3 Fitting Example only



# RGBW - 12V DC - 5 Wire Dynamic Pixel DMX Dimming



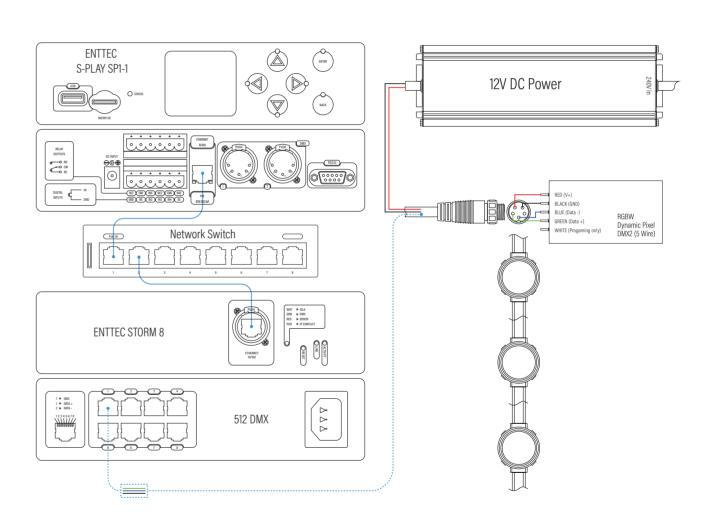
**Aqualux Codes** 

AQD24-040 AQD24-100 AQD24-240

AQD-400-ENT-SPLAY1 AQD-400-ENT-STORM8

# **Wiring Diagram**

24V DC Power **PWM Module** RED BLACK PWM Power Dimmable Light including Strip or String Lighting



Setup allows for app control, calender scene triggers, operation from control systems and scene triggering from external sources. 18 Universes of DMX per S-Play Unit (Multiple units can be used for larger installations). 8 and 24 port Storm units available. Max 8m strip run for single end feed and 16m double end feed. Strip is directional (check cable entries and entry and exit tail lengths). Strip is addressable using DMX Writer.

agualux

Mono 24V DC 2 Wire PWM Dimming

Aqualux Codes

AQD24-100

AQD24-240

AQD-400-T3CV

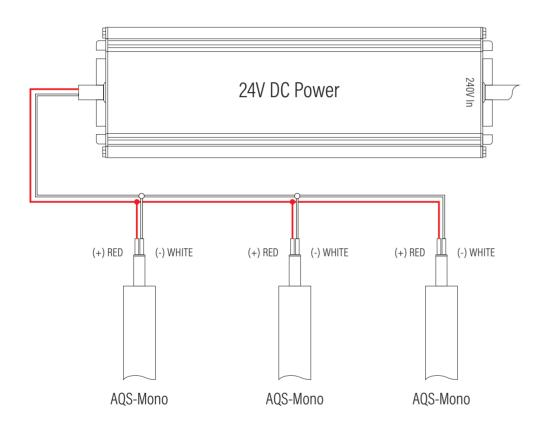


D24-040
D24-100
D24-240

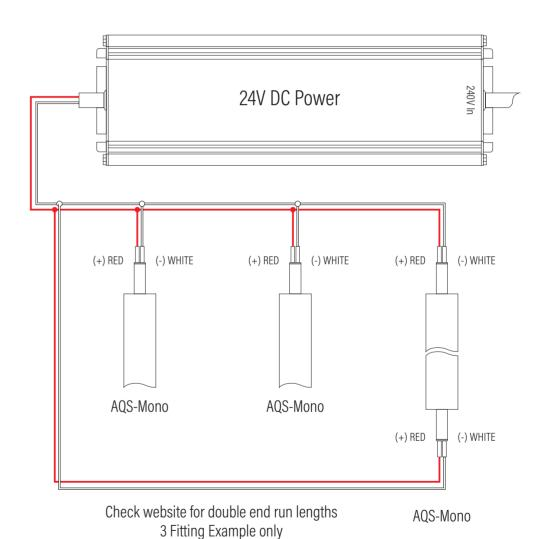
Mono - 24V DC - Double Ended - No Dimming



AQD24-040
AQD24-100
AODO4 040



Check website for single end run lengths 3 Fitting Example only

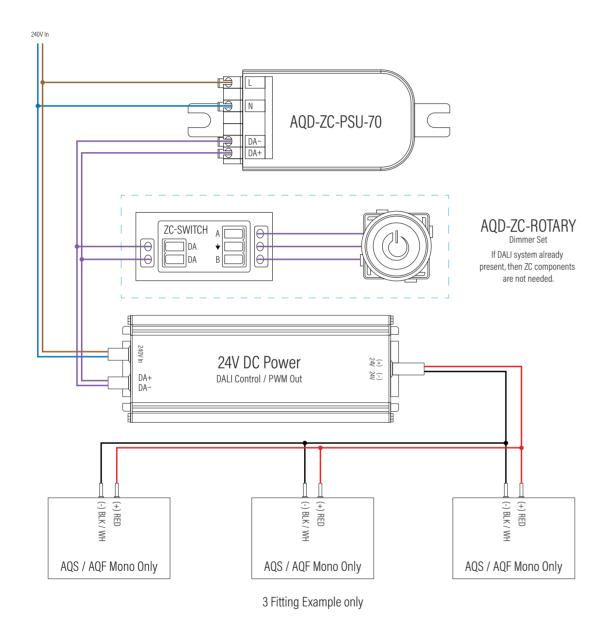


aqualux



### Aqualux Codes

AQD-ZC-PSU-70 AQD-ZC-Rotary AQD-PS-LDVP-XXX-24 AQD-PS-DDV-XXX-24



Dali dimming for mono fittings with 3 wire cable.





Telectran International Pty Ltd. PO Box 3068, Allambie Heights NSW 2100. Unit 4/12a Rodborough Road, Frenchs Forest NSW 2086 Australia. ABN 42 062 816 426. Telephone +612 9454 7900 JANUARY 2023